Internet Engineering Task Force INTERNET-DRAFT ietf-sip-rfc2543bis-02.ps SIP WG Handley/Schulzrinne/Schooler/Rosenberg ACIRI/Columbia U./Caltech/dynamicsoft November 24, 2000 Expires: April 2001

SIP: Session Initiation Protocol

Status of this Memo

This document is an Internet-Draft and is in full conformance with all provisions of Section 10 of RFC2026. Internet-Drafts are working documents of the Internet Engineering Task Force (IETF), its areas, and its

working groups. Note that other groups may also distribute working documents as Internet-Drafts.

Internet-Drafts are draft documents valid for a maximum of six months and may be updated, replaced, or obsoleted by other documents at any time. It is inappropriate to use Internet-Drafts as reference material or to cite them other than as "work in progress."

The list of current Internet-Drafts can be accessed at http://www.ietf.org/ietf/1id-abstracts.txt To view the list Internet-Draft Shadow Directories, see http://www.ietf.org/shadow.html.

Copyright Notice

Copyright (c) The Internet Society (2000). All Rights Reserved.

Abstract

The Session Initiation Protocol (SIP) is an application-layer control (signaling) protocol for creating, modifying and terminating sessions with one or more participants. These sessions include Internet multimedia conferences, Internet telephone calls and multimedia distribution. Members in a session can communicate via multicast or via a mesh of unicast relations, or a combination of these.

SIP invitations used to create sessions carry session descriptions which allow participants to agree on a set of compatible media types. SIP supports user mobility by proxying and redirecting requests to the user's current location. Users can register their current location. SIP is not tied to any particular conference control protocol. SIP is designed to be independent of the lower-layer transport protocol and can be extended with additional capabilities.

Contents

_	Intro	oduction	7
	1.1	Overview of SIP Functionality	7
		Terminology	
		Overview of SIP Operation	
	1.4	Definitions	9
		1.4.1 SIP Addressing	1
		1.4.2 Locating a SIP Server	2
		1.4.3 SIP Transaction	4
		1.4.4 Initiating a Session	4
		1.4.5 Locating a User	5
		1.4.6 Changing an Existing Session	6
		1.4.7 Registration Services	.7
	1.5	Protocol Properties	7
		151 Minimal State	7

INTERNET-DRAFT			ietf-sip-rfc2543bis-02.ps	November 24, 2000		
			ocol Neutral			
2	SIP	Uniform Resource Locato	rs	17		
	2.1		······································			
	2.2	Non-SIP URLs				
3	SIP	Message Overview		22		
4	Requ	nest		25		
-	4.1					
	4.2	•				
		4.2.5 CANCEL				
	4.3					
		4.3.1 SIP Version				
	4.4	Option Tags				
		4.4.1 Registering New C	Option Tags with IANA			
5	Resp	Donse		33		
-	5.1					
			Reason Phrases			
6	Нора	der Field Definitions		34		
U	6.1			-		
	6.2					
	6.3	•				
	6.4	•				
	6.5	1				
	6.6					
	6.7	1				
	6.8					
	6.9					
	0.12.0					
		•				
	0.10	e entent Language				

	6.19	Content-Length	46
		•	47
		· · · · · · · · · · · · · · · · · · ·	47
		•	48
	6.23	Encryption	48
	6.24	Error-Info	49
	6.25		50
	6.26	•	50
	6.27	In-Reply-To	51
			51
			52
			52
		5	52
		•	53
		,	53
			53
			53
			53
		-	54
			54
			55
			55
	6.36	•	55
		•	56
			56
		-	57
			57
	6.41	Subject	57
			57
	6.43	Timestamp	57
		-	58
	6.45	Unsupported	59
	6.46	User-Agent	59
	6.47	Via	59
		6.47.1 Requests	59
		6.47.2 Receiver-tagged Via Header Fields	59
		6.47.3 Responses	60
		6.47.4 User Agent and Redirect Servers	60
		6.47.5 Forwarding Responses	60
			61
	6.48	Warning	62
		•	63
_	a		
7			64
	7.1	Informational 1xx	64

	7.1.1	100 Trying
	7.1.2	180 Ringing
	7.1.3	181 Call Is Being Forwarded
	7.1.4	182 Queued
	7.1.5	183 Session Progress
7.2	Succes	sful 2xx
	7.2.1	200 OK
7.3	Redire	ction 3xx
	7.3.1	300 Multiple Choices
	7.3.2	301 Moved Permanently
	7.3.3	302 Moved Temporarily
	7.3.4	305 Use Proxy
	7.3.5	380 Alternative Service 66
7.4		st Failure 4xx
7.4	-	
	7.4.1	400 Bad Request
	7.4.2	401 Unauthorized
	7.4.3	402 Payment Required
	7.4.4	403 Forbidden
	7.4.5	404 Not Found
	7.4.6	405 Method Not Allowed
	7.4.7	406 Not Acceptable
	7.4.8	407 Proxy Authentication Required
	7.4.9	408 Request Timeout
	7.4.10	409 Conflict
	7.4.11	410 Gone
	7.4.12	411 Length Required
	7.4.13	413 Request Entity Too Large
	7.4.14	414 Request-URI Too Long
		415 Unsupported Media Type
		420 Bad Extension
	7.4.17	480 Temporarily Unavailable
	7.4.18	
		481 Can Leg/ maisaction Does Not Exist
		L.
		483 Too Many Hops
	7.4.21	484 Address Incomplete
	7.4.22	485 Ambiguous
	7.4.23	
	7.4.24	1
	7.4.25	488 Not Acceptable Here
7.5		Failure 5xx 70
	7.5.1	500 Server Internal Error
	7.5.2	501 Not Implemented
	7.5.3	502 Bad Gateway
	7.5.4	503 Service Unavailable
	7.5.5	504 Server Time-out

	7.5.6 505 Version Not Supported	71 71 71
	7.6.3 604 Does Not Exist Anywhere 7.6.4 606 Not Acceptable	
8	SIP Message Body	72
	8.1 Body Inclusion	
	8.2 Message Body Type	
	8.3 Message Body Length	73
9	Compact Form	73
10	Behavior of SIP Clients and Servers	74
	10.0.1 Multicast Unreliable Transport Protocols	
	10.1 Reliable Transport Protocols	
	10.2 Reliability for Requests Other Than INVITE	
	10.2.1 Unreliable Transport Protocols	75
	10.2.2 Reliable Transport Protocol	
	10.3 Reliability for INVITE Requests	
	10.3.1 Unreliable Transport Protocols	
	10.3.2 Reliable Transport Protocol	77
	10.4 ICMP Handling	78
11	Behavior of SIP User Agents	78
	11.1 Caller Issues Initial INVITE Request	
	11.2 Callee Issues Response	
	11.3 Caller Receives Response to Initial Request	
	11.4 Caller or Callee Generate Subsequent Requests	
	11.5 Receiving Subsequent Requests	80
12	Behavior of SIP Proxy and Redirect Servers	80
	12.1 Redirect Server	81
	12.2 User Agent Server	
	12.3 Proxy Server	81
	12.3.1 Proxying Requests	
	12.3.2 Proxying Responses	82
	12.3.3 Stateless Proxy: Proxying Responses	82
	12.3.4 Stateful Proxy: Receiving Requests	82
	12.3.5 Stateful Proxy: Receiving ACKs	82
	12.3.6 Stateful Proxy: Receiving Responses	82
	12.3.7 Stateless, Non-Forking Proxy	83
	12.4 Forking Proxy	83
13	Security Considerations	87

	13.1	13.1.2 Privacy of SIP Responses	87 87 89 89
			59 39
	132		39
	13.2)2
	13.3)2
		5	92
14	SIP	Authentication using HTTP Basic and Digest Schemes 9	2
11		8 8)3
			93
)3
			94
15			94
15			94
	15.1		95
		I I I I I I I I I I I I I I I I I I I)6
	15.2	*	97
)7
16	Exa	nples 9	98
10		Registration	-
		Invitation to a Multicast Conference	
	10.2	16.2.1 Request	
		16.2.2 Response	
	16.3	Two-party Call	
		Terminating a Call	
		Forking Proxy	
	16.6	Redirects)7
	16.7	Negotiation)9
		OPTIONS Request	
Α	16.8	OPTIONS Request)9
A	16.8	OPTIONS Request)9 10
A	16.8 Min i	OPTIONS Request)9 10 .0
A	16.8 Mini A.1	OPTIONS Request 10 imal Implementation 11 Transport Protocol Support 11)9 10 .0
A	16.8 Mini A.1 A.2 A.3	OPTIONS Request 10 imal Implementation 11 Transport Protocol Support 11 Client 11)9 1 0 10
A B	16.8 Mini A.1 A.2 A.3 A.4	OPTIONS Request 10 imal Implementation 11 Transport Protocol Support 11 Client 11 Server 11)9 0 0 1
	16.8 Mini A.1 A.2 A.3 A.4	OPTIONS Request 10 imal Implementation 11 Transport Protocol Support 11 Client 11 Server 11 Header Processing 11)9 0 0 1 1
	16.8 Mini A.1 A.2 A.3 A.4 Usag	OPTIONS Request 10 imal Implementation 11 Transport Protocol Support 11 Client 11 Server 11 Header Processing 11 ge of the Session Description Protocol (SDP) 11)9 0 0 1 1 1 2
	16.8 Mini A.1 A.2 A.3 A.4 Usag B.1	OPTIONS Request 10 imal Implementation 11 Transport Protocol Support 11 Client 11 Server 11 Header Processing 11 the Session Description Protocol (SDP) 11 Configuring Media Streams 11)9 0 0 1 1 1 2 3

	 B.5 Adding and Deleting Media Streams	115 115		
С	Summary of Augmented BNF C.1 Basic Rules	115 117		
D	IANA Considerations	119		
E	Changes from RFC 2543	119		
F	Changes Made in Version 00	120		
G	Changes Made in Version 01 124			
H	Changes Made in Version 02	125		
I	Changes To Be Made	126		
J	Acknowledgments	128		
K	Authors' Addresses	128		

1 Introduction

1.1 Overview of SIP Functionality

The Session Initiation Protocol (SIP) is an application-layer control protocol that can establish, modify and terminate multimedia sessions (conferences) or Internet telephony calls. SIP can invite participants to unicast and multicast sessions; the initiator does not necessarily have to be a member of the session to which it is inviting. Media and participants can be added to an existing session.

SIP transparently supports name mapping and redirection services, allowing the implementation of ISDN and Intelligent Network telephony subscriber services. These facilities also enable *personal mobility*. In the parlance of telecommunications intelligent network services, this is defined as: "Personal mobility is the ability of end users to originate and receive calls and access subscribed telecommunication services on any terminal in any location, and the ability of the network to identify end users as they move. Personal mobility is based on the use of a unique personal identity (i.e., personal number)." [1, p. 44]. Personal mobility complements terminal mobility, i.e., the ability to maintain communications when moving a single end system from one subnet to another.

SIP supports five facets of establishing and terminating multimedia communications:

User location: determination of the end system to be used for communication;

User capabilities: determination of the media and media parameters to be used;

User availability: determination of the willingness of the called party to engage in communications;

Call setup: "ringing", establishment of call parameters at both called and calling party;

Call handling: including transfer and termination of calls.

SIP is designed as part of the overall IETF multimedia data and control architecture currently incorporating protocols such as RSVP (RFC 2205 [2]) for reserving network resources, the real-time transport protocol (RTP) (RFC 1889 [3]) for transporting real-time data and providing QOS feedback, the real-time streaming protocol (RTSP) (RFC 2326 [4]) for controlling delivery of streaming media, the session announcement protocol (SAP) [5] for advertising multimedia sessions via multicast and the session description protocol (SDP) (RFC 2327 [6]) for describing multimedia sessions. However, the functionality and operation of SIP does not depend on any of these protocols.

SIP does not offer conference control services such as floor control or voting and does not prescribe how a conference is to be managed, but SIP can be used to introduce conference control protocols. SIP does not allocate multicast addresses and does not reserve network resources.

1.2 Terminology

In this document, the key words "MUST", "MUST NOT", "REQUIRED", "SHALL", "SHALL NOT", "SHOULD", "SHOULD NOT", "RECOMMENDED", "MAY", and "OPTIONAL" are to be interpreted as described in RFC 2119 [7] and indicate requirement levels for compliant SIP implementations.

1.3 Overview of SIP Operation

This section explains the basic protocol functionality and operation. Terms are defined more precisely in Section 1.4. In SIP, protocol participants are identified by SIP URLs, described in Section 1.4.1. SIP is a request-response protocol, with requests sent by clients and received by servers. A single implementation typically combines both client and server functionality. SIP requests can be sent using any reliable or unreliable protocol, including UDP, SCTP and TCP. Protocol operation is largely independent of the lower-layer transport protocol.

This specification defines six SIP request methods: INVITE (Section 4.2.1) initiates sessions, ACK (Section 4.2.2) confirms session establishment, OPTIONS (Section 4.2.3) requests information about capabilities, BYE (Section 4.2.4) terminates a sessions, CANCEL (Section 4.2.5) cancels a pending session and REGISTER (Section 4.2.6) allows a client to bind a permanent SIP URL to a temporary SIP URL reflecting the current network location.

SIP requests and responses consists of a request (or status) line, a number of header lines and a message body (Section 3).

SIP requests can be sent directly from a user agent client to a user agent server, or they can traverse one or more proxy servers along the way. Often, proxy servers are associated with DNS domains, similar to SMTP MTAs.

User agents send requests either directly to the address indicated in the SIP URI or to a designated proxy ("outbound proxy"), independent of the destination address. The current destination address is carried in the Request-URI. Each proxy can forward the request based on local policy and information contained in the SIP request. The proxy MAY rewrite the request URI. A proxy MAY also forward the request to another designated proxy regardless of the request URI. For example, a departmental proxy could forward all authorized requests to a corporate-wide proxy which then forwards it to the proxy operated by the Internet service provider, which finally routes the request based on the request URI.

For example, if the user agent wants to contact the user sip:alice@example.com, it sends the request to the server handling the example.com domain (Section 1.4.2). If that host acts as a proxy server, it looks up whether it has a mapping from alice@example.com to another address. If so, it substitutes that address, say alice@sales.example.com, into the Request-URI and then sends the request to the server for the sales.example.com domain. Any server can also return a response indicating a different destination to be tried by the upstream client or indicating that the request cannot be forwarded.

Typically, only the first request within a call traverses all proxies, while subsequent requests are exchanged directly between user agents. However, a proxy can indicate that it wants to remain in the request path via a Record-Route (Section 6.35) header field.

1.4 Definitions

This specification uses a number of terms to refer to the roles played by participants in SIP communications. The definitions of client, server and proxy are similar to those used by the Hypertext Transport Protocol (HTTP) (RFC 2616 [8]). The terms and generic syntax of URI and URL are defined in RFC 2396 [9]. The following terms have special significance for SIP.

- **Call:** A call consists of all participants in a conference invited by a common source. A SIP call is identified by a globally unique call-id (Section 6.13). Thus, if a user is, for example, invited to the same multicast session by several people, each of these invitations will be a unique call. A point-to-point Internet telephony conversation maps into a single SIP call. In a multiparty conference unit (MCU) based call-in conference, each participant uses a separate call to invite himself to the MCU.
- **Call leg:** A call leg is identified by the combination of the Call-ID header field and the addr-spec and tag of the To and From header fields. SIP URIs are compared according to Section 2.1, non-SIP URIs according to Section 2.2. Within the same Call-ID, requests with From *A* and To value *B* belong to the same call leg as the requests in the opposite direction, i.e., From *B* and To *A*.
- **Client:** An application program that sends SIP requests. Clients may or may not interact directly with a human user. *User agents* and *proxies* contain clients (and servers).
- **Conference:** A multimedia session (see below), identified by a common session description. A conference can have zero or more members and includes the cases of a multicast conference, a full-mesh conference and a two-party "telephone call", as well as combinations of these. Any number of calls can be used to create a conference.
- **Downstream:** Requests sent in the direction from the caller to the callee (i.e., user agent client to user agent server).
- **Final response:** A response that terminates a SIP transaction, as opposed to a *provisional response* that does not. All 2xx, 3xx, 4xx, 5xx and 6xx responses are final.
- **Initiator, calling party, caller:** The party initiating a session invitation. Note that the calling party does not have to be the same as the one creating the conference.
- **Invitation:** A request sent to a user (or service) requesting participation in a session. A successful SIP invitation consists of two transactions: an INVITE request followed by an ACK request.

- **Invitee, invited user, called party, callee:** The person or service that the calling party is trying to invite to a conference.
- **Isomorphic request or response:** Two requests or responses are defined to be *isomorphic* for the purposes of this document if they have the same values for the Call-ID, To, From and CSeq header fields. In addition, isomorphic requests have to have the same Request-URI and the same branch parameter in their top-most Via header.
- Location server: See *location service*.
- **Location service:** A location service is used by a SIP redirect or proxy server to obtain information about a callee's possible location(s). Examples of sources of location information include SIP registrars, databases or mobility registration protocols. Location services are offered by location servers. Location servers MAY be part of a SIP server, but the manner in which a SIP server requests location services is beyond the scope of this document.
- **Outbound proxy:** A *proxy* that is located near the originator of requests. It receives all outgoing requests **from** a particular UAC, including those requests whose **Request-URLs** identify a host other than the outbound proxy. The outbound proxy sends these requests, after any local processing, to the address indicated in the request-URI. (All other proxy servers are simply referred as proxies, not *inbound* proxies.)
- **Parallel search:** In a parallel search, a proxy issues several requests to possible user locations upon receiving an incoming request. Rather than issuing one request and then waiting for the final response before issuing the next request as in a *sequential search*, a parallel search issues requests without waiting for the result of previous requests.
- **Provisional response:** A response used by the server to indicate progress, but that does not terminate a SIP transaction. 1xx responses are provisional, other responses are considered *final*.
- **Proxy, proxy server:** An intermediary program that acts as both a server and a client for the purpose of making requests on behalf of other clients. Requests are serviced internally or by passing them on, possibly after translation, to other servers. A proxy interprets, and, if necessary, rewrites a request message before forwarding it.

Proxy servers are, for example, used to route requests, enforce policies, control firewalls.

- **Redirect server:** A redirect server is a server that accepts a SIP request, maps the address into zero or more new addresses and returns these addresses to the client. Unlike a *proxy server*, it does not initiate its own SIP request. Unlike a *user agent server*, it does not accept calls.
- **Registrar:** A registrar is a server that accepts REGISTER requests. A registrar is typically co-located with a proxy or redirect server and MAY make its information available through the location server.
- **Ringback:** Ringback is the signaling tone produced by the calling client's application indicating that a called party is being alerted (ringing).
- Server: A server is an application program that accepts requests in order to service requests and sends back responses to those requests. Servers are either proxy, redirect or user agent servers or registrars.

- Session: From the SDP specification: "A multimedia session is a set of multimedia senders and receivers and the data streams flowing from senders to receivers. A multimedia conference is an example of a multimedia session." (RFC 2327 [6]) (A session as defined for SDP can comprise one or more RTP sessions.) As defined, a callee can be invited several times, by different calls, to the same session. If SDP is used, a session is defined by the concatenation of the *user name*, *session id*, *network type*, *address type* and *address* elements in the origin field.
- (SIP) transaction: A SIP transaction occurs between a client and a server and comprises all messages from the first request sent from the client to the server up to a final (non-1xx) response sent from the server to the client. A transaction is identified by the CSeq sequence number (Section 6.21) within a single *call leg.* The ACK request has the same CSeq number as the corresponding INVITE request, but comprises a transaction of its own.
- **Stateless Proxy:** A logical entity that does not maintain state for a SIP transaction. A stateless proxy forwards every request it receives downstream and every response it receives upstream.
- **Stateful Proxy:** A logical entity that maintains state information at least for the duration of a SIP transaction. The behavior of a stateful proxy is further defined in Section 12.3.
- Upstream: Responses sent in the direction from the user agent server to the user agent client.
- URL-encoded: A character string encoded according to RFC 1738, Section 2.2 [10].
- User agent client (UAC): A user agent client is a client application that initiates a SIP request.
- **User agent server (UAS):** A user agent server is a server application that contacts the user when a SIP request is received and that returns a response on behalf of the user. The response accepts, rejects or redirects the request.

User agent (UA): An application which can act both as a user agent client and user agent server.

An application program MAY be capable of acting both as a client and a server. For example, a typical multimedia conference control application would act as a user agent client to initiate calls or to invite others to conferences and as a user agent server to accept invitations. The role of UAC and UAS as well as proxy and redirect servers are defined on a request-by-request basis. For example, the user agent initiating a call acts as a UAC when sending the initial INVITE request and as a UAS when receiving a BYE request from the callee. Similarly, the same software can act as a proxy server for one request and as a redirect server for the next request.

Proxy, redirect, location and registrar servers defined above are *logical* entities; implementations MAY combine them into a single application program. The properties of the different SIP server types are summarized in Table 1.

1.4.1 SIP Addressing

The "objects" addressed by SIP are users at hosts, identified by a SIP URL. The SIP URL takes a form similar to a mailto or telnet URL, i.e., *user@host*. The *user* part is a user name or a telephone number. The *host* part is either a domain name or a numeric network address. See section 2 for a detailed discussion of SIP URL's.

property	redirect	proxy	user agent	registrar
	server	server	server	
also acts as a SIP client	no	yes	no	no
returns 1xx status	yes	yes	yes	yes
returns 2xx status	no	yes	yes	yes
returns 3xx status	yes	yes	yes	yes
returns 4xx status	yes	yes	yes	yes
returns 5xx status	yes	yes	yes	yes
returns 6xx status	no	yes	yes	yes
inserts Via header	no	yes	no	no
accepts ACK	yes	yes	yes	no

Table 1: Properties of the different SIP server types

A user's SIP address can be obtained out-of-band, can be learned via existing media agents, can be included in some mailers' message headers, or can be recorded during previous invitation interactions. In many cases, a user's SIP URL can be guessed from their email address.

A SIP URL address can designate an individual (possibly located at one of several end systems), the first available person from a group of individuals or a whole group. The form of the address, for example, sip:sales@example.com, is not sufficient, in general, to determine the intent of the caller.

If a user or service chooses to be reachable at an address that is guessable from the person's name and organizational affiliation, the traditional method of ensuring privacy by having an unlisted "phone" number is compromised. However, unlike traditional telephony, SIP offers authentication and access control mechanisms and can avail itself of lower-layer security mechanisms, so that client software can reject unauthorized or undesired call attempts.

1.4.2 Locating a SIP Server

When a client wishes to send a request, the client either sends it to a locally configured SIP proxy server, the so-called *outbound proxy*, independent of the Request-URI, or sends it to the IP address and port corresponding to the Request-URI. The outbound proxy can be configured by any mechanism, including DHCP [11].

If the Request-URI is used, the client needs to determine the protocol, port and IP address of a server to which to send the request. A client SHOULD follow the steps below to obtain this information.

At each step, unless stated otherwise, the client SHOULD try to contact a server at the port number listed in the Request-URI. If no port number is present in the Request-URI, the client uses port 5060. If the Request-URI specifies a protocol, the client contacts the server using that protocol. If no protocol is specified, the client tries UDP (if UDP is supported). If the attempt fails, or if the client doesn't support UDP but supports other protocols, it tries those protocols in some unspecified order.

A client SHOULD be able to interpret explicit network notifications (such as ICMP messages) which indicate that a server is not reachable, rather than relying solely on timeouts. (For socket-based programs: For TCP, connect() returns ECONNREFUSED if the client could not connect to a server at that address. For UDP, the socket needs to be bound to the destination address using connect() rather than sendto() or similar so that a second write() or send() fails with ECONNREFUSED if there is no server listening)

If the client finds the server is not reachable at a particular address, it SHOULD behave as if it had received a 400-class error response to that request.

The client tries to find one or more addresses for the SIP server by querying DNS. If a step elicits no addresses, the client continues to the next step. However if a step elicits one or more addresses, but no SIP server at any of those addresses responds, then the client concludes the server is down and does not continue on to the next step.

The service identifier for DNS SRV records [12] is "_sip".

- 1. If the maddr parameter exists, it becomes the *destination address* used below; if not, the host element in the Request-URI is the destination address.
- 2. If the destination address is an IP address, the client contacts the server at the given address and the port number specified in the Request-URI or the default port and ignores the remaining steps.
- 3. The Request-URI is examined. If it contains no port number or port 5060, the transport parameter is inspected:
 - (a) If the Request-URI does not specify a transport protocol, DNS SRV records are retrieved according to RFC 2782 [12]. The results of the query or queries are merged and ordered based on priority, keeping only records with transport protocols that the client supports. Then, the searching technique outlined in RFC 2782 [12] is used to select servers in order. Server selection across requests is independent of previous choices, except as noted below for stateless proxies. The client attempts to contact each server in the order listed, at the port number specified in the SRV record. If none of the servers can be contacted, the client gives up. If there are no SRV records (with any transport protocol), DNS address records are used, as described below.

If the Request-URI specifies a transport protocol and the transport protocol is supported by the client, the procedure in the paragraph above is used, limited to DNS resource records with the transport protocol specified in the Request-URI.

If the **Request-URI** specifies a transport protocol that is not supported by the client, the client gives up.

If the Request-URI contains a port number other than 5060 or if there are no SRV records, the client queries the DNS server for address records for the destination address. Address records include A RR's, AAAA RR's, or other similar records, chosen according to the client's network protocol capabilities. If the DNS server returns no address records, the client gives up.

Within a transaction, a stateless proxy MUST always select the same destination within the set of hosts with the same priority. This can be accomplished, for example, by using the modulo N of a hash of the Call-ID value or some other combination of transaction-identifying headers as the uniform random number described in the weighting algorithm of RFC 2782. Here, N is the sum of weights within the priority class.

There are no mandatory rules on how to select a host name for a SIP server. Users are encouraged to name their SIP servers using the sip.domainname (e.g., sip.example.com) convention, as specified in RFC 2219 [13]. Users may only know an email address instead of a full SIP URL for a callee, however. In that case, implementations may be able to increase the likelihood of reaching a SIP server for that domain by constructing a SIP URL from that email address by prefixing the domain name with "sip.". In the future, this mechanism is likely to become unnecessary as SRV records, described above, become widely available.

A client MAY cache the list of DNS query results if one of the addresses was contacted successfully. Request for the same transaction SHOULD be sent to the same network address. Other requests from the same client select a server from the list of addresses cached, using the SRV load-balancing mechanism if applicable. The client must invalidate this list and retry the DNS query according to the rules in RFC1035 [14].

A client MAY omit attempting to reach a server which it had failed to reach for a previous request. The results of the DNS lookup operation do not, in general, lead to a modification of the Request-URI.

A proxy is free to modify the Request-URI to any value desired, but the DNS lookups are usually based on the Request-URI obtained from a location server.

If the DNS time-to-live value exceeds a few minutes, servers generating a large number of requests are probably well advised to retry failed servers every few minutes.

1.4.3 SIP Transaction

Once the *host* part has been resolved to a SIP server, the client sends one or more SIP requests to that server and receives one or more responses from the server. A request (and its retransmissions) together with the responses triggered by that request make up a SIP transaction. All responses to a request contain the same values in the Call-ID, CSeq, To, and From fields (with the possible addition of a tag in the To field (section 6.44)). This allows responses to be matched with requests. The ACK request confirming the receipt of an INVITE response is *not* part of the transaction since it may traverse a different set of hosts.

If a reliable stream protocol is used, request and responses within a single SIP transaction are carried over the same connection (see Section 10). Several SIP requests from the same client to the same server MAY use the same connection or MAY use a new connection for each request.

If a client sends the request via a unicast datagram protocol such as UDP, the receiving user agent directs the response according to the information contained in the Via header fields (Section 6.47). Each proxy server in the forward path of the request forwards the response using these Via header fields, as described in detail in Sections 6.47.3 and 6.47.4. For datagram protocols, reliability is achieved using retransmission (Section 10).

1.4.4 Initiating a Session

A session is initiated with the INVITE request. A successful SIP invitation consists of two requests, INVITE followed by ACK. The INVITE (Section 4.2.1) request asks the callee to join a particular conference or establish a two-party conversation. After the callee has agreed to participate in the call, the caller confirms that it has received that response by sending an ACK (Section 4.2.2) request.

The INVITE request typically contains a session description, for example written in SDP (RFC 2327 [6]) format, that provides the called party with enough information to join the session. For multicast sessions, the session description enumerates the media types and formats that are allowed to be distributed to that session. For a unicast session, the session description enumerates the media types and formats that the caller is willing to use and where it wishes the media data to be sent. In either case, if the callee wishes to accept the call, it responds to the invitation by returning a similar description listing the media it wishes to use. For a multicast session, the callee SHOULD only return a session description if it is unable to receive the media indicated in the caller's description or wants to receive data via unicast.

The protocol exchanges for the INVITE method are shown in Fig. 1 for a proxy server and in Fig. 2 for a redirect server. (Note that the messages shown in the figures have been abbreviated slightly.) In Fig. 1, the proxy server accepts the INVITE request (step 1), contacts the location service with all or parts of the

address (step 2) and obtains a more precise location (step 3). The proxy server then issues a SIP INVITE request to the address(es) returned by the location service (step 4). The user agent server alerts the user (step 5) and returns a success indication to the proxy server (step 6). The proxy server then returns the success result to the original caller (step 7). The receipt of this message is confirmed by the caller using an ACK request, which is forwarded to the callee (steps 8 and 9). Note that an ACK can also be sent directly to the callee, bypassing the proxy. All requests and responses have the same Call-ID.

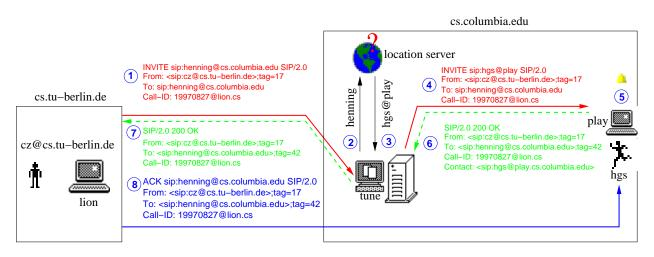


Figure 1: Example of SIP proxy server

The redirect server shown in Fig. 2 accepts the INVITE request (step 1), contacts the location service as before (steps 2 and 3) and, instead of contacting the newly found address itself, returns the address to the caller (step 4), which is then acknowledged via an ACK request (step 5). The caller issues a new request, with the same call-ID but a higher CSeq, to the address returned by the first server (step 6). In the example, the call succeeds (step 7). The caller and callee complete the handshake with an ACK (step 8).

The next section discusses what happens if the location service returns more than one possible alternative.

1.4.5 Locating a User

A callee may move between a number of different end systems over time. These locations can be dynamically registered with the SIP server (Sections 1.4.7, 4.2.6). A location server MAY also use one or more other protocols, such as finger (RFC 1288 [15]), rwhois (RFC 2167 [16]), LDAP (RFC 1777 [17]), multicastbased protocols [18] or operating-system dependent mechanisms to actively determine the end system where a user might be reachable. A location server MAY return several locations because the user is logged in at several hosts simultaneously or because the location server has (temporarily) inaccurate information. The SIP server combines the results to yield a list of a zero or more locations.

The action taken on receiving a list of locations varies with the type of SIP server. A SIP redirect server returns the list to the client as **Contact** headers (Section 6.15). A SIP proxy server can sequentially or in parallel try the addresses until the call is successful (2xx response) or the callee has declined the call (6xx response). With sequential attempts, a proxy server can implement an "anycast" service.

If a proxy server forwards a SIP request, it MUST add itself to the beginning of the list of forwarders noted in the Via (Section 6.47) headers. The Via trace ensures that replies can take the same path back,

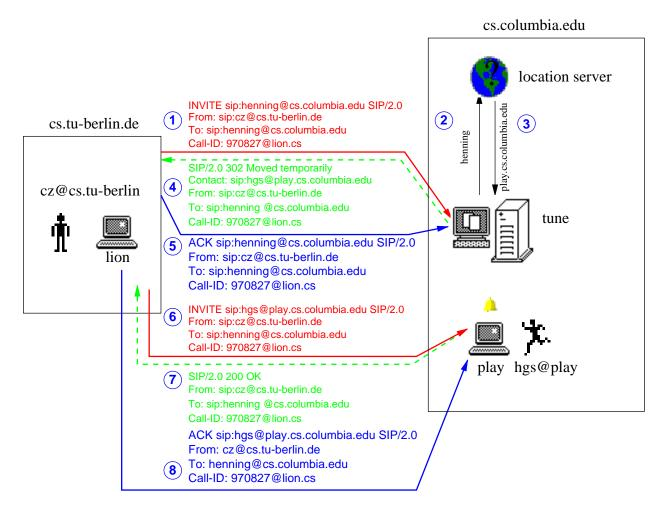


Figure 2: Example of SIP redirect server

ensuring correct operation through compliant firewalls and avoiding request loops. On the response path, each host MUST remove its Via, so that routing internal information is hidden from the callee and outside networks.

A SIP invitation may traverse more than one SIP proxy server. If one of these "forks" the request, i.e., issues more than one request in response to receiving the invitation request, it is possible that a client is reached, independently, by more than one copy of the invitation request. Each of these copies bears the same Call-ID, but a different topmost Via header branch parameter (see Section 6.47). The user agent MAY choose which final response to return for each such request, typically returning a 200 (OK) for only one of them.

1.4.6 Changing an Existing Session

In some circumstances, it is desirable to change the parameters of an existing session. This is done by reissuing the INVITE within the same call leg, but within a new or different body or header fields to convey the new information. This re INVITE MUST have a higher CSeq than any previous request from the client to the server. For example, two parties may have been conversing and then want to add a third party, switching to multicast for efficiency. One of the participants invites the third party with the new multicast address and simultaneously sends an INVITE to the second party, with the new multicast session description, but with the old call identifier.

1.4.7 Registration Services

The REGISTER request allows a client to let a proxy or redirect server know at which address(es) it can be reached. A client MAY also use it to install call handling features at the server.

1.5 Protocol Properties

1.5.1 Minimal State

A single conference session or call involves one or more SIP request-response transactions. Proxy servers do not have to keep state for a particular call, however, they MAY maintain state for a single SIP transaction, as discussed in Section 12. For efficiency, a server MAY cache the results of location service requests.

1.5.2 Lower-Layer-Protocol Neutral

SIP makes minimal assumptions about the underlying transport and network-layer protocols. The lowerlayer can provide either a packet or a byte stream service, with reliable or unreliable service.

In an Internet context, SIP is able to utilize both UDP and TCP as transport protocols, among others. UDP allows the application to more carefully control the timing of messages and their retransmission, to perform parallel searches without requiring TCP connection state for each outstanding request, and to use multicast. Routers can more readily snoop SIP UDP packets. TCP allows easier passage through existing firewalls.

When TCP is used, SIP can use one or more connections to attempt to contact a user or to modify parameters of an existing conference. Different SIP requests for the same SIP call MAY use different TCP connections or a single persistent connection, as appropriate.

For concreteness, this document will only refer to Internet protocols. However, SIP MAY also be used directly with protocols such as ATM AAL5, IPX, frame relay or X.25. The necessary naming conventions are beyond the scope of this document. User agents SHOULD implement both UDP and TCP transport. Proxy, registrar, and redirect servers MUST implement both UDP and TCP transport.

1.5.3 Text-Based

SIP is text-based, using ISO 10646 in UTF-8 encoding throughout. This allows easy implementation in languages such as Java, Tcl and Perl, allows easy debugging, and most importantly, makes SIP flexible and extensible. As SIP is used for initiating multimedia conferences rather than delivering media data, it is believed that the additional overhead of using a text-based protocol is not significant.

2 SIP Uniform Resource Locators

SIP URLs are used within SIP messages to indicate the originator (From), current destination (Request-URI) and final recipient (To) of a SIP request, and to specify redirection addresses (Contact). A SIP URL

can also be embedded in web pages or other hyperlinks to indicate that a particular user or service can be called via SIP. When used as a hyperlink, the SIP URL indicates the use of the INVITE method.

The SIP URL scheme is defined to allow setting SIP request-header fields and the SIP messagebody.

This corresponds to the use of mailto: URLs. It makes it possible, for example, to specify the subject, urgency or media types of calls initiated through a web page or as part of an email message.

A SIP URL follows the guidelines of RFC 2396 [9] and has the syntax shown in Fig. 3. The syntax is described using Augmented Backus-Naur Form (see Section C). Note that reserved characters have to be escaped and that the "set of characters reserved within any given URI component is defined by that component. In general, a character is reserved if the semantics of the URI changes if the character is replaced with its escaped US-ASCII encoding" [9]. Excluded US-ASCII characters [9, Sec. 2.4.3], such as space and control characters used as URL delimiters, also MUST be escaped. URLs MUST NOT contain unescaped space and control characters.

The URI character classes referenced above are described in Appendix C. The components of the SIP URI have the following meanings.

The components of the SIF OKI have the following meanings.

- **user:** The name of the user addressed. Note that this field MAY be empty where the destination host does not have a notion of users, e.g., for embedded devices.
- **telephone-subscriber**: If the host is an Internet telephony gateway, a telephone-subscriber field MAY be used instead of a user field. The telephone-subscriber field uses the notation of RFC 2806 [19]. Any characters of the un-escaped "telephone-subscriber" that are not either in the set "unreserved" or "user-unreserved" MUST be escaped. The set of characters not reserved in the RFC 2806 description of telephone-subscriber contains a number of characters in various syntax elements that need to be escaped when used in SIP URLs, for example quotation marks (%22), hash (%23), colon (%3a), at-sign (%40) and the "unwise" characters, i.e., punctuation of %5b and above.

The telephone number is a special case of a user name and cannot be distinguished by a BNF. Thus, a URL parameter, user, is added to distinguish telephone numbers from user names.

The user parameter value "phone" indicates that the user part contains a telephone number. Even without this parameter, recipients of SIP URLs MAY interpret the pre-@ part as a telephone number if local restrictions on the name space for user name allow it.

- **password:** The SIP scheme MAY use the format "USER:password" in the USERINFO field. The use of passwords in the USERINFO is NOT RECOMMENDED, because the passing of authentication information in clear text (such as URIs) has proven to be a security risk in almost every case where it has been used.
- **host:** The host part SHOULD be a fully-qualified domain name or numeric IP address.

The mailto: URL and RFC 822 email addresses require that numeric host addresses ("host numbers") are enclosed in square brackets (presumably, since host names might be numeric), while host numbers without brackets are used for all other URLs. The SIP URL requires the latter form, without brackets.

port: The port number to send a request to. If not present, the procedures outlined in Section 1.4.2 are used to determine the port number to send a request to.

SIP-URL	=	"sip:" [userinfo "@"] hostport url-parameters [headers]
userinfo	=	[user telephone-subscriber] [":" password]
user	=	*(unreserved escaped user-unreserved)
user-unreserved	_	"&" "=" "+" "\$" "," ";" "?" "/"
password	=	*(unreserved escaped
pacement		"&" "=" "+" "\$" ",")
hostport	=	host [":" port]
host	=	hostname IPv4address IPv6reference
hostname	=	*(domainlabel ".") toplabel ["."]
domainlabel	=	alphanum
		alphanum *(alphanum "-") alphanum
toplabel	=	alpha alpha *(alphanum "-") alphanum
IPv4address	=	1*3DIGIT "." 1*3DIGIT "." 1*3DIGIT "." 1*3DIGIT
IPv6reference	=	"[" IPv6address "]"
IPv6address	=	hexpart [":" IPv4address]
hexpart	=	hexseq hexseq "::" [hexseq] "::" [hexseq]
hexseq	=	hex4 *(":" hex4)
hex4	=	1*4HEX
port	=	1*DIGIT
url-parameters	=	(, -)
url-parameter	=	transport-param user-param method-param
		ttl-param maddr-param other-param
transport-param	=	"transport="
		("udp" "tcp" "sctp" "tls" other-transport)
other-transport	=	token
user-param	=	"user=" ("phone" "ip" other-user)
other-user	=	token
method-param	=	"method=" Method
ttl-param	=	"ttl=" ttl
maddr-param	=	
other-param	=	
pname	=	1*paramchar
pvalue	=	1*paramchar
paramchar	=	param-unreserved unreserved escaped
param-unreserved	=	"[" "]" "/" ":" "&" "+" "\$"
headers	=	"?" header *("&" header)
header	=	hname "=" hvalue
hname	=	1*(hnv-unreserved unreserved escaped)
hvalue	=	*(hnv-unreserved unreserved escaped)
hnv-unreserved	=	"[" "]" "/" "?" ":" "+" "\$"

Figure 3: SIP URL syntax

URL parameters: SIP URLs can define specific parameters of the request. URL parameters are added after the host component and are separated by semi-colons. The transport parameter determines the the transport mechanism to be used for sending SIP requests and responses. SIP can use any network transport protocol; parameter names are defined for UDP [20], TCP [21], TLS [22], and SCTP. UDP is to be assumed when no explicit transport parameter is included. The maddr parameter indicates the server address to be contacted for this user, overriding the address supplied in the host field. This address is typically, but not necessarily, a multicast address.

The maddr field can be used to force requests from traveling users to visit a home proxy even if an outbound proxy is used.

The ttl parameter determines the time-to-live value of the UDP multicast packet and MUST only be used if maddr is a multicast address and the transport protocol is UDP. The user parameter was described above. For example, to specify to call j.doe@big.com using multicast to 239.255.255.1 with a ttl of 15, the following URL would be used:

sip:j.doe@big.com;maddr=239.255.255.1;ttl=15

The transport, maddr, and ttl parameters MUST NOT be used in the From and To header fields; they are ignored if present.

For Request-URIs, these parameters are useful primarily for outbound proxies.

Receivers MUST silently ignore any URI parameters that they do not understand.

- **Headers:** Headers of the SIP request can be defined with the "?" mechanism within a SIP URL. The special hname "body" indicates that the associated hvalue is the message-body of the SIP INVITE request. Headers MUST NOT be used in the From and To header fields and the Request-URI; they are ignored if present. hname and hvalue are encodings of a SIP header name and value, respectively. All URL reserved characters in the header names and values MUST be escaped.
- **Method:** The method of the SIP request can be specified with the **method** parameter. This parameter MUST NOT be used in the **From** and **To** header fields and the **Request-URI**; they are ignored if present.

Table 2 summarizes where the components of the SIP URL can be used. Entries marked "m" are mandatory, those marked "o" are optional, and those marked "-" are not allowed. For optional elements, the second column indicates the default value if the element is not present.

Examples of SIP URLs are:

```
sip:j.doe@big.com
sip:j.doe@big.com;transport=tcp
sip:j.doe@big.com?subject=project%20x&priority=urgent
sip:+1-212-555-1212:1234@gateway.com;user=phone
sip:1212@gateway.com
sip:alice@10.1.2.3
sip:alice@example.com
sip:alice%40example.com@gateway.com
sip:alice@registrar.com;method=REGISTER
```

ietf-sip-rfc2543bis-02.ps

	default	ReqURI	То	From	Contact	RecRoute	external
user	_	0	0	0	0	0	0
password	_	0	0	-	0	0	0
host	mandatory	m	m	m	m	m	m
port	5060	0	0	0	0	0	0
user-param	ip	0	0	0	0	0	0
method	INVITE	-	-	-	0	-	0
maddr-param	_	0	-	-	0	m	0
ttl-param	1	0	-	-	0	-	0
transpparam	udp	0	-	-	0	-	0
other-param	0	0	0	0	0	0	0
headers	_	-	-	-	0	-	0

Table 2: Use and default values of URL components for SIP headers, Request-URI and references

2.1 SIP URL Comparison

SIP URLs are compared for equality according to the following rules:

- Comparisons of scheme name ("sip"), domain names, parameter names and header names are case-insensitive, all other comparisons are case-sensitive.
- The ordering of parameters and headers is not significant in comparing SIP URLs.
- user or telephone-subscriber, password, host, port and any url-parameter parameters of the URI must match. If a component is omitted, it matches based on its default value. (For example, otherwise equivalent URLs without a port specification and with port 5060 match.) Components not found in both URLs being compared are ignored.
- Characters other than those in the "reserved" and "unsafe" sets (see RFC 2396 [9]) are equivalent to their ""%" HEX HEX" encoding.
- An IP address that is the result of a DNS lookup of a host name does **not** match that host name.

Thus, the following URLs are equivalent:

```
sip:juser@%65xample.com:5060
sip:juser@ExAmPlE.CoM;Transport=udp
```

while

```
SIP:JUSER@ExAmPlE.CoM;Transport=udp
sip:juser@ExAmPlE.CoM;Transport=UDP
```

are not.

Header fields such as Contact, From and To are equal if and only if their URIs match under the rules above and if their header parameters (such as contact-param, from-param and to-param) match in name

and parameter value, where parameter names and token parameter values are compared ignoring case and quoted-string parameter values are case-sensitive.

2.2 Non-SIP URLs

SIP header fields and the Request-URI MAY contain non-SIP URLs, with the exceptions noted below. As an example, if a call from a telephone is relayed to the Internet via SIP, the SIP From header field might contain a tel: URL [19].

In the following locations, only SIP URLs are allowed:

- Request-URI in a REGISTER request;
- Contact header field in INVITE, OPTIONS and BYE and 2xx responses.

Implementations MAY compare non-SIP URLs by treating them as generic URIs [9] or, alternatively, compare them byte-by-byte.

3 SIP Message Overview

SIP is a text-based protocol and uses the ISO 10646 character set in UTF-8 encoding (RFC 2279 [23]). Senders MUST terminate lines with a CRLF, but receivers MUST also interpret CR and LF by themselves as line terminators. Only the combinations CR CR, LF LF and CRLF CRLF terminate the message header. Implementations MUST only send CRLF CRLF.

CR and LF instead of CRLF is for backwards-compatibility; their use is deprecated.

Except for the above difference in character sets and line termination, much of the message syntax is and header fields are identical to HTTP/1.1; rather than repeating the syntax and semantics here we use [HX.Y] to refer to Section X.Y of the current HTTP/1.1 specification (RFC 2616 [8]). In addition, we describe SIP in both prose and an augmented Backus-Naur form (ABNF). See section C for an overview of ABNF.

Note, however, that SIP is not an extension of HTTP.

Unlike HTTP, SIP MAY use UDP or other unreliable datagram protocols. Each such datagram carries one request or response. Datagrams, including all headers, SHOULD NOT be larger than the path maximum transmission unit (MTU) if the MTU is known, or 1500 bytes if the MTU is unknown. However, implementations MUST be able to handle messages up to the maximum datagram packet size. For UDP, this size is 65,535 bytes, including headers.

The MTU of 1500 bytes accommodates encapsulation within the "typical" ethernet MTU without IP fragmentation. Recent studies [24, p. 154] indicate that an MTU of 1500 bytes is a reasonable assumption. The next lower common MTU values are 1006 bytes for SLIP and 296 for low-delay PPP (RFC 1191 [25]). Thus, another reasonable value would be a message size of 950 bytes, to accommodate packet headers within the SLIP MTU without fragmentation.

A SIP message is either a request from a client to a server, or a response from a server to a client.

SIP-message = Request | Response

Both Request (section 4) and Response (section 5) messages use the generic-message format of RFC 822 [26] for transferring entities (the body of the message). Both types of messages consist of a start-line, one or more header fields (also known as "headers"), an empty line (i.e., a line with nothing preceding

ietf-sip-rfc2543bis-02.ps

the carriage-return line-feed (CRLF)) indicating the end of the header fields, and an optional messagebody. To avoid confusion with similar-named headers in HTTP, we refer to the headers describing the message body as entity headers. These components are described in detail in the upcoming sections.

generic-message	=	start-line *message-header CRLF [message-body]	
start-line	=	Request-Line Status-Line	;Section 4.1 ;Section 5.1
message-header	=	(general-header request-header response-header entity-header)	

In the interest of robustness, any leading empty line(s) MUST be ignored. In other words, if the Request or Response message begins with one or more CRLF, CR, or LFs, these characters MUST be ignored.

ietf-sip-rfc2543bis-02.ps

general-header		Accept Accept-Encoding Accept-Language Call-ID Call-Info Contact CSeq Date Encryption From MIME-Version Organization Record-Route Require Supported Timestamp To User-Agent	; Section 6.6 ; Section 6.7 ; Section 6.8 ; Section 6.13 ; Section 6.14 ; Section 6.15 ; Section 6.21 ; Section 6.22 ; Section 6.23 ; Section 6.26 ; Section 6.29 ; Section 6.30 ; Section 6.35 ; Section 6.35 ; Section 6.42 ; Section 6.43 ; Section 6.44 ; Section 6.44
entity-header	 =	Via Allow	; Section 6.47 ; Section 6.10
		Content-Disposition Content-Encoding Content-Language Content-Length Content-Type Expires	; Section 6.16 ; Section 6.17 ; Section 6.18 ; Section 6.19 ; Section 6.20 ; Section 6.25
request-header		Alert-Info Authorization In-Reply-To Max-Forwards Priority Proxy-Authorization Proxy-Require Route Response-Key	; Section 6.9 ; Section 6.12 ; Section 6.27 ; Section 6.28 ; Section 6.31 ; Section 6.33 ; Section 6.34 ; Section 6.39 ; Section 6.37
response-header		Subject Error-Info Proxy-Authenticate Retry-After Server Unsupported Warning WWW-Authenticate	; Section 6.41 ; Section 6.24 ; Section 6.32 ; Section 6.38 ; Section 6.40 ; Section 6.45 ; Section 6.48 ; Section 6.49

Table 3: SIP headers

ietf-sip-rfc2543bis-02.ps

4 Request

The **Request** message format is shown below:

Request = Request-Line ; Section 4.1 *(general-header | request-header | entity-header) CRLF [message-body] ; Section 8

4.1 Request-Line

The Request-Line begins with a method token, followed by the Request-URI and the protocol version, and ending with CRLF. The elements are separated by SP characters. No CR or LF are allowed except in the final CRLF sequence. No LWS is allowed in any of the elements. The Request-URI MUST NOT be enclosed in "<>". absoluteURI is defined in [H3.2.1].

Request-Line = Method SP Request-URI SP SIP-Version CRLF Request-URI = SIP-URL | absoluteURI SIP-Version = "SIP/2.0"

4.2 Methods

The methods are defined below. Proxy and redirect servers treat all methods other than INVITE and CAN-CEL in the same way, by forwarding them accordingly. Thus, no method-specific support is required in these servers for methods other than INVITE and CANCEL. Methods that are not supported by a user agent server or registrar cause a 501 (Not Implemented) response to be returned (Section 7). As in HTTP, the Method token is case-sensitive.

Method = "INVITE" | "ACK" | "OPTIONS" | "BYE" | "CANCEL" | "REGISTER" | extension-method extension-method = token

4.2.1 INVITE

The INVITE method indicates that the user or service is being invited to participate in a session. The message body MAY contain a description of the session to which the callee is being invited. For two-party calls, the caller indicates the type of media it is able to receive and possibly the media it is willing to send as well as their parameters such as network destination. A success response MUST indicate in its message body which media the callee wishes to receive and MAY indicate the media the callee is going to send.

Not all session description formats have the ability to indicate sending media.

The caller MAY choose to omit the request body (i.e., not send a session description) or send a session description that does not list any media types. This indicates that the caller does not know its desired media characteristics until the call has been accepted. In this case, the UAS SHOULD still return a session description in its informational (1xx) or success (2xx) response, containing those media streams and codecs it supports.

If the INVITE request did not contain a complete session description, the caller MUST include one in the ACK request. A UAC MUST NOT send an updated session description in an ACK request if it had already sent a complete session description in the INVITE request. If the UAC wishes to modify the session after the call setup has begun, it MUST use another INVITE request instead.

Delaying the session description until the ACK request is useful for gateways from H.323v1 to SIP, where the H.323 media characteristics are not known until the call is established.

A server MAY automatically respond to an invitation for a conference the user is already participating in, identified either by the SIP Call-ID or a globally unique identifier within the session description, with a 200 (OK) response.

The behavior of UAS depend on whether they are Internet telephony gateways to the PSTN. A UAS not acting as a gateway which receives an INVITE with a Request-URI that does not correspond to one of its configured addresses, MUST respond with 404 (Not Found).

A UAS acting as a gateway translates the INVITE request into a telephony signaling message. If the INVITE has a Call-ID value that matches a recent call, the UAS compares the Request-URI with the Request-URI of the previous INVITE request for the same Call-ID. If the Request-URI contains additional digits in the "USEr" part, the UAS treats the INVITE as adding additional digits to the original dialed string. This is known as overlap dialing.

If the gateway knows that the telephone number is incomplete, it returns a 484 (Address Incomplete) status response.

If a user agent receives an INVITE request for an existing call leg with a higher CSeq sequence number than any previous INVITE for the same Call-ID, it MUST check any version identifiers in the session description or, if there are no version identifiers, the content of the session description to see if it has changed. It MUST also inspect any other header fields for changes. If there is a change, the user agent MUST update any internal state or information generated as a result of that header. If the session description has changed, the user agent server MUST adjust the session parameters accordingly, possibly after asking the user for confirmation. (Versioning of the session description can be used to accommodate the capabilities of new arrivals to a conference, add or delete media or change from a unicast to a multicast conference.)

If an INVITE request for an existing session fails, the session description agreed upon in the last successful INVITE transaction remains in force.

A UAC MUST NOT issue another INVITE request for the same call leg before the previous transaction has completed. A UAS that receives an INVITE before it sent the final response to an INVITE with a lower CSeq number MUST return a 400 (Bad Request) response and MUST include a Retry-After header field with a randomly chosen value of between 0 and 10 seconds.

If a UA A sends an INVITE request to B and receives an INVITE request from B before it has received the response to its request from B, A MAY return a 500 (Internal Server Error), which SHOULD include a Retry-After header field specifying when the request should be resubmitted.

In most cases, a UA can assume that the order of messages received corresponds to the order they were sent. In rare circumstances, the response from B and the request from B may be reordered on the wire.

In addition, if A or B change multicast addresses, strict transaction ordering is necessary so that both sides agree on the final result.

A UAC MUST be prepared to receive media data according to the session description as soon as it sends an INVITE (or re-INVITE) and can start sending media data when it receives a provisional or final response containing a session description.

The initial INVITE from the UAC SHOULD contain the Allow and Supported header fields, and MAY

contain the Accept header field. A 200 (OK) response to the initial INVITE for a call SHOULD contain the Allow and Supported header fields, and MAY contain the Accept header field.

Including these header fields allows the UAC to determine the features and extensions supported by the UAS for the duration of the call, without probing.

This method MUST be supported by SIP proxy, redirect and user agent servers as well as clients.

4.2.2 ACK

The ACK request confirms that the client has received a final response to an INVITE request. (ACK is used *only* with INVITE requests.) 2xx responses are acknowledged by client user agents, all other final responses by the first proxy or client user agent to receive the response. The Via is always initialized to the host that originates the ACK request, i.e., the client user agent after a 2xx response or the first proxy to receive a non-2xx final response. The ACK request is forwarded as the corresponding INVITE request, based on its Request-URI and thus MAY take a different path than the original INVITE request, and MAY even cause a new transport connection to be opened in order to send it.

The ACK request does not generate responses for any transport protocol.

The ACK request MAY contain a message body with the final session description to be used by the callee. If the ACK message body is empty, the callee uses the session description in the INVITE request. See Section 4.2.1 for further details on the relationship between session descriptions in INVITE and ACK requests.

A proxy server receiving an ACK request after having sent a 3xx, 4xx, 5xx, or 6xx response must make a determination about whether the ACK is for it, or for some user agent or proxy server further downstream. This determination is made by examining the tag in the To field. If the tag in the ACK To header field matches the tag in the To header field of the response, and the From, CSeq and Call-ID header fields in the response match those in the ACK, the ACK is meant for the proxy server. Otherwise, the ACK SHOULD be proxied downstream as any other request.

It is possible for a user agent client or proxy server to receive multiple 3xx, 4xx, 5xx, and 6xx responses to a request along a single branch. This can happen under various error conditions, typically when a forking proxy transitions from stateful to stateless before receiving all responses. The various responses will all be identical, except for the tag in the To field, which is different for each one. It can therefore be used as a means to disambiguate them.

This method MUST be supported by SIP user agents.

4.2.3 OPTIONS

The server is being queried as to its capabilities. A server that believes it can contact the user, such as a user agent where the user is logged in and has been recently active, MAY respond to this request with a capability set. A called user agent MAY return a status reflecting how it would have responded to an invitation, e.g., 600 (Busy). A server SHOULD return Allow, Accept, Accept-Encoding, Accept-Language and Supported header fields. The response MAY contain a message body indicating the capabilities of the end system (rather than properties of any existing call).

The use of the Call-ID header field is discussed in Section 6.13. An OPTIONS requests for an existing call-id has no impact on that call.

This method MUST be supported by SIP user agents and registrars.

ietf-sip-rfc2543bis-02.ps

4.2.4 BYE

The user agent client uses BYE to indicate to the server that it wishes to release the call. A BYE request is forwarded like an INVITE request and MAY be issued by either caller or callee. A party to a call SHOULD issue a BYE request before releasing a call ("hanging up"). A party receiving a BYE request MUST cease transmitting media streams specifically directed at the party issuing the BYE request.

A BYE request from either called or calling party terminates any pending INVITE at a UA, but the INVITE request transaction MUST be completed with a final response and ACK.

If the INVITE request contained a Contact header, the callee SHOULD send a BYE request to that address rather than the From address.

This method SHOULD be supported by user agent servers.

4.2.5 CANCEL

The CANCEL request cancels a pending request with the same Call-ID, To, From and CSeq (sequence number only) header field values, but does not affect a completed request or existing calls. (A request is considered completed if the server has returned a final status response.) The UAC can use a BYE request to terminate a call if the CANCEL arrived too late.

A user agent client or proxy client MAY issue a CANCEL request at any time. A proxy client generates a CANCEL request for branches without a final response after it has forked a request and receives a 2xx or 6xx response from one of the branches. A UAC or proxy client also sends a CANCEL if the time noted in the Expires header of the request has elapsed or no provisional or final response was received after a client-determined timeout interval. Finally, internal logic such as scripts, can trigger CANCEL requests.

A proxy that receives a CANCEL request forwards the request to all destinations with pending requests.

The Call-ID, To, the numeric part of CSeq and From header fields in the CANCEL request are identical to those in the original request. This allows a CANCEL request to be matched with the request it cancels. However, to allow the client to distinguish responses to the CANCEL from those to the original request, the CSeq Method component is set to CANCEL. The Via header field is initialized to the proxy issuing the CANCEL request. (Thus, responses to this CANCEL request only reach the issuing proxy.)

The behavior of the user agent or redirect server on receiving a CANCEL request depends on whether the server has already sent a final response for the original request. If it has, the CANCEL request has no effect on the original request, any call state and on the responses generated for the original request. If the server has not issued a final response for the original request, it immediately sends a 487 (Request Terminated) for the original request. For INVITE requests, the UAC as usual sends an ACK request to confirm receipt of any final response. The CANCEL request itself is answered with a 200 (OK) response in either case.

A proxy client or UAC cannot rely on receiving a 487 (Request Terminated) response, as a RFC 2543compliant UAS will not generate such a response. If there has been no final response after 32 seconds, the client MAY consider the original transaction to have been cancelled.

The BYE request cannot be used to cancel branches of a parallel search, since several branches may, through intermediate proxies, find the same user agent server and then terminate the call. To terminate a call instead of just pending searches, the UAC must use BYE instead of or in addition to CANCEL. While CANCEL can terminate any pending request other than ACK or CANCEL, it is typically useful only for INVITE. 200 responses to INVITE and 200 responses to CANCEL can be distinguished by the method in the Cseq header field.

This method MUST be supported by proxy servers and SHOULD be supported by all other SIP server types.

ietf-sip-rfc2543bis-02.ps

4.2.6 REGISTER

A client uses the REGISTER method to bind the address listed in the To header field with a SIP server to one or more URIs where the client can be reached, contained in the Contact header fields. These URIs may use any URI scheme, not limited to SIP.

It is particularly important that REGISTER requests are authenticated since they allow to redirect future requests (see Section 13.2).

Where to Register A user agent SHOULD attempt to register periodically according to the rules below. A UA is said to be "visiting" if its **From** address domain differs from the current network domain and is said to be "at home" if the two are the same.

- Local server: If an outbound proxy is configured, the UA SHOULD send a REGISTER request to it. If the UA is visiting, it uses the From address consisting of the URL-escaped user identity at the visited domain, e.g., the user identified as alice@wonderland.com would register as alice%40wonderland.com@exa if she is visiting the example.com domain.
- **Multicast:** If no local outbound proxy is configured, multicast registrations are addressed to the well-known "all SIP servers" multicast address "sip.mcast.net" (224.0.1.75). This request SHOULD be scoped to ensure it is not forwarded beyond the boundaries of the administrative system. This MAY be done with either TTL or administrative scopes [27], depending on what is implemented in the network. SIP user agents MAY listen to that address and use it to become aware of the location of other local users [18]; however, they do not respond to the request.

Multicast registration may be inappropriate in some environments, for example, if multiple businesses share the same local area network.

Home server: If the UA is visiting, it SHOULD also send a registration to its home SIP server, identified by its home address. For example, alice@wonderland.com would send a registration to the SIP server for the domain wonderland.com when she is visiting another network. TBD: What Contact should be used?

A user agent SHOULD register with a local server on startup and periodically thereafter by sending a REGISTER request. The period is given by the expiration time indicated in the registration response. It is RECOMMENDED that the UA registers via multicast and send a registration to its "home" address, i.e., the server for the domain that it uses as its From address in outgoing requests.

REGISTER Header Fields

Request-URI: The Request-URI names the destination of the registration request, i.e., the domain of the registrar. The user name MUST be empty. Generally, the domains in the Request-URI and the To header field have the same value; however, it is possible to register as a "visitor", while maintaining one's name. For example, a traveler sip:alice@acme.com (To) might register under the Request-URI sip:atlanta.hiayh.org, with the former as the To header field and the latter as the Request-URI. The REGISTER request is no longer forwarded once it has reached the server whose authoritative domain is the one listed in the Request-URI.

- **Call-ID:** All registrations from a client SHOULD use the same Call-ID header value, at least within the same reboot cycle.
- **Cseq:** Registrations with the same Call-ID MUST have increasing CSeq header values. However, the server does not reject out-of-order requests.

Registering Contact Locations REGISTER requests are processed in the order received. Clients SHOULD avoid sending a new registration (as opposed to a retransmission) until they have received the response from the server for the previous one.

Clients may register from different locations, by necessity using different Call-ID values. Thus, the CSeq value cannot be used to enforce ordering. Since registrations are additive, ordering is less of a problem than if each REGISTER request completely replaced all earlier ones.

We define "address-of-record" as the SIP address that the registry knows the registrand, typically of the form "user@domain" rather than "user@host". In third-party registration, the entity issuing the request is different from the entity being registered.

To: The **To** header field contains the address-of-record whose registration is to be created or updated.

- **From:** The From header field contains the address-of-record of the person responsible for the registration. For first-party registration, it is identical to the To header field value.
- **Contact:** The request MAY contain a Contact header field. Future non-REGISTER requests for the URI given in the To header field SHOULD be directed to the address(es) given in the Contact header. If the request does not contain a Contact header, the registration remains unchanged.

This is useful to obtain the current list of registrations in the response, as described below.

If a SIP URI in a registration **Contact** header field differs from existing registrations according to the rules in Section 2.1, it is added to the list of registration. If it is equivalent, according to these rules, to an existing registration, all **Contact** header field parameters for this entry are updated accordingly. URIs other than SIP URIs are compared according to the standard URI equivalency rules for the URI schema.

All current registrations MUST share the same action value. Registrations that have a different action than current registrations for the same user MUST be rejected with status of 409 (Conflict).

A proxy server ignores the q parameter when processing non-REGISTER requests, while a redirect server simply returns that parameter in its Contact response header field.

Having the proxy server interpret the q parameter is not sufficient to guide proxy behavior, as it is not clear, for example, how long it is supposed to wait between trying addresses.

If the registration is changed while a user agent or proxy server processes an invitation, the new information SHOULD be used.

This allows a service known as "directed pick-up". In the telephone network, directed pickup permits a user at a remote station who hears his own phone ringing to pick up at that station, dial an access code, and be connected to the calling user as if he had answered his own phone.

Registration Expiration An optional "expires" Contact parameter indicates the desired expiration time of the registration. If a Contact entry does not have an "expires" parameter, the Expires header field is used as the default value. If neither of these mechanisms is used, SIP URIs are assumed to expire after one hour. Other URI schemes have no expiration times. Registrations not refreshed after this amount of time SHOULD be silently discarded. A registrar SHOULD NOT use a longer lifetime than the one requested, but MAY use a shorter one.

Registration refreshes SHOULD be sent to the same address as the original registration, unless redirected.

List of Current Registrations 2xx REGISTER responses SHOULD list all current registration in the Contact header field. An "expires" parameter MUST indicate the expiration time of the registration.

Removing Registrations Registrations expire as described above or may be removed explicitly by setting the expires parameter for an existing registration to zero or including an Expires: 0 header field. Registrations are matched based on the user, host, port and maddr parameters. A client can remove *all* registrations by including a single Contact header field with the wildcard address "*".

Support of this method is RECOMMENDED; registrars MUST support it.

4.3 Request-URI

The Request-URI is a SIP URL as described in Section 2 or a general URI (RFC 2396 [9]). In particular, it MUST NOT contain unescaped spaces or control characters. It indicates the user or service to which this request is being addressed. Unlike the To field, the Request-URI MAY be re-written by proxies.

As shown in Table 2, the Request-URI MAY contain the user-param parameter as well as transportrelated parameters. A server that receives a SIP-URL with illegal elements removes them before further processing.

Transport-related parameters are needed when a UAC proxies all requests to a default proxy, which would then need this information to generate the appropriate request.

Typically, the UAC sets the Request-URI and To to the same SIP URL, presumed to remain unchanged over long time periods. However, if the UAC has cached a more direct path to the callee, e.g., from the Contact header field of a response to a previous request, the To would still contain the long-term, "public" address, while the Request-URI would be set to the cached address.

Proxy and redirect servers MAY use the information in the Request-URI and request header fields to handle the request and possibly rewrite the Request-URI. For example, a request addressed to the generic address sip:sales@acme.com is proxied to the particular person, e.g., sip:bob@ny.acme.com, with the To field remaining as sip:sales@acme.com. At ny.acme.com, Bob then designates Alice as the temporary substitute.

The host part of the **Request-URI** typically agrees with one of the host names of the receiving server. If it does not, the server SHOULD proxy the request to the address indicated or return a 404 (Not Found) response if it is unwilling or unable to do so. For example, the **Request-URI** and server host name can disagree in the case of a firewall proxy that handles outgoing calls. This mode of operation is similar to that of HTTP proxies.

SIP servers MAY support Request-URIs with schemes other than "sip", for example the "tel" URI scheme [19]. It MAY translate non-SIP URIs using any mechanism at its disposal, resulting in either a SIP URI or some other scheme.

If a SIP server receives a request with a URI indicating a scheme the server does not understand, the server MUST return a 400 (Bad Request) response. It MUST do this even if the To header field contains a scheme it does understand, since proxies are responsible for processing the Request-URI. (The To field is only of interest to the UAS.)

4.3.1 SIP Version

Both request and response messages include the version of SIP in use, and follow [H3.1] (with HTTP replaced by SIP, and HTTP/1.1 replaced by SIP/2.0) regarding version ordering, compliance requirements, and upgrading of version numbers. To be compliant with this specification, applications sending SIP messages MUST include a SIP-Version of "SIP/2.0". The string is case-insensitive, but implementations MUST use upper-case.

Unlike HTTP/1.1, SIP treats the version number as a literal string. In practice, this should make no difference.

4.4 **Option Tags**

Option tags are unique identifiers used to designate new options in SIP. These tags are used in Require (Section 6.36), Supported (Section 6.42) and Unsupported (Section 6.45) header fields. Syntax:

option-tag = token

See Section C for the definition of token. The creator of a new SIP option MUST either prefix the option with their reverse domain name or register the new option with the Internet Assigned Numbers Authority (IANA).

An example of a reverse-domain-name option is "com.foo.mynewfeature", whose inventor can be reached at "foo.com". For these features, individual organizations are responsible for ensuring that option names do not collide within the same domain. The host name part of the option MUST use lower-case; the option name is case-sensitive.

Options registered with IANA do not contain periods and are globally unique. IANA option tags are case-sensitive.

4.4.1 Registering New Option Tags with IANA

When registering a new SIP option, the following information MUST be provided:

- Name and description of option. The name MAY be of any length, but SHOULD be no more than twenty characters long. The name MUST consist of alphanum (See Figure 3) characters only;
- A listing of any new SIP header fields, header parameter fields or parameter values defined by this option. A SIP option MUST NOT redefine header fields or parameters defined in either RFC 2543, any standards-track extensions to RFC 2543, or other extensions registered through IANA.
- Indication of who has change control over the option (for example, IETF, ISO, ITU-T, other international standardization bodies, a consortium or a particular company or group of companies);
- A reference to a further description, if available, for example (in order of preference) an RFC, a published paper, a patent filing, a technical report, documented source code or a computer manual;

• Contact information (postal and email address).

Registrations should be sent to iana@iana.org.

This procedure has been borrowed from RTSP [4] and the RTP AVP [28].

5 Response

After receiving and interpreting a request message, the recipient responds with a SIP response message. The response message format is shown below:

Response	=	Status-Line	; Section 5.1	
		*(general-header		
		response-header		
		entity-header)		
		CRLF		
		[message-body]	; Section 8	

SIP's structure of responses is similar to [H6], but is defined explicitly here.

5.1 Status-Line

The first line of a **Response** message is the **Status-Line**, consisting of the protocol version (Section 4.3.1) followed by a numeric **Status-Code** and its associated textual phrase, with each element separated by SP characters. No CR or LF is allowed except in the final CRLF sequence.

Status-Line = SIP-version SP Status-Code SP Reason-Phrase CRLF

5.1.1 Status Codes and Reason Phrases

The Status-Code is a 3-digit integer result code that indicates the outcome of the attempt to understand and satisfy the request. The Reason-Phrase is intended to give a short textual description of the Status-Code. The Status-Code is intended for use by automata, whereas the Reason-Phrase is intended for the human user. The client is not required to examine or display the Reason-Phrase.

Status-Code	=	Informational	;Fig. 4
		Success	;Fig. 4
		Redirection	;Fig. 5
		Client-Error	;Fig. 6
		Server-Error	;Fig. 7
		Global-Failure	;Fig. 8
		extension-code	
extension-code	=	3DIGIT	
Reason-Phrase	=	* <text-utf8, cr,="" excluding="" lf=""></text-utf8,>	

ietf-sip-rfc2543bis-02.ps

Informational	=	"100"	; Trying
		"180"	; Ringing
		"181"	; Call Is Being Forwarded
		"182"	; Queued
		"183"	; Session Progress
Success	=	"200"	; OK

Figure 4: Informational and success status codes

We provide an overview of the Status-Code below, and provide full definitions in Section 7. The first digit of the Status-Code defines the class of response. The last two digits do not have any categorization role. SIP/2.0 allows 6 values for the first digit:

1xx: Informational – request received, continuing to process the request;

2xx: Success – the action was successfully received, understood, and accepted;

3xx: Redirection – further action needs to be taken in order to complete the request;

4xx: Client Error – the request contains bad syntax or cannot be fulfilled at this server;

5xx: Server Error – the server failed to fulfill an apparently valid request;

6xx: Global Failure – the request cannot be fulfilled at any server.

Figures 4 through 8 present the individual values of the numeric response codes, and an example set of corresponding reason phrases for SIP/2.0. These reason phrases are only recommended; they may be replaced by local equivalents without affecting the protocol. Note that SIP adopts many HTTP/1.1 response codes. SIP/2.0 adds response codes in the range starting at x80 to avoid conflicts with newly defined HTTP response codes, and adds a new class, 6xx, of response codes.

SIP response codes are extensible. SIP applications are not required to understand the meaning of all registered response codes, though such understanding is obviously desirable. However, applications MUST understand the class of any response code, as indicated by the first digit, and treat any unrecognized response as being equivalent to the x00 response code of that class, with the exception that an unrecognized response MUST NOT be cached. For example, if a client receives an unrecognized response code of 431, it can safely assume that there was something wrong with its request and treat the response as if it had received a 400 (Bad Request) response code. In such cases, user agents SHOULD present to the user the message body returned with the response, since that message body is likely to include human-readable information which will explain the unusual status.

6 Header Field Definitions

SIP header fields are similar to HTTP header fields in both syntax and semantics. In particular, SIP header fields follow the syntax for message-header as described in [H4.2]. The rules for extending header fields over multiple lines, and use of multiple message-header fields with the same field-name, described in [H4.2]

Redirection	=	"300"	; Multiple Choices
		"301"	; Moved Permanently
		"302"	; Moved Temporarily
		"305"	; Use Proxy
		"380"	; Alternative Service

Figure 5: Redirection status codes

Client-Error	=		; Bad Request
		"401"	; Unauthorized
		"402"	; Payment Required
		"403"	; Forbidden
	ĺ		; Not Found
	Ì	"405"	; Method Not Allowed
	Ì	"406"	; Not Acceptable
	Ì	"407"	; Proxy Authentication Required
	Ì		; Request Timeout
	İ		; Conflict
	İ		; Gone
	İ		; Length Required
	İ		; Request Entity Too Large
	İ		; Request-URI Too Large
	İ		; Unsupported Media Type
	ĺ		; Bad Extension
	ĺ		; Temporarily not available
	İ		; Call Leg/Transaction Does Not Exist
	ĺ		; Loop Detected
	ĺ		; Too Many Hops
	ĺ		; Address Incomplete
	ĺ		; Ambiguous
	ĺ		; Busy Here
			; Request Cancelled
			; Not Acceptable Here
	I		, T

Figure 6: Client error status codes

Server-Error	=	"500"	; Internal Server Error
		"501"	; Not Implemented
		"502"	; Bad Gateway
		"503"	; Service Unavailable
		"504"	; Gateway Time-out
		"505"	; SIP Version not supported

Figure 7: Server error status codes

ietf-sip-rfc2543bis-02.ps

Global-Failure = "600" ; Busy Everywhere | "603" ; Decline | "604" ; Does not exist anywhere | "606" ; Not Acceptable

Figure 8: Global failure status codes

also apply to SIP. The rules in [H4.2] regarding ordering of header fields apply to SIP, with the exception of Via fields, see below, whose order matters.

The header fields required, optional and not applicable for each method are listed in Table 4 and Table 5. The table uses "o" to indicate optional, "m" mandatory and "-" for not applicable. "Optional" means that a UA MAY include the header field in a request or response, and a UA MAY ignore the header field if present in the request or response. A "mandatory" request header field MUST be present in a request, and MUST be understood by the UAS receiving the request. A mandatory response header field MUST be present in the response, and the header field MUST be understood by the UAS preceiving the request. A mandatory response header field MUST be present in the response, and the header field MUST be understood by the UAC processing the response. "Not applicable" means for request header fields that the header field MUST NOT be present in a request. If one is placed in a request by mistake, it MUST be ignored by the UAS receiving the request. Similarly, a header field labeled "not applicable" for a response means that the UAS MUST NOT place the header in the response, and the UAC MUST ignore the header in the response. "m*" indicates a header that SHOULD be sent, but servers need to be prepared to receive requests without that header field. A "*" indicates that the header fields are needed only if message body is not empty. See sections 6.19, 6.20 and 8 for details.

The "where" column describes the request and response types with which the header field can be used. "R" refers to header fields that can be used in requests (that is, request and general header fields). "r" designates a response or general-header field as applicable to all responses, while a list of numeric values indicates the status codes with which the header field can be used. "g" and "e" designate general (Section 6.1) and entity header (Section 6.2) fields, respectively. If a header field is marked "c", it is copied from the request to the response.

The "proxy" column describes whether proxies can add comma-separated elements to headers ("c", for concatenate or comma), can modify the header ("m"), can add the header if not present ("a") or need to read the header ("r"). Headers that need to be read cannot be encrypted. Proxies MUST NOT alter any fields that are authenticated (see Section 13.2), but MAY add copies of fields that were authenticated by the UA if indicated in the table. Depending on local policy, proxies MAY inspect any non-encrypted header fields and MAY modify any non-authenticated header field, but proxies cannot rely on fields other than the ones indicated in the table to be readable or modifiable.

If authentication is used, the rules in Section 13.2 apply. Proxies SHOULD NOT re-order header fields.

Other header fields can be added as required; a server MUST ignore header fields not defined in this specification that it does not understand. A proxy MUST NOT remove or modify header fields not defined in this specification that it does not understand. A compact form of these header fields is also defined in Section 9 for use over UDP when the request has to fit into a single packet and size is an issue.

Table 6 in Appendix A lists those header fields that different client and server types MUST be able to parse.

Accept R - o o o o Accept 415 - o o o o o Accept r - - - o o o o Accept R - o o o o o o Accept-Encoding 415 - o o o o o o Accept-Language R - o o o o o o Allow R am - - o o o o Allow R o o o o o o o Allow 405 m m m m m m m Allow 405 m m m m m m m m Allow 405 m m o <th>0 0 0 0 0 0</th>	0 0 0 0 0 0
AcceptroooAccept-EncodingR-ooooAccept-Encoding415-ooooAccept-LanguageR-ooooAccept-Language415-ooooAccept-Language415-ooooAllowRoooooAllowRoooooAllowRoooooAllow200ooAllow405mm <m<m<m<m<m<m<m<m<m<m<m<m<m<m<m<m<m<m<< td=""><td>0 0 0 0</td></m<m<m<m<m<m<m<m<m<m<m<m<m<m<m<m<m<m<<>	0 0 0 0
Accept-EncodingR-ooooAccept-Encoding415-ooooAccept-LanguageR-ooooAccept-Language415-ooooAlert-InfoRamooAllowRooooooAllowRooooooAllowRooooooAllow405mmmmmAlsoR-ooooAuthorizationRoooooCall-IDgcrmmmmContactRomoContact1xxoooContact3xx-ooooContact485-ooooContact485-ooooContent-EncodingeoooooContent-Lengtherm*m*m*m*Content-Lengtherm*m*m*mContent-Typee**sssContent-Typee**sss	0 0 0
Accept-Encoding415-ooooAccept-LanguageR-ooooAlert-InfoRamooAllowRoooooAllowRoooooAllowRoooooAllow200ooAllow405mmmmmAlsoR-ooooAuthorizationRoooooAuthorizationRoooooCall-IDgcrmmmmContactRoooContact3xx-o-ooContact3xx-ooooContact485-ooooContent-EncodingeoooooContent-LanguageeoooooContent-Lengtherm*m*m*m	0 0
Accept-LanguageR-ooooAccept-Language415-oooAlert-InfoRamooAllowRoooooAllowRoooooAllow200ooAllow405mmmmmAlsoR-ooooAuthorizationRoooooAuthorizationroooooCall-IDgcrmmmmContactRoooContact1xxoooContact3xx-ooooContact485-ooooContent-EncodingeoooooContent-LanguageeoooooContent-Lengtherm*m*m*m	0
Accept-Language415-ooooAlert-InfoRamooAllowRooooooAllow200ooAllow405mmmmmAlsoR-ooooAuthorizationRoooooAuthorizationroooooCall-IDgcrmmmmCall-InfogamooContact1xxoooContact3xx-ooooContact485-ooooContact485-ooooContact9oooooContact9oooooContact9oooooContact9ooooooContent-EncodingeoooooContent-Languageerm*m*m*m*Content-Lengtherm*m*m*m*	
Alert-InfoRamo-AllowR000000Allow20000Allow405mmmmmAlsoR-0AuthorizationR00000Authorizationr0000Call-IDgcrmmmCall-Infogam00Contact1xx00Contact3xx-0-0Contact485-0-00Contact485-0-00Content-Dispositione00-00Content-Languageerm*m*m*m*Content-Lengtherm*m*m*m*	
AllowRooooooAllow200ooAllow405mmmmmAlsoR-ooAuthorizationRoooooAuthorizationroooooCall-IDgcrmmmmCall-InfogamooContactRo-mooContact1xxmooContact3xx-o-ooContact485-o-ooContact485-ooooContent-DispositioneoooooContent-Lengtherm*m*m*m*Content-Lengtherm*m*m*m*	0
Allow200ooAllow405mmmmmmAlsoR-0AuthorizationR00000Authorizationro0000AuthorizationrnmmmmCall-IDgcrmmmmmCall-Infogam00ContactR0m0Contact1xxm0Contact2xxm0Contact3xx-0-00Contact485-0-00Content-Dispositione00-00Content-Languageeo0000Content-Lengtherm*m*m*m*Content-Typee**-**	-
Allow405mmmmmmAlsoR-0AuthorizationR00000Authorizationr00000Authorizationr00000Call-IDgcrmmmmCall-Infogam00ContactR0-m0Contact1xx00Contact3xx-0-0Contact3xx-0-0Contact485-0-00Content-Dispositione00-00Content-Languagee00000Content-Lengtherm*m*m*m*Content-Typee***-**	0
AlsoR-oAuthorizationRooooooAuthorizationrooooooCall-IDgcrmmmmmCall-InfogamoooContactRomooContact1xxoooContact $3xx$ -o-moContact $3xx$ -ooooContact485-ooooContent-DispositioneoooooContent-LanguageeoooooContent-Lengtherm*m*m*m*Content-Typee***-*	0
AuthorizationRooooooAuthorizationrooooooCall-IDgcrmmmmmCall-InfogamoooContactRomoContact1xxoooContact $2xx$ moContact $3xx$ -oooContact 485 -o-ooContact485-ooooContent-DispositioneoooooContent-LanguageeoooooContent-Lengther m^* m^* m^* m^* m^*	m
AuthorizationroooooCall-IDgcrmmmmCall-InfogamooContactRomooContact1xxoooContact $1xx$ mooContact $2xx$ mooContact $3xx$ -o-ooContact 485 -ooooContent-DispositioneoooooContent-LanguageeoooooContent-Lengther m^* m^* m^* m^* m^*	-
$\begin{array}{c ccccccccccccccccccccccccccccccccccc$	0
$\begin{array}{c ccccccccccccccccccccccccccccccccccc$	0
$\begin{array}{cccccccccccccccccccccccccccccccccccc$	m
$\begin{array}{c ccccccccccccccccccccccccccccccccccc$	0
$\begin{array}{cccccccccccccccccccccccccccccccccccc$	0
$\begin{array}{cccccccccccccccccccccccccccccccccccc$	-
$\begin{array}{cccccccccccccccccccccccccccccccccccc$	0
$\begin{array}{cccccccccccccccccccccccccccccccccccc$	0
$\begin{array}{cccccccccccccccccccccccccccccccccccc$	0
Content-LanguageeoooooContent-Lengtherm*m*m*m*m*Content-Typee**-**	0
Content-Lengtherm*m*m*m*Content-Typee**-*	0
Content-Type e * * - * *	0
Content-Type e * * - * *	* m*
CSeq gc r m m m m	*
	m
Date g a o o o o	0
Encryption g r o o o o	0
Error-Info R o o o o	0
Expires g o -	0
From gc r m m m m	m
In-Reply-To R o -	-
Max-Forwards R rm o o o o	0
MIME-Version g o o o o	0
Organization g am o o	0

Table 4: Summary of header fields, A-O

6.1 General Header Fields

General header fields apply to both request and response messages. The "general-header" field names can be extended reliably only in combination with a change in the protocol version. However, new or experi-

Header field	where	proxy	ACK	BYE	CAN	INV	OPT	REG
Priority	R	а	-	-	-	0	-	-
Proxy-Authenticate	401,407		0	0	0	0	0	0
Proxy-Authorization	R	r	0	0	0	0	0	0
Proxy-Require	R	r	0	0	0	0	0	0
Record-Route	R	amr	0	0	0	0	0	0
Record-Route	2xx,401,484		0	0	0	0	0	0
Require	g	acr	0	0	0	0	0	0
Response-Key	R		-	0	0	0	0	0
Retry-After	R		-	-	-	-	-	0
Retry-After	404,413,480,486		0	0	0	0	0	0
	500,503		0	0	0	0	0	0
	600,603		0	0	0	0	0	0
Route	R	r	0	0	0	0	0	0
Server	r		0	0	0	0	0	0
Subject	R		-	-	-	0	-	-
Supported	g		-	0	0	0	0	0
Timestamp	g		0	0	0	0	0	0
То	gc(1)	r	m	m	m	m	m	m
Unsupported	R		0	0	0	0	0	0
Unsupported	420		0	0	0	0	0	0
User-Agent	g		0	0	0	0	0	0
Via	gc	acmr	m	m	m	m	m	m
Warning	r		0	0	0	0	0	0
WWW-Authenticate	R		0	0	0	0	0	0
WWW-Authenticate	401		0	0	0	0	0	0

Table 5: Summary of header fields, P–Z; (1): copied with possible addition of tag

mental header fields MAY be given the semantics of general header fields if all parties in the communication recognize them to be "general-header" fields. Unrecognized header fields are treated as "entity-header" fields.

6.2 Entity Header Fields

The "entity-header" fields define meta-information about the message-body or, if no body is present, about the resource identified by the request. The term "entity header" is an HTTP 1.1 term where the response body can contain a transformed version of the message body. The original message body is referred to as the "entity". We retain the same terminology for header fields but usually refer to the "message body" rather then the entity as the two are the same in SIP.

6.3 Request Header Fields

The "request-header" fields allow the client to pass additional information about the request, and about the client itself, to the server. These fields act as request modifiers, with semantics equivalent to the parameters

of a programming language method invocation.

The "request-header" field names can be extended reliably only in combination with a change in the protocol version. However, new or experimental header fields MAY be given the semantics of "request-header" fields if all parties in the communication recognize them to be request-header fields. Unrecognized header fields are treated as "entity-header" fields.

6.4 **Response Header Fields**

The "response-header" fields allow the server to pass additional information about the response which cannot be placed in the Status-Line. These header fields give information about the server and about further access to the resource identified by the Request-URI.

Response-header field names can be extended reliably only in combination with a change in the protocol version. However, new or experimental header fields MAY be given the semantics of "response-header" fields if all parties in the communication recognize them to be "response-header" fields. Unrecognized header fields are treated as "entity-header" fields.

6.5 Header Field Format

Header fields ("general-header", "request-header", "response-header", and "entity-header") follow the same generic header format as that given in Section 3.1 of RFC 822 [26]. Each header field consists of a name followed by a colon (":") and the field value. Field names are case-insensitive. The field value MAY be preceded by any amount of leading white space (LWS), though a single space (SP) is preferred. Header fields can be extended over multiple lines by preceding each extra line with at least one SP or horizontal tab (HT). Applications MUST follow HTTP "common form" when generating these constructs, since there might exist some implementations that fail to accept anything beyond the common forms.

message-header	=	field-name ":" [field-value] CRLF
field-name	=	token
field-value	=	*(field-content LWS)
field-content	=	<the field-value<="" making="" octets="" td="" the="" up=""></the>
		and consisting of either *TEXT-UTF8
		or combinations of token,
		separators, and quoted-string>

The relative order of header fields with different field names is not significant. Multiple header fields with the same field-name may be present in a message if and only if the entire field-value for that header field is defined as a comma-separated list (i.e., #(values)). It MUST be possible to combine the multiple header fields into one "field-name: field-value" pair, without changing the semantics of the message, by appending each subsequent field-value to the first, each separated by a comma. The order in which header fields with the same field-name are received is therefore significant to the interpretation of the combined field value, and thus a proxy MUST NOT change the order of these field values when a message is forwarded.

Unless otherwise stated, parameter names, parameter values and tokens are case-insensitive. Values expressed as quoted strings are case-sensitive.

The Contact, From and To header fields contain a URL. If the URL contains a comma, question mark or semicolon, the URL MUST be enclosed in angle brackets (< and >). Any URL parameters are contained within these brackets. If the URL is not enclosed in angle brackets, any semicolon-delimited parameters are header-parameters, not URL parameters.

ietf-sip-rfc2543bis-02.ps

6.6 Accept

The Accept header follows the syntax defined in [H14.1]. The semantics are also identical, with the exception that if no Accept header is present, the server SHOULD assume a default value of application/sdp.

As a request-header field, it is used only with those methods that take message bodies. In a 415 (Unsupported Media Type) response, it indicates which content types are acceptable in requests. In 200 (OK) responses for INVITE, it lists the content types acceptable for future requests in this call.

Example:

```
Accept: application/sdp;level=1, application/x-private, text/html
```

6.7 Accept-Encoding

The Accept-Encoding general-header field is similar to Accept, but restricts the content-codings [H3.4.1] that are acceptable in the response. See [H14.3]. The syntax of this header is defined in [H14.3]. The semantics in SIP are identical to those defined in [H14.3].

Note: An empty Accept-Encoding header field is permissible, even though the syntax in [H14.3] does not provide for it. It is equivalent to Accept-Encoding: identity, i.e., only the identity encoding, meaning no encoding, is permissible.

If no Accept-Encoding header field is present in a request, the server MUST use the "identity" encoding.

HTTP/1.1 [H14.3] states that the server SHOULD use the "identity" encoding unless it has additional information about the capabilities of the client. This is needed for backwards-compatibility with old HTTP clients and does not affect SIP.

6.8 Accept-Language

The Accept-Language general-header follows the syntax defined in [H14.4]. The rules for ordering the languages based on the q parameter apply to SIP as well. When used in SIP, the Accept-Language general-header field can be used to allow the client to indicate to the server in which language it would prefer to receive reason phrases, session descriptions or status responses carried as message bodies. A proxy MAY use this field to help select the destination for the call, for example, a human operator conversant in a language spoken by the caller.

Example:

Accept-Language: da, en-gb;q=0.8, en;q=0.7

6.9 Alert-Info

The Alert-Info header field indicates that the content indicated in the URLs should be rendered instead of ring tone. A user SHOULD be able to disable this feature selectively to prevent unauthorized disruptions.

Alert-Info = "Alert-Info" ":" # ("<" URI ">" *(";" generic-param)) generic-param = token ["=" (token | host | quoted-string)]

Example:

Alert-Info: <http://wwww.example.com/sounds/moo.wav>

6.10 Allow

The Allow header field lists the set of methods supported by the resource identified by the Request-URI. The purpose of this field is strictly to inform the recipient of valid methods associated with the resource. An Allow header field MUST be present in a 405 (Method Not Allowed) response, SHOULD be present in an OPTIONS response SHOULD be present in the 200 (OK) response to the initial INVITE for a call and MAY be present in final responses for other methods. All methods, including ACK and CANCEL, understood by the UAS are included.

The Allow header field MAY also be included in requests, to indicate the requestor's capabilities for this Call-ID.

Supplying an Allow header in responses to methods other than OPTIONS cuts down on the number of messages needed.

Allow = "Allow" ":" 1#Method

6.11 Also

The Also header is used only in BYE requests. It indicates to the receiving UA that it should initiate an INVITE request to the addresses indicated. The BYE request takes effect regardless of whether the INVITE succeeds and is responded to immediately.

This mechanism allows unsupervised call transfer.

Also = "Also" ":" 1# ((name-addr — addr-spec)

6.12 Authorization

A user agent that wishes to authenticate itself with a UAS or registrar – usually, but not necessarily, after receiving a 401 response – MAY do so by including an Authorization header field with the request. For PGP, Authorization can also protect responses. The Authorization field value consists of credentials containing the authentication information of the user agent for the realm of the resource being requested.

Section 13.2 overviews the use of the Authorization header field, and Section 15 describes the syntax and semantics when used with PGP-based authentication.

6.13 Call-ID

The Call-ID general-header field uniquely identifies a particular invitation or all registrations of a particular client. Note that a single multimedia conference can give rise to several calls with different Call-IDs, e.g., if a user invites a single individual several times to the same (long-running) conference.

For an INVITE request, a callee user agent server SHOULD NOT alert the user if the user has responded previously to the Call-ID in the INVITE request. If the user is already a member of the conference and the conference parameters contained in the session description have not changed, a callee user agent server

MAY silently accept the call, regardless of the Call-ID. An invitation for an existing Call-ID or session can change the parameters of the conference. A client application MAY decide to simply indicate to the user that the conference parameters have been changed and accept the invitation automatically or it MAY require user confirmation.

A user may be invited to the same conference or call using several different Call-IDs. If desired, the client MAY use identifiers within the session description to detect this duplication. For example, SDP contains a session id and version number in the origin (0) field.

The REGISTER and OPTIONS methods use the Call-ID value (in addition to the CSeq value) to unambiguously match requests and responses. All REGISTER requests issued by a single client SHOULD use the same Call-ID, at least within the same boot cycle. For these requests, it makes no difference whether the Call-ID value matches an existing call or not.

Since the Call-ID is generated by and for SIP, there is no reason to deal with the complexity of URL-encoding and case-ignoring string comparison.

callid = token ["@" token] Call-ID = ("Call-ID" | "i") ":" callid

The callid MUST be a globally unique identifier and MUST NOT be reused for later calls. Use of cryptographically random identifiers [29] is RECOMMENDED. Implementations MAY use the form "localid@host". Call-IDs are case-sensitive and are simply compared byte-by-byte.

Using cryptographically random identifiers provides some protection against session hijacking. Call-ID, To and From are needed to identify a *call leg*. The distinction between call and call leg matters in calls with third-party control.

For systems which have tight bandwidth constraints, many of the mandatory SIP headers have a compact form, as discussed in Section 9. These are alternate names for the headers which occupy less space in the message. In the case of Call-ID, the compact form is i.

For example, both of the following are valid:

```
Call-ID: f81d4fae-7dec-11d0-a765-00a0c91e6bf6@foo.bar.com
```

or

i:f81d4fae-7dec-11d0-a765-00a0c91e6bf6@foo.bar.com

6.14 Call-Info

The Call-Info general header field provides additional information about the caller or callee, depending on whether it is found in a request or response. The purpose of the URI is described by the "purpose" parameter. "icon" designates an image suitable as an iconic representation of the caller or callee; "info" describes the caller or callee in general, e.g., through a web page; "card" provides a business card (e.g., in vCard [30] or LDIF [31] formats).

Call-Info = "Call-Info" ":" # ("<" URI ">" *(";" info-param)) info-param = "purpose" "=" ("icon" | "info" | "card" | token) | generic-param ietf-sip-rfc2543bis-02.ps

Example:

6.15 Contact

The Contact general-header field can appear in INVITE, OPTIONS, ACK, and REGISTER requests, and in 1xx, 2xx, 3xx, and 485 responses. In general, it provides a URL where the user can be reached for further communications.

In some of the cases below, the client uses information from the Contact header field in Request-URI of future requests. In these cases, the client copies all but the "method-param" and "header" elements of the addr-spec part of the Contact header field into the Request-URI of the request. It uses the "header" parameters to create headers for the request, replacing any default headers normally used. Unless the client is configured to use a default proxy for all outgoing requests, it then directs the request to the address and port specified by the "maddr" and "port" parameters, using the transport protocol given in the "transport" parameter. If "maddr" is a multicast address, the value of "ttl" is used as the time-to-live value.

INVITE, OPTIONS and ACK requests: INVITE requests MUST and ACK requests MAY contain Contact headers indicating from which location the request is originating. The URL in the Contact header field is then used by subsequent requests from the callee. For OPTIONS, Contact provides a hint where future SIP requests can be sent or the user can be contacted via non-SIP means.

This allows the callee to send future requests, such as BYE, directly to the caller instead of through a series of proxies. The Via header is not sufficient since the desired address may be that of a proxy.

- **INVITE 1xx responses:** A UAS sending a provisional response (1xx) MAY insert a Contact response header. It has the same semantics in a 1xx response as a 2xx INVITE response. Note that CANCEL requests MUST NOT be sent to that address, but rather follow the same path as the original request.
- **INVITE and OPTIONS 2xx responses:** A user agent server sending a definitive, positive response (2xx) MUST insert a Contact response header field indicating the SIP address under which it is reachable most directly for future SIP requests, such as ACK, within the same Call-ID. The Contact header field contains the address of the server itself or that of a proxy, e.g., if the host is behind a firewall. The value of this Contact header is copied into the Request-URI of subsequent requests for this call if the response did not also contain a Record-Route header. If the response also contains a Record-Route header field, the address in the Contact header field is added as the last item in the Route header field. See Section 6.35 for details.

If a UA supports both UDP and TCP, it SHOULD NOT indicate a transport parameter in the URI.

The **Contact** value SHOULD NOT be cached across calls, as it may not represent the most desirable location for a particular destination address.

REGISTER requests and responses: See Section 4.2.6.

- **3xx and 485 responses:** The Contact response-header field can be used with a 3xx or 485 (Ambiguous) response codes to indicate one or more alternate addresses to try. It can appear in responses to BYE, INVITE and OPTIONS methods. The Contact header field contains URIs giving the new locations or user names to try, or may simply specify additional transport parameters. A 300 (Multiple Choices), 301 (Moved Permanently), 302 (Moved Temporarily) or 485 (Ambiguous) response SHOULD contain a Contact field containing URIs of new addresses to be tried. A 301 or 302 response may also give the same location and username that was being tried but specify additional transport parameters such as a different server or multicast address to try or a change of SIP transport from UDP to TCP or vice versa. The client copies information from the Contact header field into the Request-URI as described above.
- **4xx, 5xx and 6xx responses:** The **Contact** response-header field can be used with a 4xx, 5xx or 6xx response to indicate the location where additional information about the error can be found.

Note that the **Contact** header field MAY also refer to a different entity than the one originally called. For example, a SIP call connected to GSTN gateway may need to deliver a special information announcement such as "The number you have dialed has been changed."

A Contact response header field can contain any suitable URI indicating where the called party can be reached, not limited to SIP URLs. For example, it could contain URL's for phones, fax, or irc (if they were defined) or a mailto: (RFC 2368, [32]) URL.

The following parameters are defined. Additional parameters may be defined in other specifications.

- **q:** The "qvalue" indicates the relative preference among the locations given. "qvalue" values are decimal numbers from 0 to 1, with higher values indicating higher preference. The default value is 0.5.
- **action:** The "action" parameter is used only when registering with the REGISTER request. It indicates whether the client wishes that the server proxy or redirect future requests intended for the client. If this parameter is not specified the action taken depends on server configuration. In its response, the registrar SHOULD indicate the mode used. This parameter is ignored for other requests.
- **expires:** The "expires" parameter indicates how long the URI is valid. The parameter is either a number indicating seconds or a quoted string containing a SIP-date. If this parameter is not provided, the value of the Expires header field determines how long the URI is valid. Implementations MAY treat values larger than 2**32-1 (4294967295 seconds or 136 years) as equivalent to 2**32-1.

Contact =	("Contact" "m") ":"				
	("*" (1# ((name-addr addr-spec)				
	*(";" contact-params))))				
name-addr =	[display-name] "<" addr-spec	">"			
addr-spec =	SIP-URL URI				
display-name =	*token quoted-string				
contact-params	= "q" "="	qvalue			
	"action" "="	"proxy" "redirect"			
	"expires" "="	delta-seconds <"> SIP-date <">			
	contact-extension				
contact-extension	= generic-param				
qvalue	= ("0" ["." 0*3DIGIT])				
	("1"["." 0*3("0")])				

Even if the "display-name" is empty, the "name-addr" form MUST be used if the "addr-spec" contains a comma, semicolon or question mark. Note that there may or may not be LWS between the displayname and the "<".

The Contact header field fulfills functionality similar to the Location header field in HTTP. However, the HTTP header only allows one address, unquoted. Since URIs can contain commas and semicolons as reserved characters, they can be mistaken for header or parameter delimiters, respectively. The current syntax corresponds to that for the To and From header, which also allows the use of display names.

Example:

```
Contact: "Mr. Watson" <sip:watson@worcester.bell-telephone.com>
;q=0.7; expires=3600,
    "Mr. Watson" <mailto:watson@bell-telephone.com> ;q=0.1
```

6.16 Content-Disposition

Content-Disposition	=	"Content-Disposition" ":"
		disposition-type *(";" disposition-param)
disposition-type	=	"render" "session" "icon" "alert"
		disp-extension-token
disposition-param	=	"handling" "="
		("optional" "required" other-handling)
		generic-param
other-handling	=	token
disp-extension-token	=	token

The Content-Disposition header field describes how the message body or, in the case of multipart messages, a message body part is to be interpreted by the UAC or UAS. The SIP header extends the MIME Content-Type (RFC 1806 [33]).

The value "session" indicates that the body part describes a session, for either calls or early (pre-call) media. The value "render" indicates that the body part should be displayed or otherwise rendered to the user. For backward-compatibility, if the Content-Disposition header is not missing, bodies of Content-Type application/sdp imply the disposition "session", while other content types imply "render".

The disposition type "icon" indicates that the body part contains an image suitable as an iconic representation of the caller or callee. The value "alert" indicates that the body part contains information, such as an audio clip, that should be rendered instead of ring tone.

The handling parameter, handling-parm, describes how the UAS should react if it receives a message body whose content type or disposition type it does not understand. If the parameter has the value "optional", the UAS MUST ignore the message body; if it has the value "required", the UAS MUST return 415 (Unsupported Media Type). If the handling parameter is missing, the value "required" is to be assumed.

If this header field is missing, the MIME type determines the default content disposition. If there is none, "render" is assumed.

6.17 Content-Encoding

Content-Encoding = ("Content-Encoding" | "e") ":" 1#content-coding

The Content-Encoding entity-header field is used as a modifier to the "media-type". When present, its value indicates what additional content codings have been applied to the entity-body, and thus what decoding mechanisms MUST be applied in order to obtain the media-type referenced by the Content-Type header field. Content-Encoding is primarily used to allow a body to be compressed without losing the identity of its underlying media type.

If multiple encodings have been applied to an entity, the content codings MUST be listed in the order in which they were applied.

All content-coding values are case-insensitive. The Internet Assigned Numbers Authority (IANA) acts as a registry for content-coding value tokens. See [H3.5] for a definition of the syntax for content-coding.

Clients MAY apply content encodings to the body in requests. If the server is not capable of decoding the body, or does not recognize any of the content-coding values, it MUST send a 415 "Unsupported Media Type" response, listing acceptable encodings in the Accept-Encoding header. A server MAY apply content encodings to the bodies in responses. The server MUST only use encodings listed in the Accept-Encoding header in the request.

6.18 Content-Language

See [H14.12].

6.19 Content-Length

The **Content-Length** entity-header field indicates the size of the message-body, in decimal number of octets, sent to the recipient.

```
Content-Length = ("Content-Length" | "I") ":" 1*DIGIT
```

An example is

Content-Length: 3495

Applications SHOULD use this field to indicate the size of the message-body to be transferred, regardless of the media type of the entity. (The size of the message-body does *not* include the CRLF separating headers and body.) Any Content-Length greater than or equal to zero is a valid value. If no body is present in a message, then the Content-Length header field MUST be set to zero. If a server receives a datagram request without Content-Length, it MUST assume that the request encompasses the remainder of the packet. If a server receives a datagram request with a Content-Length, but the value differs from the size of the body sent in the request, the server SHOULD return a 400 (Bad Request) response.

If a response does not contain a **Content-Length**, the client assumes that it encompasses the remainder of the datagram packet or the data until the stream connection is closed, as applicable. Section 8 describes how to determine the length of the message body.

The ability to omit Content-Length simplifies the creation of cgi-like scripts that dynamically generate responses.

ietf-sip-rfc2543bis-02.ps

6.20 Content-Type

The Content-Type entity-header field indicates the media type of the message-body sent to the recipient. The "media-type" element is defined in [H3.7]. The Content-Type header field is ignored if the message body is empty.

Content-Type = ("Content-Type" | "c") ":" media-type

Examples of this header field are

```
Content-Type: application/sdp
Content-Type: text/html; charset=ISO-8859-4
```

6.21 CSeq

L

Clients MUST add the CSeq (command sequence) general-header field to every request. A CSeq header field in a request contains the request method and a single decimal sequence number chosen by the requesting client, unique within a single call leg. The sequence number MUST be expressible as a 32-bit unsigned integer. The initial value of the sequence number is arbitrary, but MUST be less than 2**31. Consecutive requests that differ in request method, headers or body, but have the same Call-ID MUST contain strictly monotonically increasing and contiguous sequence number; sequence numbers do not wrap around. Retransmissions of the same request carry the same sequence number, but an INVITE with a different message body or different header fields (a "re-invitation") acquires a new, higher sequence number. A server MUST echo the CSeq value from the request in its response. If the Method value is missing in the received CSeq header field, the server fills it in appropriately.

The ACK and CANCEL requests MUST contain the same CSeq value as the INVITE request that it refers to, while a BYE request cancelling an invitation MUST have a higher sequence number. A BYE request with a CSeq that is not higher should cause a 400 response to be generated.

A user agent server MUST remember the highest sequence number for any INVITE request with the same Call-ID value. The server MUST respond to, and then discard, any INVITE request with a lower sequence number.

All requests spawned in a parallel search have the same CSeq value as the request triggering the parallel search.

CSeq = "CSeq" ":" 1*DIGIT Method

Strictly speaking, CSeq header fields are needed for any SIP request that can be cancelled by a BYE or CAN-CEL request or where a client can issue several requests for the same Call-ID in close succession. Without a sequence number, the response to an INVITE could be mistaken for the response to the cancellation (BYE or CAN-CEL). Also, if the network duplicates packets or if an ACK is delayed until the server has sent an additional response, the client could interpret an old response as the response to a re-invitation issued shortly thereafter. Using CSeq also makes it easy for the server to distinguish different versions of an invitation, without comparing the message body.

The Method value allows the client to distinguish the response to an INVITE request from that of a CANCEL response. CANCEL requests can be generated by proxies; if they were to increase the sequence number, it might conflict with a later request issued by the user agent for the same call.

With a length of 32 bits, a server could generate, within a single call, one request a second for about 136 years before needing to wrap around. The initial value of the sequence number is chosen so that subsequent requests within the same call will not wrap around. A non-zero initial value allows to use a time-based initial sequence

number, if the client desires. A client could, for example, choose the 31 most significant bits of a 32-bit second clock as an initial sequence number.

Forked requests MUST have the same CSeq as there would be ambiguity otherwise between these forked requests and later BYE issued by the client user agent.

Example:

CSeq: 4711 INVITE

6.22 Date

Date is a general-header field. Its syntax is:

```
Date = "Date" ":" SIP-date
SIP-date = rfc1123-date
```

See [H14.18] for a definition of rfc1123-date. Note that unlike HTTP/1.1, SIP only supports the most recent RFC 1123 [34] formatting for dates. As in [H3.3], SIP restricts the timezone in SIP-date to "GMT", while RFC 1123 allows any timezone.

The consistent use of GMT between Date, Expires and Retry-After headers allows implementation of simple clients that do not have a notion of absolute time.

Note that rfc1123-date is case-sensitive.

The Date header field reflects the time when the request or response is first sent. Thus, retransmissions have the same Date header field value as the original.

Registrars MUST include this header in REGISTER responses if they use absolute expiration times and SHOULD include it for all responses.

The Date header field can be used by simple end systems without a battery-backed clock to acquire a notion of current time. However, in its GMT-form, it requires clients to know their offset from GMT.

6.23 Encryption

The Encryption general-header field specifies that the content has been encrypted. Section 13 describes the overall SIP security architecture and algorithms. This header field is intended for end-to-end encryption of requests and responses. Requests are encrypted based on the public key belonging to the entity named in the To header field. Responses are encrypted based on the public key conveyed in the Response-Key header field. Note that the public keys themselves may not be used for the encryption. This depends on the particular algorithms used.

For any encrypted message, at least the message body and possibly other message header fields are encrypted. An application receiving a request or response containing an Encryption header field decrypts the body and then concatenates the plaintext to the request line and headers of the original message. Message headers in the decrypted part completely replace those with the same field name in the plaintext part. (Note: If only the body of the message is to be encrypted, the body has to be prefixed with CRLF to allow proper concatenation.) Note that the request method and Request-URI cannot be encrypted.

Encryption only provides privacy; the recipient has no guarantee that the request or response came from the party listed in the From message header, only that the sender used the recipient's public key. However, proxies will not be able to modify the request or response.

ietf-sip-rfc2543bis-02.ps

November 24, 2000

Encryption	=	"Encryption" ":" encryption-scheme 1*SP #encryption-params
encryption-scheme	=	token
encryption-params	=	generic-param

The token indicates the form of encryption used; it is described in Section 13.

The example in Figure 9 shows a message encrypted with ASCII-armored PGP that was generated by applying "pgp -ea" to the payload to be encrypted.

```
INVITE sip:watson@boston.bell-telephone.com SIP/2.0
Via: SIP/2.0/UDP 169.130.12.5
From: <sip:a.g.bell@bell-telephone.com>
To: T. A. Watson <sip:watson@bell-telephone.com>
Call-ID: 187602141351@worcester.bell-telephone.com
Cseq: 1 INVITE
Content-Length: 829
Encryption: PGP version=2.6.2,encoding=ascii
```

hQEMAxkp5GPd+j5xAQf/ZDIfGD/PDOM1wayvwdQAKgGgjmZWe+MTy9NEX8025Red h0/pyrd/+DV5C2BYs7yzSOSXajlC/tTK/4do6rtjhP8QA3vbDdVdaFciwEVAcuXs ODx1NAVqyDi1RqFC28BJIvQ5KfEkPuACKTK7W1RSBc7vNPEA3nyqZGBTwhxRSbIR RuFEsHSVojdCam4htcqxGnFwD9sksqs6LIyCFaiTAhWtwcCaN437G7mUYzy2KLcA zPVGq1VQg83b99zPzIxRd1Z+K7+bAnu8Rtu+ohOCMLV3TPXbyp+err1YiThCZHIu X9dOVj3CMjCP66RSHa/ea0wYTRRNYA/G+kdP8DSUcqYAAAE/hZPX6nFIqk7AVnf6 IpWHUPTe1NUJpzUp5Ou+q/5P7ZAsn+cSAuF2YWtVjCf+SQmBR13p2EYYWHox1A2/ GgKADYe4M3JSwOtqwU8zUJF3FIfk7vsxmSqtUQrRQaiIhqNyG7KxJt4YjWnEjF5E WUIPhvyGFMJaeQXIyGRYZAYvKKklyAJcm29zLACxU5a1X4M251HQd9FR9Zmq6Jed wbWvia6cAIfsv1Z9JGocmQYF7pcuz5pnczqP+/yvRqFJtDGD/v3s++G2R+ViVYJO z/lxGUZaM4IWBCf+4DUjNanZM0oxAE28NjaIZ0rr1dDQmO8V9FtPKdHxkqA5iJP+ 6vGOFti1Ak4kmEz0vM/Nsv7kkubTFhR1050iJIGr9S1Uhen1Zv916RuXsOY/EwH2 z8X9N4MhMyXEVuC9rt8/AUhmVQ== =bOW+

Figure 9: PGP Encryption Example

Since proxies can base their forwarding decision on any combination of SIP header fields, there is no guarantee that an encrypted request "hiding" header fields will reach the same destination as an otherwise identical un-encrypted request.

6.24 Error-Info

The Error-Info response header provides a pointer to additional information about the error status response. This header field is only contained in 3xx, 4xx, 5xx and 6xx responses.

Error-Info = "Error-Info" ":" # ("<" URI ">" *(";" generic-param))

6.25 Expires

The Expires entity-header field gives the date and time after which the message content expires.

This header field is currently defined only for the REGISTER and INVITE methods. For REGISTER, it is a request and response-header field. In a REGISTER request, the client indicates how long it wishes the registration to be valid. In the response, the server indicates the earliest expiration time of all registrations. The server MAY choose a shorter time interval than that requested by the client, but SHOULD NOT choose a longer one. If a registration updates an existing registration, the Expires value of the most recent registration is used, even if it is shorter than the earlier registration.

For INVITE requests, it is a request and response-header field. In a request, the caller can limit the validity of an invitation, for example, if a client wants to limit the time duration of a search or a conference invitation. A user interface MAY take this as a hint to leave the invitation window on the screen even if the user is not currently at the workstation. This also limits the duration of a search. If the request expires before the search completes, the proxy returns a 408 (Request Timeout) status. In a 302 (Moved Temporarily) response, a server can advise the client of the maximal duration of the redirection.

Note that the expiration time does *not* affect the duration of the actual session that may result from the invitation. Session description protocols may offer the ability to express time limits on the session duration, however.

The value of this field can be either a SIP-date or an integer number of seconds (in decimal), measured from the receipt of the request. The latter approach is preferable for short durations, as it does not depend on clients and servers sharing a synchronized clock. Implementations MAY treat values larger than 2**32-1 (4294967295 or 136 years) as equivalent to 2**32-1.

Expires = "Expires" ":" (SIP-date | delta-seconds)

Two examples of its use are

Expires: Thu, 01 Dec 1994 16:00:00 GMT Expires: 5

6.26 From

Requests and responses MUST contain a From general-header field, indicating the initiator of the request. (Note that this may be different from the initiator of the call leg. Requests sent by the callee to the caller use the callee's address in the From header field.) The From field MAY contain the "tag" parameter. The server copies the From header field from the request to the response. The optional "display-name" is meant to be rendered by a human-user interface. A system SHOULD use the display name "Anonymous" if the identity of the client is to remain hidden.

The SIP-URL MUST NOT contain the "transport-param", "maddr-param", "ttl-param", or "headers" elements. A server that receives a SIP-URL with these elements ignores them.

Even if the "display-name" is empty, the "name-addr" form MUST be used if the "addr-spec" contains a comma, question mark, or semicolon. Syntax issues are discussed in Section 6.5.

From	=	("From" "f") ":" (name-addr addr-spec)
		*(";" from-param)
from-param	=	tag-param generic-param
tag-param	=	"tag" "=" token

Examples:

```
From: "A. G. Bell" <sip:agb@bell-telephone.com> ;tag=a48s
From: sip:+12125551212@server.phone2net.com
From: Anonymous <sip:c8oqz84zk7z@privacy.org>
```

The "tag" MAY appear in the From field of a request. It MUST be present when it is possible that two instances of a user sharing a SIP address can make call invitations with the same Call-ID.

The "tag" value MUST be globally unique and cryptographically random with at least 32 bits of randomness. The UA SHOULD use different tags for From and To header fields, but use the same pair of tags at least within the same Call-ID. It is RECOMMENDED to maintain the same tag pair across calls and instances of the UA application.

Maintaining the same tag pair allow restarting of a user agent within interrupting existing calls. Using different tag values for From and To header fields simplifies users calling themselves.

For the purpose of identifying call legs, two From or To header fields are equal if and only if:

- The addr-spec component is equal, according to the rules in Section 2.1.
- Any "tag" and "generic-param" parameters are equal, compared according to the case-sensitivity rules in Section 6. Only parameters that appear in both header fields are compared.

Call-ID, To and From are needed to identify a *call leg*. The distinction between call and call leg matters in calls with multiple responses to a forked request. The format is similar to the equivalent RFC 822 [26] header, but with a URI instead of just an email address.

6.27 In-Reply-To

The In-Reply-To request header field enumerates the call-IDs that this call references or returns.

This allows automatic call distribution systems to route return calls to the originator of the first call and allows callees to filter calls, so that only calls that return calls they have originated will be accepted. This field is not a substitute for request authentication.

In-Reply-To = "In-Reply-To" ":" 1# callid

Example:

In-Reply-To: 70710@saturn.bell-tel.com, 17320@saturn.bell-tel.com

6.28 Max-Forwards

The Max-Forwards request-header field may be used with any SIP method to limit the number of proxies or gateways that can forward the request to the next downstream server. This can also be useful when the client is attempting to trace a request chain which appears to be failing or looping in mid-chain.

Max-Forwards = "Max-Forwards" ":" 1*DIGIT

The Max-Forwards value is a decimal integer indicating the remaining number of times this request message is allowed to be forwarded.

Each proxy or gateway recipient of a request containing a Max-Forwards header field MUST check and update its value prior to forwarding the request. If the received value is zero (0), the recipient MUST NOT forward the request and returns 483 (Too many hops). Instead, a server MAY act as a final recipient for OPTIONS requests. It is RECOMMENDED that the server include Supported, Server and Allow header fields in the response.

If the received Max-Forwards value is greater than zero, then the forwarded message MUST contain an updated Max-Forwards field with a value decremented by one (1).

Example:

Max-Forwards: 6

6.29 MIME-Version

See [H19.4.1].

6.30 Organization

The **Organization** general-header field conveys the name of the organization to which the entity issuing the request or response belongs. It MAY also be inserted by proxies at the boundary of an organization.

The field MAY be used by client software to filter calls.

Organization = "Organization" ":" TEXT-UTF8-TRIM

6.31 **Priority**

The Priority request-header field indicates the urgency of the request as perceived by the client.

Priority	=	"Priority" ":" priority-value
priority-value	=	"emergency" "urgent" "normal"
		"non-urgent" other-priority
other-priority	=	token

It is RECOMMENDED that the value of "emergency" only be used when life, limb or property are in imminent danger.

Examples:

Subject: A tornado is heading our way! Priority: emergency Subject: Weekend plans Priority: non-urgent

These are the values of RFC 2076 [35], with the addition of "emergency".

I

6.32 Proxy-Authenticate

The Proxy-Authenticate response-header field MUST be included as part of a 407 (Proxy Authentication Required) response. It may also occur in a 401 (Unauthorized) response if the request was forked. The field value consists of a challenge that indicates the authentication scheme and parameters applicable to the proxy for this Request-URI.

Unlike its usage within HTTP, the Proxy-Authenticate header MUST be passed upstream in the response to the UAC. In SIP, only UAC's can authenticate themselves to proxies.

The syntax for this header is defined in [H14.33]. See 14 for further details on its usage.

A client SHOULD cache the credentials used for a particular proxy server and realm for the next request to that server. Credentials are, in general, valid for a specific value of the Request-URI at a particular proxy server. If a client contacts a proxy server that has required authentication in the past, but the client does not have credentials for the particular Request-URI, it MAY attempt to use the most-recently used credential. The server responds with 401 (Unauthorized) if the client guessed wrong.

This suggested caching behavior is motivated by proxies restricting phone calls to authenticated users. It seems likely that in most cases, all destinations require the same password. Note that end-to-end authentication is likely to be destination-specific.

6.33 Proxy-Authorization

The Proxy-Authorization request-header field allows the client to identify itself (or its user) to a proxy which requires authentication. The Proxy-Authorization field value consists of credentials containing the authentication information of the user agent for the proxy and/or realm of the resource being requested.

Unlike Authorization, the Proxy-Authorization header field applies only to the next outbound proxy that demanded authentication using the Proxy- Authenticate field. When multiple proxies are used in a chain, the Proxy-Authorization header field is consumed by the first outbound proxy that was expecting to receive credentials. A proxy MAY relay the credentials from the client request to the next proxy if that is the mechanism by which the proxies cooperatively authenticate a given request.

See [H14.34] for a definition of the syntax, and section 14 for a discussion of its usage.

6.34 Proxy-Require

The Proxy-Require header field is used to indicate proxy-sensitive features that MUST be supported by the proxy. Any Proxy-Require header field features that are not supported by the proxy MUST be negatively acknowledged by the proxy to the client if not supported. Proxy servers treat this field identically to the Require field.

See Section 6.36 for more details on the mechanics of this message and a usage example.

Proxy-Require = "Proxy-Require" ":" 1#option-tag

6.35 Record-Route

6.35.1 Operation

The Record-Route request and response header field is added to a request by any proxy that insists on being in the path of subsequent requests for the same call leg. A proxy SHOULD add it to any request for

robustness, but a request route, once established, persists until the end of the call leg, regardless of whether the **Record-Route** header is present in subsequent requests.

The Record-Route header field contains a globally reachable SIP-URI that identifies the proxy server, including an address parameter (maddr) that identifies its location. Each such proxy server adds the Request-URI of the incoming request to the *beginning* of the list. Requests between both user agents involved in the call leg, in either direction, traverse this route.

Some proxies, such as those controlling firewalls or in an automatic call distribution (ACD) system, need to maintain call state and thus need to receive any BYE, re-INVITE and ACK packets for the call. Note that proxy servers have to add Record-Route headers to each request as long as they want to be "visited" by the next request for the call leg.

Proxies MUST include an maddr parameter in the URI in the Record-Route header, but MUST NOT include a transport parameter. If the Request-URI did not contain a port number and the server port number differs from the default, the proxy MUST add a port number to the hostport portion of the Request-URI.

If it is important that all requests go to the same host, server administrators are advised to be careful in selecting the appropriate name or address to ensure that name resolution does indeed resolve to the same host. For example, a domain name having an SRV record may resolve to a different network addresses on each attempt. Inclusion of, say, a TCP transport parameter may prevent a UA that supports only UDP but reached the proxy inserting the **Record-Route** via another proxy from reaching this proxy.

The UAS copies the Record-Route request header field unchanged into the response. (Record-Route is only relevant for 2xx responses and responses where the server can expect the client to retry for the same Call-Id, as in 401 (Unauthorized) or 484 (Address Incomplete).)

6.35.2 Construction of Route Header

Once a proxy *P* inserts a **Record-Route** header in a request from UA *A* to UA *B*, *all* subsequent requests from *A* to *B* and from *B* to *A* visit *P*.

A UA builds the Route header field for subsequent requests from the Record-Route header fields received in either a response or a request.

If a UAC finds a Record-Route header in a final response, it copies it, including all parameters, into Route header fields of all subsequent requests within the same call leg, *reversing* the order of fields, so that the first entry is the server closest to the UAC. If the response contained a Contact header field, the user agent adds its content as the last Route header.

If a UAS finds a Record-Route header in a request, it copies the Record-Route maddr parameters as well as other Record-Route parameters and any port value, maintaining their ordering, to the Route header field of future requests issued as a UAC. Since the URIs contained in the Record-Route header fields are not useful for the reverse request path, the UA fills all other components of the Route name-addr value with the name-addr value found in the Contact or the From header field. The latter is used only if there is no Contact header field. All URI parameters in the Contact or From header field are copied.

If the request featured a Contact header field, the Contact header value is appended to the Route header list.

6.35.3 Request Destination

Unless this would cause a loop, any client, including the UAC, SHOULD send the next request for this call leg to the first Request-URI in the Route request header field. A client MAY forward the request to a

designated proxy instead, for example, if it lacks DNS resolution capability. If a client uses the first Route entry to route the request, it removes it.

6.35.4 Syntax

The **Record-Route** header field has the following syntax:

Record-Route	=	"Record-Route" ":" 1# (name-addr *(";" rr-param))
rr-param	=	generic-param

Proxy servers MUST include their address in a "maddr" URL parameter to ensure that subsequent requests are guaranteed to reach exactly the same server.

6.35.5 Example

Example for a request where the proxy servers ieee.org and bell-telephone.com, in that order, insist on being part of subsequent request paths:

6.36 Require

The **Require** general-header field is used by clients to tell user agent servers about options that the client expects the server to support in order to properly process the request. If a server does not understand the option, it MUST respond by returning status code 420 (Bad Extension) and list those options it does not understand in the Unsupported header.

Require = "Require" ":" 1#option-tag

Example:

```
C->S: INVITE sip:watson@bell-telephone.com SIP/2.0
Require: com.example.billing
Payment: sheep_skins, conch_shells
```

```
S->C: SIP/2.0 420 Bad Extension
Unsupported: com.example.billing
```

This is to make sure that the client-server interaction will proceed without delay when all options are understood by both sides, and only slow down if options are not understood (as in the example above). For a well-matched client-server pair, the interaction proceeds quickly, saving a round-trip often required by negotiation mechanisms. In addition, it also removes ambiguity when the client requires features that the server does not understand. Some features, such as call handling fields, are only of interest to end systems.

Proxy and redirect servers MUST ignore features that are not understood. If a particular extension requires that intermediate devices support it, the extension MUST be tagged in the **Proxy-Require** field as well (see Section 6.34).

ietf-sip-rfc2543bis-02.ps

6.37 Response-Key

The **Response-Key** request-header field can be used by a client to request the key that the called user agent SHOULD use to encrypt the response with. The syntax is:

Response-Key = "Response-Key" ":" key-scheme 1*SP #key-param key-scheme = token key-param = generic-param

The "key-scheme" gives the type of encryption to be used for the response. Section 13 describes security schemes.

If the client insists that the server return an encrypted response, it includes a

Require: org.ietf.sip.encrypt-response

header field in its request. If the server cannot encrypt for whatever reason, it MUST follow normal Require header field procedures and return a 420 (Bad Extension) response. If this Require header field is not present, a server SHOULD still encrypt if it can.

6.38 Retry-After

The Retry-After response-header field can be used with a 503 (Service Unavailable) response to indicate how long the service is expected to be unavailable to the requesting client and with a 404 (Not Found), 600 (Busy), or 603 (Decline) response to indicate when the called party anticipates being available again. The value of this field can be either an SIP-date or an integer number of seconds (in decimal) after the time of the response.

A REGISTER request MAY include this header field when deleting registrations with "Contact: * ;expires: 0". The Retry-After value then indicates when the user might again be reachable. The registrar MAY then include this information in responses to future calls.

An optional comment can be used to indicate additional information about the time of callback. An optional "duration" parameter indicates how long the called party will be reachable starting at the initial time of availability. If no duration parameter is given, the service is assumed to be available indefinitely.

Retry-After = "Retry-After" ":" (SIP-date | delta-seconds) [comment] *(";" retry-param) retry-param = "duration" "=" delta-seconds generic-param

Examples of its use are

```
Retry-After: Mon, 21 Jul 1997 18:48:34 GMT (I'm in a meeting)
Retry-After: Mon, 01 Jan 9999 00:00:00 GMT
  (Dear John: Don't call me back, ever)
Retry-After: Fri, 26 Sep 1997 21:00:00 GMT;duration=3600
Retry-After: 120
```

In the third example, the callee is reachable for one hour starting at 21:00 GMT. In the last example, the delay is 2 minutes.

ietf-sip-rfc2543bis-02.ps

6.39 Route

The Route request-header field determines the route taken by a request. Each host removes the *first* entry and then proxies the request to the host listed in that entry, also using it as the Request-URI. The operation is described in more detail in Section 6.35.

The Route header field has the following syntax:

Route = "Route" ":" 1# (name-addr *(";" rr-param))

6.40 Server

The **Server** response-header field contains information about the software used by the user agent server to handle the request. The syntax for this field is defined in [H14.38].

6.41 Subject

This header field provides a summary or indicates the nature of the call, allowing call filtering without having to parse the session description. (Note that the session description does not have to use the same subject indication as the invitation.)

Subject = ("Subject" | "s") ":" TEXT-UTF8-TRIM

Example:

Subject: Tune in - they are talking about your work!

6.42 Supported

The Supported general-header field enumerates all the capabilities of the client or server. This header field sHOULD be included in all requests (except ACK) and in all responses.

Including the header field in all responses greatly simplifies the use of extensions for call control in subsequent transactions with the same server.

Syntax:

Supported = ("Supported" | "k") ":" 1#option-tag

6.43 Timestamp

The Timestamp general-header field describes when the client sent the request to the server. The value of the timestamp is of significance only to the client and it MAY use any timescale. The server MUST echo the exact same value and MAY, if it has accurate information about this, add a floating point number indicating the number of seconds that have elapsed since it has received the request. The timestamp is used by the client to compute the round-trip time to the server so that it can adjust the timeout value for retransmissions.

Timestamp = "Timestamp" ":" *(DIGIT) ["." *(DIGIT)] [delay] delay = *(DIGIT) ["." *(DIGIT)]

Note that there MUST NOT be any LWS between a DIGIT and the decimal point.

ietf-sip-rfc2543bis-02.ps

6.44 To

The To general-header field specifies the "logical" recipient of the request.

To = ("To" | "t") ":" (name-addr | addr-spec) *(";" to-param) to-param = tag-param | generic-param

Requests and responses MUST contain a To general-header field, indicating the desired recipient of the request. The optional "display-name" is meant to be rendered by a human-user interface. The UAS or redirect server copies the To header field into its response, and MUST add a "tag" parameter.

If there was more than one Via header field, the request was handled by at least one proxy server. Since the receiver cannot know whether any of the proxy servers forked the request, it is safest to assume that they might have.

The SIP-URL MUST NOT contain the "transport-param", "maddr-param", "ttl-param", or "headers" elements. A server that receives a SIP-URL with these elements removes them before further processing.

The "tag" parameter serves as a general mechanism to distinguish multiple instances of a user identified by a single SIP URL. As proxies can fork requests, the same request can reach multiple instances of a user (mobile and home phones, for example). As each can respond, there needs to be a means to distinguish the responses from each at the caller. The situation also arises with multicast requests. The tag in the To header field serves to distinguish responses at the UAC. It MUST be placed in the To field of the response by user agent, registrar and redirect servers, but MUST NOT be inserted into responses forwarded upstream by proxies. However, responses generated locally by a proxy, and then sent upstream, MUST contain a tag.

A UAS or redirect server MUST add a "tag" parameter for all final responses for all transactions within a call leg. All such parameters have the same value within the same call leg. These servers SHOULD add the tag for informational responses during the initial INVITE transaction, but MUST add a tag to informational responses for all subsequent transactions.

See Section 6.26 for details of the "tag" parameter. The "tag" parameter in To headers is ignored when matching responses to requests that did not contain a "tag" in their To header.

Section 11 describes when the "tag" parameter MUST appear in subsequent requests. Note that if a request already contained a tag, this tag MUST be mirrored in the response; a new tag MUST NOT be inserted.

Section 6.26 describes how To and From header fields are compared for the purpose of matching requests to call legs.

UAS SHOULD accept requests even if they do not recognize the URI scheme (e.g., a tel: URI) or if the To header does not address the user. Only Request-URI that do not match the recipient should cause requests to be rejected.

Even if the "display-name" is empty, the "name-addr" form MUST be used if the "addr-spec" contains a comma, question mark, or semicolon. Note that LWS is common, but **not** mandatory between the display-name and the "<".

The following are examples of valid **To** headers:

To: The Operator <sip:operator@cs.columbia.edu>;tag=287447

To: sip:+12125551212@server.phone2net.com

Call-ID, To and From are needed to identify a *call leg*. The distinction between call and call leg matters in calls with multiple responses from a forked request. The "tag" is added to the To header field in the response to allow

forking of future requests for the same call by proxies, while addressing only one of the possibly several responding user agent servers. It also allows several instances of the callee to send requests that can be distinguished.

6.45 Unsupported

The Unsupported response-header field lists the features not supported by the server. See Section 6.36 for a usage example and motivation.

Syntax:

Unsupported = "Unsupported" ":" 1#option-tag

6.46 User-Agent

The User-Agent general-header field contains information about the client user agent originating the request. The syntax and semantics are defined in [H14.42].

6.47 Via

The Via field indicates the path taken by the request so far. This prevents request looping and ensures replies take the same path as the requests, which assists in firewall traversal and other unusual routing situations.

6.47.1 Requests

The client originating the request MUST insert into the request a Via field containing the transport protocol used to send the message, the client's host name or network address and, if not the default port number, the port number at which it wishes to receive responses. (Note that this port number can differ from the UDP source port number of the request.) A fully-qualified domain name is RECOMMENDED. Each subsequent proxy server that sends the request onwards MUST add its own additional Via field before any existing Via fields. A proxy that receives a redirection (3xx) response and then searches recursively, MUST use the same Via headers as on the original proxied request.

A proxy SHOULD check the top-most Via header field to ensure that it contains the sender's correct network address, as seen from that proxy. If the sender's address is incorrect, the proxy MUST add an additional "received" attribute, as described in Section 6.47.2.

A multi-homed host may not be able to insert a network address into the Via header field that can be reached by the next hop, for example because if one of the networks is private. The address placed into the Via header may differ from the interface actually used, as that interface is selected only at packet sending time by the IP layer.

A client that sends a request to a multicast address MUST add the "maddr" parameter to its Via header field, and SHOULD add the "ttl" parameter. (In that case, the maddr parameter SHOULD contain the destination multicast address, although under exceptional circumstances it MAY contain a unicast address.) If a server receives a request which contained an "maddr" parameter in the topmost Via field, it SHOULD send the response to the address listed in the "maddr" parameter.

Loop detection is described in Section 12.3.1.

6.47.2 Receiver-tagged Via Header Fields

Every host that sends or forwards a SIP request adds a Via field indicating the host's address. However, it is possible that Network Address Translators (NATs) change the source address and port of the request (e.g.,

from a net-10 to a globally routable address), in which case the Via header field cannot be relied on to route replies. To prevent this, a proxy SHOULD check the top-most Via header field to ensure that it contains the sender's correct network address, as seen from that proxy. If the sender's address is incorrect, the proxy MUST add a "received" parameter to the Via header field inserted by the previous hop. Such a modified Via header field is known as a receiver-tagged Via header field.

An example is:

```
Via: SIP/2.0/UDP erlang.bell-telephone.com:5060
Via: SIP/2.0/UDP 10.0.0.1:5060 ;received=199.172.136.3
```

In this example, the message originated from 10.0.0.1 and traversed a NAT with the external address border.ieee.org (199.172.136.3) to reach erlang.bell-telephone.com. The latter noticed the mismatch, and added a parameter to the previous hop's Via header field, containing the address that the packet actually came from. (Note that the NAT border.ieee.org is not a SIP server.)

6.47.3 Responses

Via header fields in responses are processed by a proxy or UAC according to the following rules:

- 1. The first Via header field should indicate the proxy or client processing this response. If it does not, discard the message. Otherwise, remove this Via field.
- 2. If there is no second Via header field, this response is destined for this client. Otherwise, use this Via field as the destination, as described in Section 6.47.5.

6.47.4 User Agent and Redirect Servers

A UAS or redirect server copies the Via header fields into the response, without changing their order, and uses the top (first) Via element as the destination, as described in the next section.

6.47.5 Forwarding Responses

Given a destination described by a Via header field, the response is sent according to the following rules:

- If the "sent-protocol" is a reliable transport protocol such as TCP, TLS or SCTP, send the response using the existing TCP connection to the source of the original request.
- Otherwise, if the Via header field contains a "maddr" parameter, forward the response to the address listed there, using the port indicated in "sent-by", or port 5060 if none is present. If the address is a multicast address, the response SHOULD be sent using the TTL indicated in the "ttl" parameter, or with a TTL of 1 if that parameter is not present.
- Otherwise, if it is a receiver-tagged field (Section 6.47.2), send the response to the address in the "received" parameter, using the port indicated in the "sent-by" value, or using port 5060 if none is specified explicitly.

• Otherwise, if it is not receiver-tagged, send the response to the address indicated by the "sent-by" value in the second Via header field.

Note that the response to an unreliable datagram request is **not** returned to the port from which the request came.

6.47.6 Syntax

The format for a Via header field is shown in Fig. 10. The "maddr" parameter, designating the multicast address, and the "ttl" parameter, designating the time-to-live (TTL) value, are included only if the request was sent via multicast. The "received" parameter is added only for receiver-added Via fields (Section 6.47.2).

Via	=	("Via" "v") ":" 1#(sent-protocol sent-by *(";" via-params) [comment])	
via-params	=	via-hidden via-ttl via-maddr	
		via-received via-branch via-extension	
via-hidden	=	"hidden"	
via-ttl	=	"ttl" "=" ttl	
via-maddr	=	"maddr" "=" host	
via-received	=	"received" "=" host	
via-branch	=	"branch" "=" token	
via-extension	=	generic-param	
sent-protocol	=	protocol-name "/" protocol-version	
		"/" transport	
protocol-name	=	"SIP" token	
protocol-version	=	token	
transport	=	"UDP" "TCP" "TLS" "SCTP" other-transport	
sent-by	=	host [":" port]	
ttl	=	1*3DIGIT	; 0 to 255

Figure 10: Syntax of Via header field

The "branch" parameter is included by every proxy. The token MUST be unique for each distinct request. The precise format of the token is implementation-defined. In order to be able to both detect loops and associate responses with the corresponding request, the parameter SHOULD consist of two parts separable by the implementation. One part, used for loop detection (Section 12.3.1), MAY be computed as a cryptographic hash of the To, From, Call-ID header fields, the Request-URI of the request received (before translation) and the sequence number from the CSeq header field. The algorithm used to compute the hash is implementation-dependent, but MD5 [36], expressed in hexadecimal, is a reasonable choice. (Note that base64 is not permissible for a token.) The other part, used for matching responses to requests, is a globally unique function of the branch taken, for example, a hash of a sequence number, local IP address and request-URI of the request sent on the branch.

For example: 7a83e5750418bce23d5106b4c06cc632.1

The "branch" parameter MUST depend on the incoming request-URI to distinguish looped requests from requests whose request-URI is changed and which then reach a server visited earlier. CANCEL requests MUST have the same branch value as the corresponding forked request. When a response arrives at the proxy it can use the branch value to figure out which branch the response corresponds to.

Via: SIP/2.0/UDP first.example.com:4000;ttl=16
;maddr=224.2.0.1 ;branch=a7c6a8dlze.1 (Acme server)
Via: SIP/2.0/UDP adk8%20.8x%fe%03 ;hidden

6.48 Warning

The Warning response-header field is used to carry additional information about the status of a response. Warning headers are sent with responses and have the following format:

Warning	=	"Warning" ":" 1#warning-value
warning-value	=	warn-code SP warn-agent SP warn-text
warn-code	=	3DIGIT
warn-agent	=	(host [":" port]) pseudonym
		; the name or pseudonym of the server adding
		; the Warning header, for use in debugging
warn-text	=	quoted-string
pseudonym	=	token

A response MAY carry more than one Warning header.

The "warn-text" should be in a natural language that is most likely to be intelligible to the human user receiving the response. This decision can be based on any available knowledge, such as the location of the cache or user, the Accept-Language field in a request, or the Content-Language field in a response. The default language is i-default [37].

Any server MAY add Warning headers to a response. Proxy servers MUST place additional Warning headers before any Authorization headers. Within that constraint, Warning headers MUST be added after any existing Warning headers not covered by a signature. A proxy server MUST NOT delete any Warning header field that it received with a response.

When multiple Warning headers are attached to a response, the user agent SHOULD display as many of them as possible, in the order that they appear in the response. If it is not possible to display all of the warnings, the user agent first displays warnings that appear early in the response.

The warn-code consists of three digits. A first digit of "3" indicates warnings specific to SIP.

This is a list of the currently-defined "warn-code"s, each with a recommended warn-text in English, and a description of its meaning. Note that these warnings describe failures induced by the session description.

Warnings 300 through 329 are reserved for indicating problems with keywords in the session description, 330 through 339 are warnings related to basic network services requested in the session description, 370 through 379 are warnings related to quantitative QoS parameters requested in the session description, and 390 through 399 are miscellaneous warnings that do not fall into one of the above categories.

- **300 Incompatible network protocol:** One or more network protocols contained in the session description are not available.
- **301 Incompatible network address formats:** One or more network address formats contained in the session description are not available.

- **302 Incompatible transport protocol:** One or more transport protocols described in the session description are not available.
- **303 Incompatible bandwidth units:** One or more bandwidth measurement units contained in the session description were not understood.
- **304 Media type not available:** One or more media types contained in the session description are not available.
- **305 Incompatible media format:** One or more media formats contained in the session description are not available.
- **306 Attribute not understood:** One or more of the media attributes in the session description are not supported.
- **307 Session description parameter not understood:** A parameter other than those listed above was not understood.
- 330 Multicast not available: The site where the user is located does not support multicast.
- **331 Unicast not available:** The site where the user is located does not support unicast communication (usually due to the presence of a firewall).
- **370 Insufficient bandwidth:** The bandwidth specified in the session description or defined by the media exceeds that known to be available.
- **399 Miscellaneous warning:** The warning text can include arbitrary information to be presented to a human user, or logged. A system receiving this warning MUST NOT take any automated action.

1xx and 2xx have been taken by HTTP/1.1.

Additional "warn-code"s, as in the example below, can be defined through IANA. Examples:

Warning: 307 isi.edu "Session parameter 'foo' not understood" Warning: 301 isi.edu "Incompatible network address type 'E.164'"

6.49 WWW-Authenticate

The WWW-Authenticate response-header field MUST be included in 401 (Unauthorized) response messages. The field value consists of at least one challenge that indicates the authentication scheme(s) and parameters applicable to the Request-URI. See [H14.46] for a definition of the syntax, and Section 14 for an overview of usage.

The content of the "realm" parameter SHOULD be displayed to the user. A user agent SHOULD cache the authorization credentials for a given value of the destination (To header) and "realm" and attempt to re-use these values on the next request for that destination.

7 Status Code Definitions

The response codes are consistent with, and extend, HTTP/1.1 response codes. Not all HTTP/1.1 response codes are appropriate, and only those that are appropriate are given here. Other HTTP/1.1 response codes SHOULD NOT be used. Response codes not defined by HTTP/1.1 have codes x80 upwards to avoid clashes with future HTTP response codes. Also, SIP defines a new class, 6xx. The default behavior for unknown response codes is given for each category of codes.

7.1 Informational 1xx

Informational responses indicate that the server or proxy contacted is performing some further action and does not yet have a definitive response. The client SHOULD wait for a further response from the server, and the server SHOULD send such a response without further prompting. A server SHOULD send a 1xx response if it expects to take more than 200 ms to obtain a final response. A server MAY issue zero or more 1xx responses, with no restriction on their ordering or uniqueness. Note that 1xx responses are not transmitted reliably, that is, they do not cause the client to send an ACK. Servers are free to retransmit informational responses and clients can inquire about the current state of call processing by re-sending the request.

Informational (1xx) responses other than 100 (Trying) MAY contain message bodies, including session descriptions. If a 1xx response contains a session description, a UAC SHOULD cease generating local ringback tone. Session descriptions in 1xx responses are interpreted in the same manner as those in 2xx responses. In particular, the session description MUST be formatted in such a way that it would be valid in a 2xx response. Thus, the UAS can only include a session description in its provisional response if the UAC has included one in an earlier INVITE. (SIP extensions may specify additional circumstances where session description, this new description is treated as if it were the original response to the session description in the INVITE.

The UAS can remove the media stream by setting the port number to zero in a subsequent session description contained in a provisional response and thus restore normal ringback behavior. The UAS cannot add media streams beyond those offered by the UAC in the INVITE. A provisional response without a session description has no effect on any early media that have already been set up.

The media streams are assumed to be bidirectional unless marked as send-only or receive-only. For SDP, this is described in Section B. Client behavior when receiving several different session descriptions from different branches is undefined.

7.1.1 100 Trying

Some unspecified action is being taken on behalf of this call (e.g., a database is being consulted), but the user has not yet been located.

7.1.2 180 Ringing

The called user agent has located a possible location where the user has registered recently and is trying to alert the user.

7.1.3 181 Call Is Being Forwarded

A proxy server MAY use this status code to indicate that the call is being forwarded to a different set of destinations.

7.1.4 182 Queued

The called party is temporarily unavailable, but the callee has decided to queue the call rather than reject it. When the callee becomes available, it will return the appropriate final status response. The reason phrase MAY give further details about the status of the call, e.g., "5 calls queued; expected waiting time is 15 minutes". The server MAY issue several 182 responses to update the caller about the status of the queued call.

7.1.5 183 Session Progress

The 183 (Session Progress) response is used to convey information about the progress of the call which is not otherwise classified. The Reason-Phrase MAY be used to convey more details about the call progress.

7.2 Successful 2xx

The request was successful and MUST terminate a search.

7.2.1 200 OK

The request has succeeded. The information returned with the response depends on the method used in the request, for example:

BYE: The call has been terminated. The message body is empty.

CANCEL: The search has been cancelled. The message body is empty.

INVITE: The callee has agreed to participate; the message body indicates the callee's capabilities.

OPTIONS: The callee has agreed to share its capabilities, included in the message body.

REGISTER: The registration has succeeded. The client treats the message body according to its Content-Type.

7.3 Redirection 3xx

3xx responses give information about the user's new location, or about alternative services that might be able to satisfy the call. They SHOULD terminate an existing search, and MAY cause the initiator to begin a new search if appropriate.

To avoid forwarding loops, a user agent client or proxy MUST check whether the address returned by a redirect server equals an address tried earlier.

7.3.1 300 Multiple Choices

The address in the request resolved to several choices, each with its own specific location, and the user (or user agent) can select a preferred communication end point and redirect its request to that location.

The response SHOULD include an entity containing a list of resource characteristics and location(s) from which the user or user agent can choose the one most appropriate, if allowed by the Accept request header. The entity format is specified by the media type given in the Content-Type header field. The choices SHOULD also be listed as Contact fields (Section 6.15). Unlike HTTP, the SIP response MAY contain several Contact fields or a list of addresses in a Contact field. User agents MAY use the Contact header field value for automatic redirection or MAY ask the user to confirm a choice. However, this specification does not define any standard for such automatic selection.

This status response is appropriate if the callee can be reached at several different locations and the server cannot or prefers not to proxy the request.

7.3.2 301 Moved Permanently

The user can no longer be found at the address in the **Request-URI** and the requesting client SHOULD retry at the new address given by the **Contact** header field (Section 6.15). The caller SHOULD update any local directories, address books and user location caches with this new value and redirect future requests to the address(es) listed.

7.3.3 302 Moved Temporarily

The requesting client SHOULD retry the request at the new address(es) given by the Contact header field (Section 6.15). The Request-URI of the new request uses the value of the Contact header in the response. The new request can take two different forms. In the first approach, the To, From, Call-ID, and CSeq header fields in the new request are the same as in the original request, with a new branch identifier in the Via header field. Proxies MUST follow this behavior and UACs MAY. UAs MAY also use the Contact information for the To header field, as well as a new Call-ID value.

Reusing the CSeq value allows proxies to avoid forwarding the request to the same destination twice, as a proxy will consider it a retransmission.

The duration of the redirection can be indicated through an **Expires** (Section 6.25) header. If there is no explicit expiration time, the address is only valid for this call and MUST NOT be cached for future calls.

7.3.4 305 Use Proxy

The requested resource MUST be accessed through the proxy given by the Contact field. The Contact field gives the URI of the proxy. The recipient is expected to repeat this single request via the proxy. 305 responses MUST only be generated by user agent servers.

7.3.5 380 Alternative Service

The call was not successful, but alternative services are possible. The alternative services are described in the message body of the response. Formats for such bodies are not defined here, and may be the subject of future standardization.

7.4 Request Failure 4xx

4xx responses are definite failure responses from a particular server. The client SHOULD NOT retry the same request without modification (e.g., adding appropriate authorization). However, the same request to a different server might be successful.

7.4.1 400 Bad Request

The request could not be understood due to malformed syntax. The **Reason-Phrase** SHOULD identify the syntax problem in more detail, e.g., "Missing Call-ID header".

7.4.2 401 Unauthorized

The request requires user authentication. This response is issued by user agent servers and registrars, while 407 (Proxy Authentication Required) is used by proxy servers.

7.4.3 402 Payment Required

Reserved for future use.

7.4.4 403 Forbidden

The server understood the request, but is refusing to fulfill it. Authorization will not help, and the request SHOULD NOT be repeated.

7.4.5 404 Not Found

The server has definitive information that the user does not exist at the domain specified in the Request-URI. This status is also returned if the domain in the Request-URI does not match any of the domains handled by the recipient of the request.

7.4.6 405 Method Not Allowed

The method specified in the **Request-Line** is not allowed for the address identified by the **Request-URI**. The response MUST include an Allow header field containing a list of valid methods for the indicated address.

7.4.7 406 Not Acceptable

The resource identified by the request is only capable of generating response entities which have content characteristics not acceptable according to the accept headers sent in the request.

7.4.8 407 Proxy Authentication Required

This code is similar to 401 (Unauthorized), but indicates that the client MUST first authenticate itself with the proxy. The proxy MUST return a **Proxy-Authenticate** header field (section 6.32) containing a challenge applicable to the proxy for the requested resource. The client MAY repeat the request with a suitable Proxy-Authorization header field (section 6.33). SIP access authentication is explained in section 13.2 and 14.

This status code is used for applications where access to the communication channel (e.g., a telephony gateway) rather than the callee requires authentication.

7.4.9 408 Request Timeout

The server could not produce a response within a suitable amount of time, for example, since it could not determine the location of the user in time. The amount of time may have been indicated in the Expires request-header field or may be set by the server. The client MAY repeat the request without modifications at any later time.

7.4.10 409 Conflict

The request could not be completed due to a conflict with the current state of the resource. This response is returned if the action parameter in a REGISTER request conflicts with existing registrations.

7.4.11 410 Gone

The requested resource is no longer available at the server and no forwarding address is known. This condition is expected to be considered permanent. If the server does not know, or has no facility to determine, whether or not the condition is permanent, the status code 404 (Not Found) SHOULD be used instead.

7.4.12 411 Length Required

The server refuses to accept the request without a defined **Content-Length**. The client MAY repeat the request if it adds a valid **Content-Length** header field containing the length of the message-body in the request message.

7.4.13 413 Request Entity Too Large

The server is refusing to process a request because the request entity is larger than the server is willing or able to process. The server MAY close the connection to prevent the client from continuing the request.

If the condition is temporary, the server SHOULD include a **Retry-After** header field to indicate that it is temporary and after what time the client MAY try again.

7.4.14 414 Request-URI Too Long

The server is refusing to service the request because the Request-URI is longer than the server is willing to interpret.

7.4.15 415 Unsupported Media Type

The server is refusing to service the request because the message body of the request is in a format not supported by the server for the requested method. The server SHOULD return a list of acceptable formats using the Accept, Accept-Encoding and Accept-Language header fields.

7.4.16 420 Bad Extension

The server did not understand the protocol extension specified in a Proxy-Require (Section 6.34) or Require (Section 6.36) header field.

7.4.17 480 Temporarily Unavailable

The callee's end system was contacted successfully but the callee is currently unavailable (e.g., not logged in, logged in in such a manner as to preclude communication with the callee or activated the "do not disturb" feature). The response MAY indicate a better time to call in the **Retry-After** header. The user could also be available elsewhere (unbeknownst to this host), thus, this response does not terminate any searches. The reason phrase SHOULD indicate a more precise cause as to why the callee is unavailable. This value SHOULD be setable by the user agent. Status 486 (Busy Here) MAY be used to more precisely indicate a particular reason for the call failure.

This status is also returned by a redirect server that recognizes the user identified by the Request-URI, but does not currently have a valid forwarding location for that user.

7.4.18 481 Call Leg/Transaction Does Not Exist

This status is returned under three conditions: The server received a BYE request that does not match any existing call leg, the server received a CANCEL request that does not match any existing transaction or the server received an INVITE with a To tag that does not match the local tag value. (A server simply discards an ACK referring to an unknown transaction.)

7.4.19 482 Loop Detected

The server received a request with a Via (Section 6.47) path containing itself.

7.4.20 483 Too Many Hops

The server received a request that contains a Max-Forwards (Section 6.28) header with the value zero.

7.4.21 484 Address Incomplete

The server received a request with a To (Section 6.44) address or Request-URI that was incomplete. Additional information SHOULD be provided.

This status code allows overlapped dialing. With overlapped dialing, the client does not know the length of the dialing string. It sends strings of increasing lengths, prompting the user for more input, until it no longer receives a 484 status response.

7.4.22 485 Ambiguous

The callee address provided in the request was ambiguous. The response MAY contain a listing of possible unambiguous addresses in **Contact** headers.

Revealing alternatives can infringe on privacy concerns of the user or the organization. It MUST be possible to configure a server to respond with status 404 (Not Found) or to suppress the listing of possible choices if the request address was ambiguous.

Example response to a request with the URL lee@example.com:

```
485 Ambiguous SIP/2.0
Contact: Carol Lee <sip:carol.lee@example.com>
Contact: Ping Lee <sip:p.lee@example.com>
Contact: Lee M. Foote <sip:lee.foote@example.com>
```

Some email and voice mail systems provide this functionality. A status code separate from 3xx is used since the semantics are different: for 300, it is assumed that the same person or service will be reached by the choices provided. While an automated choice or sequential search makes sense for a 3xx response, user intervention is required for a 485 response.

7.4.23 486 Busy Here

The callee's end system was contacted successfully but the callee is currently not willing or able to take additional calls at this end system. The response MAY indicate a better time to call in the Retry-After header. The user could also be available elsewhere, such as through a voice mail service, thus, this response does not terminate any searches. Status 600 (Busy Everywhere) SHOULD be used if the client knows that no other end system will be able to accept this call.

7.4.24 487 Request Terminated

The request was terminated by a BYE or CANCEL request. This response is never returned for a CANCEL request itself.

7.4.25 488 Not Acceptable Here

The response has the same meaning as 606 (Not Acceptable), but only applies to the specific entity addressed by the Request-URI and the request may succeed elsewhere.

7.5 Server Failure 5xx

5xx responses are failure responses given when a server itself has erred. They are not definitive failures, and MUST NOT terminate a search if other possible locations remain untried.

7.5.1 500 Server Internal Error

The server encountered an unexpected condition that prevented it from fulfilling the request. The client MAY display the specific error condition, and MAY retry the request after several seconds.

If the condition is temporary, the server MAY indicate when the client may retry the request using the Retry-After header.

7.5.2 501 Not Implemented

The server does not support the functionality required to fulfill the request. This is the appropriate response when a UAS does not recognize the request method and is not capable of supporting it for any user. (Proxies forward all requests regardless of method.)

7.5.3 502 Bad Gateway

The server, while acting as a gateway or proxy, received an invalid response from the downstream server it accessed in attempting to fulfill the request.

7.5.4 503 Service Unavailable

The server is currently unable to handle the request due to a temporary overloading or maintenance of the server. The implication is that this is a temporary condition which will be alleviated after some delay. If known, the length of the delay MAY be indicated in a **Retry-After** header. If no **Retry-After** is given, the client MUST handle the response as it would for a 500 response.

Note: The existence of the 503 status code does not imply that a server has to use it when becoming overloaded. Some servers MAY wish to simply refuse the connection.

7.5.5 504 Server Time-out

The server did not receive a timely response from the server (e.g., a location server) it accessed in attempting to process the request. Note that 408 (Request Timeout) should be used if there was no response within the period specified in the Expires header field from the upstream server.

7.5.6 505 Version Not Supported

The server does not support, or refuses to support, the SIP protocol version that was used in the request message. The server is indicating that it is unable or unwilling to complete the request using the same major version as the client, other than with this error message. The response MAY contain an entity describing why that version is not supported and what other protocols are supported by that server. The format for such an entity is not defined here and may be the subject of future standardization.

7.6 Global Failures 6xx

6xx responses indicate that a server has definitive information about a particular user, not just the particular instance indicated in the **Request-URI**. All further searches for this user are doomed to failure and pending searches SHOULD be terminated.

7.6.1 600 Busy Everywhere

The callee's end system was contacted successfully but the callee is busy and does not wish to take the call at this time. The response MAY indicate a better time to call in the **Retry-After** header. If the callee does not wish to reveal the reason for declining the call, the callee uses status code 603 (Decline) instead. This status response is returned only if the client knows that no other end point (such as a voice mail system) will answer the request. Otherwise, 486 (Busy Here) should be returned.

7.6.2 603 Decline

The callee's machine was successfully contacted but the user explicitly does not wish to or cannot participate. The response MAY indicate a better time to call in the **Retry-After** header.

7.6.3 604 Does Not Exist Anywhere

The server has authoritative information that the user indicated in the **To** request field does not exist anywhere. Searching for the user elsewhere will not yield any results.

7.6.4 606 Not Acceptable

The user's agent was contacted successfully but some aspects of the session description such as the requested media, bandwidth, or addressing style were not acceptable.

A 606 (Not Acceptable) response means that the user wishes to communicate, but cannot adequately support the session described. The 606 (Not Acceptable) response MAY contain a list of reasons in a Warning header field describing why the session described cannot be supported. Reasons are listed in Section 6.48. It is hoped that negotiation will not frequently be needed, and when a new user is being invited to join an already existing conference, negotiation may not be possible. It is up to the invitation initiator to decide whether or not to act on a 606 (Not Acceptable) response.

8 SIP Message Body

8.1 Body Inclusion

Requests MAY contain message bodies unless otherwise noted. In this specification, the CANCEL request MUST NOT contain a message body.

The use of message bodies for REGISTER requests is for further study.

For response messages, the request method and the response status code determine the type and interpretation of any message body. All responses MAY include a body. Message bodies for 1xx responses contain advisory information about the progress of the request. 1xx responses to INVITE requests MAY contain session descriptions. Their interpretation depends on the response status code, but generally informs the caller what kind of session the callee is likely to establish, subject to later modification in the 2xx response. Request methods not defined in this specification MAY also contain session descriptions. 2xx responses to INVITE requests contain session descriptions. In 3xx responses, the message body MAY contain the description of alternative destinations or services, as described in Section 7.3. For responses with status 400 or greater, the message body MAY contain additional, human-readable information about the reasons for failure. It is RECOMMENDED that information in 1xx and 300 and greater responses be of type text/plain or text/html.

8.2 Message Body Type

The Internet media type of the message body MUST be given by the Content-Type header field. If the body has undergone any encoding (such as compression) then this MUST be indicated by the Content-Encoding header field, otherwise Content-Encoding MUST be omitted. If applicable, the character set of the message body is indicated as part of the Content-Type header-field value.

The "multipart" MIME type [38] MAY be used within the body of the message. Clients that send requests containing multipart message bodies MUST be able to send a session description as a non-multipart message body if the server requests this through an Accept header field.

8.3 Message Body Length

The body length in bytes SHOULD be given by the **Content-Length** header field. Section 6.19 describes the behavior in detail.

The "chunked" transfer encoding of HTTP/1.1 MUST NOT be used for SIP. (Note: The chunked encoding modifies the body of a message in order to transfer it as a series of chunks, each with its own size indicator.)

9 Compact Form

When SIP is carried over UDP with authentication and a complex session description, it may be possible that the size of a request or response is larger than the MTU. To address this problem, a more compact form of SIP is also defined by using abbreviations for the common header fields listed below:

short field name	long field name	note
С	Content-Type	
е	Content-Encoding	
f	From	
i	Call-ID	
k	Supported	from "know"
I	Content-Length	
m	Contact	from "moved"
S	Subject	
t	То	
V	Via	

Thus, the message in section 16.2 could also be written:

```
INVITE sip:bob@example.com SIP/2.0
v:SIP/2.0/UDP 131.215.131.131;maddr=239.128.16.254;ttl=16
v:SIP/2.0/UDP 216.112.6.38
f:sip:alice@wonderland.com
t:sip:bob@example.com
m:sip:alice@mouse.wonderland.com
i:62729-27@216.112.6.38
c:application/sdp
CSeq: 4711 INVITE
1:187
v=0
o=user1 53655765 2353687637 IN IP4 128.3.4.5
s=Mbone Audio
i=Discussion of Mbone Engineering Issues
e=mbone@somewhere.com
c=IN IP4 224.2.0.1/127
t=0 0
m=audio 3456 RTP/AVP 0
```

a=rtpmap:0 PCMU/8000

Clients MAY mix short field names and long field names within the same request. Servers MUST accept both short and long field names for requests. Proxies MAY change header fields between their long and short forms, but this MUST NOT be done to fields following an Authorization header.

10 Behavior of SIP Clients and Servers

10.0.1 Multicast Unreliable Transport Protocols

Requests MAY be multicast; multicast requests likely feature a host-independent Request-URI. This request SHOULD be scoped to ensure it is not forwarded beyond the boundaries of the administrative scope. This MAY be done with either TTL or administrative scopes [27], depending on what is implemented in the network.

A client receiving a multicast query does not have to check whether the *host* part of the Request-URI matches its own host or domain name. If the request was received via multicast, the response MUST be returned to the address listed in the maddr parameter of the Via header field. (This parameter is REQUIRED.) Generally, this will be a multicast address. Such multicast responses are multicast with the same TTL as the request, where the TTL is derived from the ttl parameter in the Via header (Section 6.47).

To avoid response implosion, servers MUST NOT answer multicast requests with a status code other than 2xx, 401, 407, 484 or 6xx. The server delays its response by a random interval uniformly distributed between zero and one second. Servers MAY suppress responses if they hear a lower-numbered or 6xx response from another group member prior to sending. Servers do not respond to CANCEL requests received via multicast to avoid request implosion. A proxy or UAC SHOULD send a CANCEL on receiving the first 2xx, 401, 407 or 6xx response to a multicast request.

Server response suppression is a MAY since it requires a server to violate some basic message processing rules. Lets say A sends a multicast request, and it is received by B, C, and D. B sends a 200 response. The topmost Via field in the response will contain the address of A. C will also receive this response, and could use it to suppress its own response. However, C would normally not examine this response, as the topmost Via is not its own. Normally, a response received with an incorrect topmost Via MUST be dropped, but not in this case. To distinguish this packet from a misrouted or multicast looped packet is fairly complex, and for this reason the procedure is a MAY. The CANCEL, instead, provides a simpler and more standard way to perform response suppression. It is for this reason that the use of CANCEL here is a SHOULD.

10.1 Reliable Transport Protocols

A single reliable transport connection such as TCP can serve one or more SIP transactions. A transaction contains zero or more provisional responses followed by one or more final responses. (Typically, transactions contain exactly one final response, but there are exceptional circumstances, where, for example, multiple 200 responses can be generated.)

The client SHOULD keep the connection open at least until the first final response arrives. If the client closes or resets the connection prior to receiving the first final response, the server treats this action as equivalent to a CANCEL request for all pending requests using that connection.

This behavior makes it less likely that malfunctioning clients cause a proxy server to keep connection state indefinitely.

The server SHOULD NOT close the connection until it has sent its final response, at which point it MAY close the TCP connection if it wishes to. However, normally it is the client's responsibility to close the connection. If the server closes the connection prematurely, the client SHOULD interpret this as being equivalent to a 500 (Server Internal Error) response.

If the server leaves the connection open, and if the client so desires it MAY re-use the connection for further SIP requests or for requests from the same family of protocols (such as HTTP or stream control commands).

If a server needs to return a response to a client and no longer has a connection open to that client, it MAY open a connection to the address listed in the Via header. Thus, a proxy or user agent MUST be prepared to receive both requests and responses on a "passive" connection.

10.2 Reliability for Requests Other Than INVITE

10.2.1 Unreliable Transport Protocols

A SIP client using an unreliable transport protocol such as UDP SHOULD retransmit requests other than INVITE or ACK with an exponential backoff, starting at a T1 second interval, doubling the interval for each packet, and capping off at a T2 second interval. This means that after the first packet is sent, the second is sent T1 seconds later, the next 2 * T1 seconds after that, the next 4 * T1 seconds after that, and so on, until the interval reaches T2. Subsequent retransmissions are spaced by T2 seconds. If the client receives a provisional response, it continues to retransmit the request, but with an interval of T2 seconds. Retransmissions cease when the client has sent a total of eleven packets, or receives a definitive response. Default values for T1 and T2 are 500 ms and 4 s, respectively. Clients MAY use larger values, but SHOULD NOT use smaller ones. Servers retransmit the response upon receipt of a request retransmission. After the server sends a final response, it cannot be sure the client has received the response, and thus SHOULD cache the results for at least 10 * T2 seconds to avoid having to, for example, contact the user or location server again upon receiving a request retransmission.

Use of the exponential backoff is for congestion control purposes. However, the back-off must cap off, since request retransmissions are used to trigger response retransmissions at the server. Without a cap, the loss of a single response could significantly increase transaction latencies.

The value of the initial retransmission timer is smaller than that that for TCP since it is expected that network paths suitable for interactive communications have round-trip times smaller than 500 ms. For congestion control purposes, the retransmission count has to be bounded. Given that most transactions are expected to consist of one request and a few responses, round-trip time estimation is not likely to be very useful. If RTT estimation is desired to more quickly discover a missing final response, each request retransmission needs to be labeled with its own Timestamp (Section 6.43), returned in the response. The server caches the result until it can be sure that the client will not retransmit the same request again.

Each server in a proxy chain generates its own final response to a CANCEL request. The server responds immediately upon receipt of the CANCEL request rather than waiting until it has received final responses from the CANCEL requests it generates.

BYE and OPTIONS final responses are generated by redirect and user agent servers; REGISTER final responses are generated by registrars. Note that in contrast to the reliability mechanism described in Section 10.3, responses to these requests are *not* retransmitted periodically and *not* acknowledged via ACK.

10.2.2 Reliable Transport Protocol

Clients using a reliable transport protocol such as TCP, SCTP or TLS do *not* need to retransmit requests, but MAY give up after receiving no response for an extended period of time.

10.3 Reliability for INVITE Requests

Special considerations apply for the INVITE method.

- 1. After receiving an invitation, considerable time can elapse before the server can determine the outcome. For example, if the called party is "rung" or extensive searches are performed, delays between the request and a definitive response can reach several tens of seconds. If either caller or callee are automated servers not directly controlled by a human being, a call attempt could be unbounded in time.
- 2. If a telephony user interface is modeled or if we need to interface to the PSTN, the caller's user interface will provide "ringback", a signal that the callee is being alerted. (The status response 180 (Ringing) MAY be used to initiate ringback.) Once the callee picks up, the caller needs to know so that it can enable the voice path and stop ringback. The callee's response to the invitation could get lost. Unless the response is transmitted reliably, the caller will continue to hear ringback while the callee assumes that the call exists.
- 3. The client has to be able to terminate an on-going request, e.g., because it is no longer willing to wait for the connection or search to succeed. The server will have to wait several retransmission intervals to interpret the lack of request retransmissions as the end of a call. If the call succeeds shortly after the caller has given up, the callee will "pick up the phone" and not be "connected".

10.3.1 Unreliable Transport Protocols

A SIP client using an unreliable transport protocol SHOULD retransmit a SIP INVITE request with an interval that starts at T_1 seconds, and doubles after each packet transmission. The client ceases retransmissions if it receives a provisional or definitive response, or once it has sent a total of seven request packets. A UAC MAY send a BYE or CANCEL request after the seventh retransmission. It is RECOMMENDED to send both. (This avoids call establishment in case the network path loses packets asymmetrically.)

A server which transmits a provisional response should retransmit it upon reception of a duplicate request. A server which transmits a final response should retransmit it with an interval that starts at T1 seconds, and doubles for each subsequent packet until it reaches T2 seconds. Response retransmissions cease when an ACK request is received or the response has been transmitted seven times. The value of a final response is not changed by the arrival of a BYE or CANCEL request.

Only the user agent client generates an ACK for 2xx final responses, If the response contained a Contact header field, the ACK MAY be sent to the address listed in that Contact header field. If the response did not contain a Contact header, the client uses the same To header field and Request-URI as for the INVITE request and sends the ACK to the same destination as the original INVITE request. ACKs for final responses other than 2xx are sent to the same server that the original request was sent to, using the same Request-URI as the original request. Note, however, that the To header field in the ACK is copied from the response being acknowledged, not the request, and thus MAY additionally contain the tag parameter. Also note than unlike 2xx final responses, a proxy generates an ACK for non-2xx final responses.

Fig. 11 and 12 show the client and server state diagram for INVITE transactions. The "terminated" event occurs if the server receives either a CANCEL or BYE request. Note that the state diagram only shows the behavior for the INVITE transaction; the responses for BYE and CANCEL are not shown and follow the rules laid in Section 10.2.

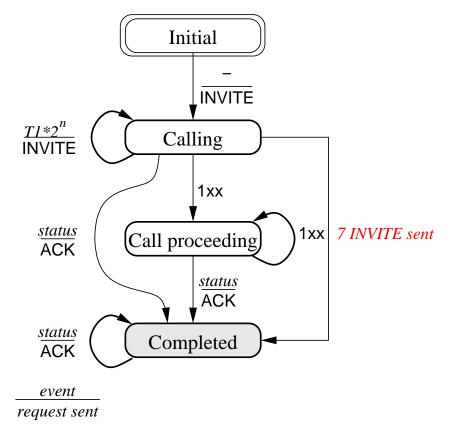


Figure 11: State transition diagram of client for INVITE method

The mechanism in Sec. 10.2 would not work well for INVITE because of the long delays between INVITE and a final response. If the 200 response were to get lost, the callee would believe the call to exist, but the voice path would be dead since the caller does not know that the callee has picked up. Thus, the INVITE retransmission interval would have to be on the order of a second or two to limit the duration of this state confusion. Retransmitting the response with an exponential back-off helps ensure that the response is received, without placing an undue burden on the network.

10.3.2 Reliable Transport Protocol

but uses the same algorithm as for unreliable transport protocols (Section 10.3.1) to retransmit responses until it receives an ACK. A client MAY give up on the request if there is no response within a client-defined timeout interval.

It is necessary to retransmit 2xx responses as their reliability is assured end-to-end only. If the chain of proxies has an unreliable transport protocol link in the middle, it could lose the response, with no possibility of recovery. For simplicity, we also retransmit non-2xx responses, although that is not strictly necessary.

ietf-sip-rfc2543bis-02.ps

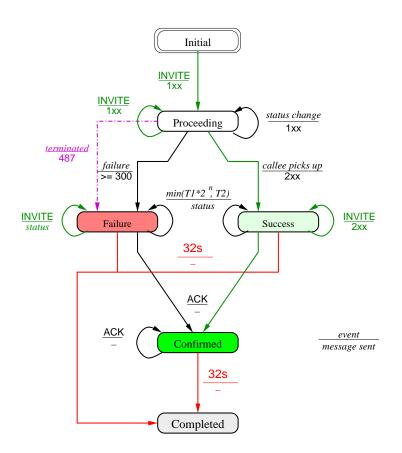


Figure 12: State transition diagram of server for INVITE method

10.4 ICMP Handling

Handling of ICMP messages in the case of unreliable transport protocol messages is straightforward. For requests, a host, network, port, or protocol unreachable error SHOULD be treated as if a 400-class response was received. For responses, these errors SHOULD cause the server to cease retransmitting the response.

Source quench ICMP messages SHOULD be ignored. TTL exceeded errors SHOULD be ignored. Parameter problem errors SHOULD be treated as if a 400-class response was received.

11 Behavior of SIP User Agents

This section describes the rules for user agent client and servers for generating and processing requests and responses.

11.1 Caller Issues Initial INVITE Request

When a user agent client desires to initiate a call, it formulates an INVITE request. The To field in the request contains the address of the callee, and remains unaltered as the request traverses proxies. The Request-URI contains the same address, but may be rewritten by proxies. The From field contains the address of the caller. If the From address can appear in requests generated by other user agent clients for the same call, the

caller MUST insert the tag parameter in the From field. A UAC MUST add a Contact header containing an address where it would like to be contacted for transactions from the callee back to the caller.

11.2 Callee Issues Response

When the initial INVITE request is received at the callee, the callee can accept, redirect, or reject the call. In all of these cases, it formulates a response. The response MUST copy the To, From, Call-ID, CSeq and Via fields from the request. Additionally, the responding UAS MUST add the tag parameter to the To field in the response. Since a request from a UAC may fork and arrive at multiple hosts, the tag parameter serves to distinguish, at the UAC, multiple responses from different UAS's.

The UAS MUST add a Contact header field in the response. It contains an address where the callee would like to be contacted for subsequent transactions, including the ACK for the current INVITE. The UAS stores the values of the To and From field, including any tags. These become the local and remote addresses of the call leg, respectively.

11.3 Caller Receives Response to Initial Request

Multiple responses may arrive at the UAC for a single INVITE request, due to a forking proxy. Each response is distinguished by the "tag" parameter in the To header field, and each represents a distinct call leg. The caller MAY choose to acknowledge or terminate the call with each responding UAS. To acknowledge, it sends an ACK request, and to terminate it sends a BYE request. The To header field in the ACK or BYE MUST be the same as the To field in the 200 response, including any tag. The From header field MUST be the same as the From header field in the 200 (OK) response, including any tag.

If the 200 (OK) response contained a Contact header field, it is copied into the Request-URI of the ACK or BYE requests. Otherwise, the To header field address is copied into the Request-URI.

The UAC also notes the value of the To and From header fields in each response. For each call leg, the To header field becomes the remote address, and the From header field becomes the local address.

11.4 Caller or Callee Generate Subsequent Requests

Once the call has been established, either the caller or callee MAY generate INVITE or BYE requests to change or terminate the call. Regardless of whether the caller or callee is generating the new request, the header fields in the request are set as follows. For the desired call leg, the To header field is set to the remote address, and the From header field is set to the local address (both including any tags). A UAC copies the tag from the final response into the ACK, but it MUST NOT copy the tag into any subsequent requests unless the response was a 200-class response to an INVITE request. The To field of CANCEL requests always contain exactly the same value as the request it is cancelling.

The Contact header field MAY be different than the Contact header field sent in a previous response or request. The Request-URI MAY be set to the value of the Contact header field received in a previous request or response from the remote party.

The callee's requests use the caller's To header field value as the From header value and the From header field value as the To header field value.

The network destination and Request-URI of requests is determined according to the following rules:

• If the response from the previous request contained a **Record-Route** header field, the UAC sends the request to the last entry in the list and removes that entry. As described in Section 6.35, the

Request-URI is set to that value.

- Otherwise, if the response for the previous request contained a Contact header field, the request is directed to the host and port identified there. The Request-URI is set to the value of the Contact header. The request does not contain a Route header field in this case.
- Otherwise, the Request-URI contains the same URL as the To header.

If the UAC is configured with the address of an outbound proxy server, the UAC sends the request there, independent of the Request-URI. The outbound proxy is **NOT** named in the Request-URI. If there is no outbound proxy server, the Request-URI determines the network destination.

If a UAC does not support DNS resolution or the full Record-Route/Route mechanism, it MAY send all requests to a locally configured outbound proxy. In that case, that proxy behaves as described above. The UAC MUST, however, perform the mapping of Record-Route to Route header fields and MUST include *all* Route header fields, i.e., the UAC does not remove the first Route header field.

11.5 Receiving Subsequent Requests

When a request is received during a call, the following checks are made:

1. If the Call-ID is new, the request is for a new call, regardless of the values of the To and From header fields.

It is possible that the To header in an INVITE request has a tag, but the UAS believes this to be a new call. This will occur if the UAS crashed and rebooted in the middle of a call, and the UAC has sent what it believes to be a re-INVITE. The UAS MAY either accept or reject the request. Accepting the request provides robustness, so that calls can persist even through crashes. UAs wishing to support this capability must choose monotonically increasing CSeq numbers even across reboots. This is because subsequent requests from the crashed-and-rebooted UA towards the other UA need to have a CSeq number higher than previous requests in that direction.

Note also that the crashed-and-rebooted UA will have lost any Route headers which would need to be inserted into a subsequent request. Therefore, it is possible that the requests may not be properly forwarded by proxies.

RTP media agents allowing restarts need to be robust by accepting out-of-range timestamps and sequence numbers.

- 2. If the Call-ID exists, the request is for an existing call. If the To, From, Call-ID, and CSeq values exactly match (including tags) those of any requests received previously, the request is a retransmission.
- 3. If there was no match to the previous step, the To and From fields are compared against existing call leg local and remote addresses. If there is a match, and the CSeq in the request is higher than the last CSeq received on that leg, the request is a new transaction for an existing call leg.

12 Behavior of SIP Proxy and Redirect Servers

This section describes behavior of SIP redirect and proxy servers in detail. Proxy servers can "fork" connections, i.e., a single incoming request spawns several outgoing (client) requests.

12.1 Redirect Server

A redirect server does not issue any SIP requests of its own. After receiving a request other than CANCEL, the server gathers the list of alternative locations and returns a final response of class 3xx or it refuses the request. For well-formed CANCEL requests, it SHOULD return a 2xx response. This response ends the SIP transaction. The redirect server maintains transaction state for the whole SIP transaction. It is up to the client to detect forwarding loops between redirect servers.

12.2 User Agent Server

User agent servers behave similarly to redirect servers, except that they also accept requests and can return a response of class 2xx.

12.3 Proxy Server

This section outlines processing rules for proxy servers. A proxy server can either be stateful or stateless. When stateful, a proxy remembers the incoming request which generated outgoing requests, and the outgoing requests. A stateless proxy forgets all information once an outgoing request is generated. A forking proxy SHOULD be stateful. Proxies that accept TCP connections MUST be stateful when handling the TCP connection.

Otherwise, if the proxy were to lose a request, the TCP client would never retransmit it.

A stateful proxy SHOULD NOT become stateless until after it sends a definitive response upstream, and at least 32 seconds after it received a definitive response.

A *stateful* proxy acts similar to a virtual UAS/UAC, but cannot be viewed as just a UAS and UAC glued together at the back. (In particular, it does not originate requests except ACK and CANCEL.) It implements the server state machine when receiving requests, and the client state machine for generating outgoing requests, with the exception of receiving a 2xx response to an INVITE. Instead of generating an ACK, the 2xx response is always forwarded upstream towards the caller. Furthermore, ACK's for 200 responses to INVITE's are always proxied downstream towards the UAS, as they would be for a stateless proxy.

A *stateless* proxy forwards every request it receives downstream, and every response it receives upstream.

12.3.1 Proxying Requests

A proxy server MUST check for forwarding loops before proxying a request. A request has been looped if the server finds its own address in the Via header field **and** the hash computation over the fields enumerated in Section 6.47.6 yields the same value as the hash part of the "branch" parameter in the Via entry containing the proxy server's address.

A proxy server MUST NOT forward a request to a multicast group which already appears in any of the Via headers.

The proxy server MUST copy all request header fields to the outgoing request. It MAY add other header fields.

A proxy server always inserts a Via header field containing its own address into those requests that are caused by an incoming request. Each proxy MUST insert a "branch" parameter (Section 6.47).

Proxies other than outbound proxies SHOULD change the Request-URI to indicate the server where it intends to send the request.

12.3.2 Proxying Responses

A proxy only processes a response if the topmost Via field matches one of its addresses. A response with a non-matching top Via field MUST be dropped.

12.3.3 Stateless Proxy: Proxying Responses

A stateless proxy removes its own Via field, and checks the address in the next Via field. In the case of UDP, the response is sent to the address listed in the "maddr" parameter if present, otherwise to the "received" tag if present, and finally to the address in the "sent-by" field. A proxy MUST remain stateful when handling requests received via TCP.

A stateless proxy MUST NOT generate its own provisional responses.

12.3.4 Stateful Proxy: Receiving Requests

When a stateful proxy receives a request, it checks the To, From (including tags), Call-ID and CSeq against existing request records. If the tuple exists, the request is a retransmission. The provisional or final response sent previously is retransmitted, as per the server state machine. If the tuple does not exist, the request corresponds to a new transaction, and the request should be proxied.

A stateful proxy server MAY generate its own provisional (1xx) responses.

12.3.5 Stateful Proxy: Receiving ACKs

When an ACK request is received, it is proxied unless the request's To (including the tag), From, CSeq and Call-ID header fields match those of a (non-2xx) response sent by the proxy. In that case, the request is processed locally and stops retransmissions of responses.

12.3.6 Stateful Proxy: Receiving Responses

When a proxy server receives a response that has passed the Via checks, the proxy server checks the To (without the tag), From (including the tag), Call-ID and CSeq against values seen in previous requests. If there is no match, the response is forwarded upstream to the address listed in the Via field. If there is a match, the "branch" tag in the Via field is examined. If it matches a known branch identifier, the response is for the given branch, and processed by the virtual client for the given branch. Otherwise, the response is dropped.

A stateful proxy should obey the rules in Section 12.4 to determine if the response should be proxied upstream. If it is to be proxied, the same rules for stateless proxies above are followed, with the following addition for TCP. If a request was received via TCP (indicated by the protocol in the top Via header), the proxy checks to see if it has a connection currently open to that address. If so, the response is sent on that connection. Otherwise, a new TCP connection is opened to the address and port in the Via field, and the response is sent there. Note that this implies that a UAC or proxy MUST be prepared to receive responses on the incoming side of a TCP connection. Definitive non 200-class responses MUST be retransmitted by the proxy, even over a TCP connection.

12.3.7 Stateless, Non-Forking Proxy

Proxies in this category issue at most a single unicast request for each incoming SIP request, that is, they do not "fork" requests. However, servers MAY choose to always operate in a mode that allows issuing of several requests, as described in Section 12.4.

The server can forward the request and any responses. It does not have to maintain any state for the SIP transaction. Reliability is assured by the next redirect or stateful proxy server in the server chain.

A proxy server SHOULD cache the result of any address translations and the response to speed forwarding of retransmissions. After the cache entry has been expired, the server cannot tell whether an incoming request is actually a retransmission of an older request. The server will treat it as a new request and commence another search.

12.4 Forking Proxy

The server must respond to the request (other than ACK) immediately with a 100 (Trying) response if it expects to take more than 200 ms to obtain a final response.

Successful responses to an INVITE request MAY contain a Contact header field so that the following ACK or BYE bypasses the proxy search mechanism. If the proxy requires future requests to be routed through it, it adds a Record-Route header to the request (Section 6.35).

The following C-code describes the behavior of a proxy server issuing several requests in response to an incoming INVITE request with method R which is to be proxied to a list of N destination enumerated in 'address', with an expiration time of 'expires' seconds.

The function request(r, a, b) sends a SIP request of type r to address a, with branch id b. await_response() waits until a response is received and returns the response. close(a) closes the TCP connection to client with address a. response(r) sends a response to the client. ismulticast() returns 1 if the location is a multicast address and zero otherwise. The variable timeleft indicates the amount of time left until the maximum response time has expired. The variable recurse indicates whether the server will recursively try addresses returned through a 3xx response. A server MAY decide to recursively try only certain addresses, e.g., those which are within the same domain as the proxy server. Thus, an initial multicast request can trigger additional unicast requests.

```
/* request type */
typedef enum {INVITE, ACK, BYE, OPTIONS, CANCEL, REGISTER} Method;
process_request(Method R, int N, address_t address[], int expires)
ł
  struct {
    char *branch;
                          /* branch token */
    int branch_seq;
                          /* branch sequence number part */
                          /* has responded */
    int done;
  } outgoing[];
  char *location[];
                         /* list of locations */
                         /* number of sites heard from */
  int heard = 0;
  int class;
                          /* class of status code */
  int timeleft = expires; /* expiration value */
                        /* number of locations */
  int loc = 0;
```

```
struct {
                       /* response */
  int status;
                       /* response: CANCEL=-1 */
 int locations;
                      /* number of redirect locations */
 char *location[];
                      /* redirect locations */
                      /* address of respondent */
 address_t a;
                   /* branch token */
 char *branch;
                      /* branch sequence number */
 int branch_seq;
                      /* response, best response */
} r, best;
int i;
best.status = 1000;
for (i = 0; i < N; i++) {
 request(R, address[i], i);
 outgoing[i].done = 0;
  outgoing[i].branch = "";
  outgoing[i].branch_seq = i;
}
while (timeleft > 0 && heard < N) {
  r = await_response();
  class = r.status / 100;
  /* If final response, mark branch as done. */
  if (class >= 2) {
   heard++;
   for (i = 0; i < N; i++) {
      if (r.branch_seq == outgoing[i].branch_seq) {
       outgoing[i].done = 1;
       break;
      }
    }
  }
  /* CANCEL: respond, fork and wait for responses */
  /* terminate INVITE with 40
  else if (class < 0) {</pre>
   best.status = 200;
   response(best);
   for (i = 0; i < N; i++) {
     if (!outgoing[i].done)
       request(CANCEL, address[i], outgoing[i].branch);
    }
   best.status = -1;
  }
  /* Send an ACK */
```

```
if (class != 2) {
    if (R == INVITE) request(ACK, r.a, r.branch);
  }
  if (class == 2) {
    if (r.status < best.status) best = r;
   break;
  }
  else if (class == 3) {
    /* A server MAY optionally recurse. The server MUST check
     * whether it has tried this location before and whether the
     * location is part of the Via path of the incoming request.
     * This check is omitted here for brevity. Multicast locations
     * MUST NOT be returned to the client if the server is not
     * recursing.
     */
    if (recurse) {
     multicast = 0;
      N += r.locations;
      for (i = 0; i < r.locations; i++) {
        request(R, r.location[i]);
      }
    } else if (!ismulticast(r.location)) {
     best = r;
    }
  }
  else if (class == 4) {
    if (best.status >= 400) best = r;
  }
  else if (class == 5) {
    if (best.status >= 500) best = r;
  }
  else if (class == 6) {
   best = r;
   break;
  }
}
/* We haven't heard anything useful from anybody. */
if (best.status == 1000) {
  best.status = 408; /* request expired */
}
if (best.status/100 != 3) loc = 0;
response(best);
```

}

Responses are processed as follows. The process completes (and state can be freed) when all requests have been answered by final status responses (for unicast) or 60 seconds have elapsed (for multicast). A proxy MAY send a CANCEL to all incomplete branches and return the best available final status to the client if not all responses have been received after 60 seconds or the expiration period specified in the Expires header field of the request. If no responses have been received, the proxy returns a 408 (Timeout) response to the client.

When forwarding responses, a proxy MUST forward the whole response, including *all* header fields of the selected response as well as the body.

- **1xx:** The proxy SHOULD forward provisional responses greater than 100 upstream towards the client and SHOULD NOT forward 100 (Trying) responses.
- **2xx:** If the request was an INVITE, the proxy MUST forward the response upstream towards the client, without sending an ACK downstream. For other requests, it should only forward the response upstream if it has not forwarded any other responses upstream.

After receiving a 2xx, the server MAY terminate all other pending requests by sending a CANCEL request and closing the TCP connection, if applicable. (Terminating pending requests is advisable as searches consume resources. Also, INVITE requests could "ring" on a number of workstations if the callee is currently logged in more than once.)

If the request was not an INVITE, the proxy SHOULD drop 2xx responses if it had already forwarded a final response upstream.

3xx: For INVITE requests, the proxy MUST send an ACK. It MAY recurse on the listed Contact addresses. Otherwise, the lowest-numbered response is returned if there were no 2xx or 6xx responses.

Location lists are not merged as that would prevent forwarding of authenticated responses. Also, responses can have message bodies, so that merging is not feasible.

4xx, **5xx**: For INVITE requests, the proxy MUST send an ACK. It remembers the response if it has a lower status code class than any previous 4xx and 5xx response. On completion, a response with the lowest response class is returned if there were no 2xx, 3xx or 6xx responses. Within the set of responses from the lowest-numbered class, the proxy server may choose any response.

The proxy SHOULD collect all WWW-Authenticate and Proxy-Authenticate headers from all 401 and 407 responses and return all of them in the response if either 401 or 407 is the lowest-numbered response.

6xx: For INVITE requests, the proxy sends an ACK. It forwards the 6xx response unless a 2xx response has been received. Other pending requests MAY be terminated with CANCEL as described for 2xx responses. Unlike for 2xx responses, only one 6xx response is forwarded, since ACKs are generated locally.

A proxy server forwards any response for Call-IDs for which it does not have a pending transaction according to the response's Via header. User agent servers respond to BYE requests for unknown call legs with status code 481 (Transaction Does Not Exist); they drop ACK requests with unknown call legs silently.

Special considerations apply for choosing forwarding destinations for ACK and BYE requests. In most cases, these requests will bypass proxies and reach the desired party directly, keeping proxies from having to make forwarding decisions.

A proxy MAY maintain call state for a period of its choosing. If a proxy still has list of destinations that it forwarded the last INVITE to, it SHOULD direct ACK requests only to those downstream servers.

13 Security Considerations

13.1 Confidentiality and Privacy: Encryption

13.1.1 End-to-End Encryption

SIP requests and responses can contain sensitive information about the communication patterns and communication content of individuals. The SIP message body MAY also contain encryption keys for the session itself. SIP supports three complementary forms of encryption to protect privacy:

- End-to-end encryption of the SIP message body and certain sensitive header fields;
- hop-by-hop encryption to prevent eavesdropping that tracks who is calling whom;

Not all of the SIP request or response can be encrypted end-to-end because header fields such as To and Via need to be visible to proxies so that the SIP request can be routed correctly. Hop-by-hop encryption encrypts the entire SIP request or response on the wire so that packet sniffers or other eavesdroppers cannot see who is calling whom. Hop-by-hop encryption can also encrypt requests and responses that have been end-to-end encrypted. Note that proxies can still see who is calling whom, and this information is also deducible by performing a network traffic analysis, so this provides a very limited but still worthwhile degree of protection.

End-to-end encryption relies on keys shared by the two user agents involved in the request. Typically, the message is sent encrypted with the public key of the recipient, so that only that recipient can read the message. All implementations SHOULD support PGP-based encryption [39] and MAY implement other schemes.

A SIP request (or response) is end-to-end encrypted by splitting the message to be sent into a part to be encrypted and a short header that will remain in the clear. Some parts of the SIP message, namely the request line, the response line and certain header fields marked with "n" in the "enc." column in Table 4 and 5 need to be read and returned by proxies and thus MUST NOT be encrypted end-to-end. Possibly sensitive information that needs to be made available as plaintext include destination address (To) and the forwarding path (Via) of the call. The Authorization header field MUST remain in the clear if it contains a digital signature as the signature is generated after encryption, but MAY be encrypted if it contains "basic" or "digest" authentication.

Other header fields MAY be encrypted or MAY travel in the clear as desired by the sender. The Subject, Allow and Content-Type header fields will typically be encrypted. The Accept, Accept-Language, Date, Expires, Priority, Require, Call-ID, Cseq, and Timestamp header fields will remain in the clear.

All fields that will remain in the clear MUST precede those that will be encrypted. The message is encrypted starting with the first character of the first header field that will be encrypted and continuing through to the end of the message body. If no header fields are to be encrypted, encrypting starts with the second CRLF pair after the last header field, as shown below. Carriage return and line feed characters have been made visible as "\$", and the encrypted part of the message is outlined.

INVITE sip:watson@boston.bell-telephone.com SIP/2.0\$

```
Via: SIP/2.0/UDP 169.130.12.5$
 To: T. A. Watson <sip:watson@bell-telephone.com>$
 From: A. Bell <sip:a.g.bell@bell-telephone.com>$
 Encryption: PGP version=5.0$
 Content-Length: 224$
 Call-ID: 187602141351@worcester.bell-telephone.com$
 Content-Type: message/sip
 CSeq: 488$
 $
* Subject: Mr. Watson, come here.$
* Content-Type: application/sdp$
* $
* v=0$
* o=bell 53655765 2353687637 IN IP4 128.3.4.5$
* s=Mr. Watson, come here.$
* t=0 0$
* c=IN IP4 135.180.144.94$
* m=audio 3456 RTP/AVP 0 3 4 5$
```

An Encryption header field MUST be added to indicate the encryption mechanism used. A Content-Length field is added that indicates the length of the encrypted body. The encrypted body is preceded by a blank line as a normal SIP message body would be.

Upon receipt by the called user agent possessing the correct decryption key, the message body as indicated by the **Content-Length** field is decrypted, and the now-decrypted body is appended to the clear-text header fields. There is no need for an additional **Content-Length** header field within the encrypted body because the length of the actual message body is unambiguous after decryption.

A Content-Type indication of "message/sip" MAY be added, but will be overridden after receipt.

Had no SIP header fields required encryption, the message would have been as below. Note that the encrypted body MUST then include a blank line (start with CRLF) to disambiguate between any possible SIP header fields that might have been present and the SIP message body.

ietf-sip-rfc2543bis-02.ps

13.1.2 Privacy of SIP Responses

SIP requests can be sent securely using end-to-end encryption and authentication to a called user agent that sends an insecure response. This is allowed by the SIP security model, but is not a good idea. However, unless the correct behavior is explicit, it would not always be possible for the called user agent to infer what a reasonable behavior was. Thus, when end-to-end encryption is used by the request originator, the encryption key to be used for the response SHOULD be specified in the request (Section 6.37). If this were not done, it might be possible for the called user agent to incorrectly infer an appropriate key to use in the response. Thus, to prevent key-guessing becoming an acceptable strategy, we specify that a called user agent receiving a request that does not specify a key to be used for the response SHOULD send that response unencrypted.

Any SIP header fields that were encrypted in a request SHOULD also be encrypted in an encrypted response. Contact response fields MAY be encrypted if the information they contain is sensitive, or MAY be left in the clear to permit proxies more scope for localized searches.

13.1.3 Encryption by Proxies

Normally, proxies are not allowed to alter end-to-end header fields and message bodies. Proxies MAY, however, encrypt an unsigned request or response with the key of the call recipient.

Proxies need to encrypt a SIP request if the end system cannot perform encryption or to enforce organizational security policies.

13.1.4 Hop-by-Hop Encryption

SIP requests and responses MAY also be protected by security mechanisms at the transport or network layer. No particular mechanism is defined or recommended here. Two possibilities are IPSEC [40] or TLS [22]. The use of a particular mechanism will generally need to be specified out of band, through manual configuration, for example.

13.2 Message Integrity and Access Control: Authentication

Protective measures need to be taken to prevent an active attacker from modifying and replaying SIP requests and responses. The same cryptographic measures that are used to ensure the authenticity of the SIP message also serve to authenticate the originator of the message. However, the "basic" and "digest" authentication mechanism offer authentication only, without message integrity.

Transport-layer or network-layer authentication MAY be used for hop-by-hop authentication. SIP also extends the HTTP WWW-Authenticate (Section 6.49) and Authorization (Section 6.12) header field and their Proxy- counterparts to include cryptographically strong signatures. SIP also supports the HTTP "basic" and "digest" schemes (see Section 14) and other HTTP authentication schemes to be defined that offer a rudimentary mechanism of ascertaining the identity of the caller.

SIP requests MAY be authenticated using the Authorization header field to include a digital signature of certain header fields, the request method and version number and the payload, none of which are modified between client and called user agent. The Authorization header field is used in requests to authenticate the request originator end-to-end to proxies and the called user agent, and in responses to authenticate the called user agent or proxies returning their own failure codes. If required, hop-by-hop authentication can be provided, for example, by the IPSEC Authentication Header.

Generally, SIP authentication is for a specific request URI and realm, a protection domain. Thus, for basic and digest authentication, each such protection domain has its own set of user names and secrets. If a user agent does not care about different request URIs, it makes sense to establish a "global" user name, secret and realm that is the default challenge if a particular request URI does not have its own realm or set of user names. Similarly, SIP entities representing many users, such as PSTN gateways, MAY try a pre-configured global user name and secret when challenged, independent of the request URI.

SIP does not dictate which digital signature scheme is used for authentication, but does define how to provide authentication using PGP in Section 15. As indicated above, SIP implementations MAY also use "basic" and "digest" authentication and other authentication mechanisms defined for HTTP [41]. Note that "basic" authentication has severe security limitations. The following does not apply to these schemes.

To cryptographically sign a SIP request, the order of the SIP header fields is important. When an Authorization header field is present, it indicates that all header fields following the Authorization header field have been included in the signature. Therefore, hop-by-hop header fields which MUST or SHOULD be modified by proxies MUST precede the Authorization header field as they will generally be modified or added-to by proxy servers. Hop-by-hop header fields which MAY be modified by a proxy MAY appear before or after the Authorization header. When they appear before, they MAY be modified by a proxy. When they appear after, they MUST NOT be modified by a proxy. To sign a request, a client constructs a message from the request method (in upper case) followed, without LWS, by the SIP version number, followed, again without LWS, by the request headers to be signed and the message body. The message thus constructed is then signed.

For example, if the SIP request is to be:

```
INVITE sip:watson@boston.bell-telephone.com SIP/2.0
Via: SIP/2.0/UDP 169.130.12.5
Authorization: PGP version=5.0, signature=...
From: A. Bell <sip:a.g.bell@bell-telephone.com>
To: T. A. Watson <sip:watson@bell-telephone.com>
Call-ID: 187602141351@worcester.bell-telephone.com
Subject: Mr. Watson, come here.
Content-Type: application/sdp
Content-Length: ...
v=0
o=bell 53655765 2353687637 IN IP4 128.3.4.5
s=Mr. Watson, come here.
t=0 0
c=IN IP4 135.180.144.94
m=audio 3456 RTP/AVP 0 3 4 5
```

ietf-sip-rfc2543bis-02.ps

Then the data block that is signed is:

```
INVITESIP/2.0From: A. Bell <sip:a.g.bell@bell-telephone.com>
To: T. A. Watson <sip:watson@bell-telephone.com>
Call-ID: 187602141351@worcester.bell-telephone.com
Subject: Mr. Watson, come here.
Content-Type: application/sdp
Content-Length: ...
v=0
o=bell 53655765 2353687637 IN IP4 128.3.4.5
s=Mr. Watson, come here.
t=0 0
c=IN IP4 135.180.144.94
m=audio 3456 RTP/AVP 0 3 4 5
```

Clients wishing to authenticate requests MUST construct the portion of the message below the Authorization header using a canonical form. This allows a proxy to parse the message, take it apart, and reconstruct it, without causing an authentication failure due to extra white space, for example. Canonical form consists of the following rules:

- No short form header fields;
- Header field names are capitalized as shown in this document;
- No white space between the header name and the colon;
- A single space after the colon;
- Line termination with a CRLF;
- No line folding;
- No comma separated lists of header values; each must appear as a separate header;
- Only a single SP between tokens, between tokens and quoted strings, and between quoted strings; no SP after last token or quoted string;
- No LWS between tokens and separators, except as described above for after the colon in header fields;
- The To and From header fields always include the < and > delimiters even if the display-name is empty.

Note that if a message is encrypted and authenticated using a digital signature, when the message is generated encryption is performed before the digital signature is generated. On receipt, the digital signature is checked before decryption.

A client MAY require that a server sign its response by including a **Require**: signed-response request header field. The client indicates the desired authentication method via the WWW-Authenticate header.

The correct behavior in handling unauthenticated responses to a request that requires authenticated responses is described in section 13.2.1.

13.2.1 Trusting responses

There is the possibility that an eavesdropper listens to requests and then injects unauthenticated responses that terminate, redirect or otherwise interfere with a call. (Even encrypted requests contain enough information to fake a response.)

Clients need to be particularly careful with 3xx redirection responses. Thus a client receiving, for example, a 301 (Moved Permanently) which was not authenticated when the public key of the called user agent is known to the client, and authentication was requested in the request SHOULD be treated as suspicious. The correct behavior in such a case would be for the called-user to form a dated response containing the **Contact** field to be used, to sign it, and give this signed stub response to the proxy that will provide the redirection. Thus the response can be authenticated correctly. A client SHOULD NOT automatically redirect such a request to the new location without alerting the user to the authentication failure before doing so.

Another problem might be responses such as 6xx failure responses which would simply terminate a search, or "4xx" and "5xx" response failures.

If TCP is being used, a proxy SHOULD treat 4xx and 5xx responses as valid, as they will not terminate a search. However, fake 6xx responses from a rogue proxy terminate a search incorrectly. 6xx responses SHOULD be authenticated if requested by the client, and failure to do so SHOULD cause such a client to ignore the 6xx response and continue a search.

With UDP, the same problem with 6xx responses exists, but also an active eavesdropper can generate 4xx and 5xx responses that might cause a proxy or client to believe a failure occurred when in fact it did not. Typically 4xx and 5xx responses will not be signed by the called user agent, and so there is no simple way to detect these rogue responses. This problem is best prevented by using hop-by-hop encryption of the SIP request, which removes any additional problems that UDP might have over TCP.

These attacks are prevented by having the client require response authentication and dropping unauthenticated responses. A server user agent that cannot perform response authentication responds using the normal **Require** response of 420 (Bad Extension).

13.3 Callee Privacy

User location and SIP-initiated calls can violate a callee's privacy. An implementation SHOULD be able to restrict, on a per-user basis, what kind of location and availability information is given out to certain classes of callers.

13.4 Known Security Problems

With either TCP or UDP, a denial of service attack exists by a rogue proxy sending 6xx responses. Although a client SHOULD choose to ignore such responses if it requested authentication, a proxy cannot do so. It is obliged to forward the 6xx response back to the client. The client can then ignore the response, but if it repeats the request it will probably reach the same rogue proxy again, and the process will repeat.

14 SIP Authentication using HTTP Basic and Digest Schemes

SIP implementations MAY use HTTP's basic and digest authentication mechanisms (RFC 2617 [41]) to provide a rudimentary form of security. This section overviews usage of these mechanisms in SIP. The basic operation is almost completely identical to that for HTTP [41]. This section outlines this operation, pointing to RFC 2617 [41] for details, and noting the differences when used in SIP.

ietf-sip-rfc2543bis-02.ps

14.1 Framework

The framework for SIP authentication parallels that for HTTP (RFC 2617 [41]). In particular, the BNF for auth-scheme, auth-param, challenge, realm, realm-value, and credentials is identical. The 401 response is used by user agent servers in SIP to challenge the authorization of a user agent client. Additionally, registrars and redirect servers MAY make use of 401 responses for authorization, but proxies MUST NOT, and instead MAY use the 407 response. The requirements for inclusion of the Proxy-Authenticate, Proxy-Authorization, WWW-Authenticate, and Authorization in the various messages is identical to RFC 2617 [41].

Since SIP does not have the concept of a canonical root URL, the notion of protections spaces are interpreted differently for SIP. The realm is a protection domain for all SIP URIs with the same value for the userinfo, host and port part of the SIP Request-URI. For example:

INVITE sip:alice.wonderland@example.com SIP/2.0
WWW-Authenticate: Basic realm="business"

and

INVITE sip:aw@example.com SIP/2.0
WWW-Authenticate: Basic realm="business"

define different protection realms according to this rule.

When a UAC resubmits a request with its credentials after receiving a 401 or 407 response, it MUST increment the **CSeq** header field as it would normally do when sending an updated request.

14.2 Basic Authentication

The rules for basic authentication follow those defined in [41, Section 2] but with the words "origin server" replaced with "user agent server, redirect server, or registrar".

Since SIP URIs are not hierarchical, the paragraph in [41, Section 2] that states that "all paths at or deeper than the depth of the last symbolic element in the path field of the Request-URI also are within the protection space specified by the Basic realm value of the current challenge" does not apply for SIP. SIP clients MAY preemptively send the corresponding Authorization header with requests for SIP URIs within the same protection realm (as defined above) without receipt of another challenge from the server.

14.3 Digest Authentication

The rules for digest authentication follow those defined in [41, Section 3], with "HTTP 1.1" replaced by "SIP/2.0" in addition to the following differences:

1. The URI included in the challenge has the following BNF:

URI = SIP-URL

2. The BNF in RFC 2617 has an error in that the URI is not enclosed in quotation marks. (The example in Section 3.5 is correct.) For SIP, the URI MUST be enclosed in quotation marks.

3. The BNF for digest-uri-value is:

digest-uri-value = Request-URI; as defined in Section 4.3

- 4. The example procedure for choosing a nonce based on Etag does not work for SIP.
- 5. The Authentication-Info and Proxy-Authentication-Info fields are not used in SIP.
- 6. The text in RFC 2617 [41] regarding cache operation does not apply to SIP.
- 7. RFC 2617 [41] requires that a server check that the URI in the request line, and the URI included in the Authorization header, point to the same resource. In a SIP context, these two URI's may actually refer to different users, due to forwarding at some proxy. Therefore, in SIP, a server MAY check that the request-uri in the Authorization header corresponds to a user that the server is willing to accept forwarded or direct calls for.

14.4 Proxy-Authentication

The use of the Proxy-Authentication and Proxy-Authorization parallel that as described in [41, Section 3.6], with one difference. Proxies MUST NOT add the Proxy-Authorization header. 407 (Proxy Authentication Required) responses MUST be forwarded upstream towards the client following the procedures for any other response. It is the client's responsibility to add the Proxy-Authorization header containing credentials for the proxy which has asked for authentication.

If a proxy were to resubmit a request with a Proxy-Authorization header field, it would need to increment the CSeq in the new request. However, this would mean that the UAC which submitted the original request would discard a response from the UAS, as the CSeq value would be different.

See sections 6.32 and 6.33 for additional information on usage of these fields as they apply to SIP. It is also possible that a 401 (Unauthorized) response contains several challenges, from a mixture of proxies and user agent servers, if the request was forked.

15 SIP Security Using PGP

15.1 PGP Authentication Scheme

The "pgp" authentication scheme is based on the model that the client authenticates itself with a request signed with the client's private key. The server can then ascertain the origin of the request if it has access to the public key, preferably signed by a trusted third party. Implementations supporting this scheme MUST implement the definitions and default algorithms of RFC 2440 [42] and MAY implement the older version, based upon PGP 2.6, described in RFC 1991 [39].

15.1.1 The WWW-Authenticate Response Header

WWW-Authenticate	=	"WWW-Authenticate" ":" "pgp" pgp-challenge
pgp-challenge	=	1# pgp-params
pgp-params	=	realm pgp-version pgp-micalgorithm
		pgp-pubalgorithm nonce
realm	=	"realm" "=" realm-value
realm-value	=	quoted-string
pgp-version	=	"version" "="
		<"> digit *("." digit) *alpha <">
pgp-micalgorithm	=	"algorithm" "=" ("md5" "sha1" token
		"ripemd160" "MD2" "TIGER192" "HAVAL-5-160")
pgp-pubalgorithm	=	"pubkey" "=" ("rsa" "rsa-encrypt"
		"rsa-sign" "elgamal" "dsa" token)
nonce	=	"nonce" "=" nonce-value
nonce-value	=	quoted-string

The meanings of the values of the parameters used above are as follows:

- **realm:** A string to be displayed to users so they know which identity to use. This string SHOULD contain at least the name of the host performing the authentication and MAY additionally indicate the collection of users who might have access. An example might be "Users with call-out privileges".
- **pgp-micalgorithm:** The value of this parameter indicates the PGP message integrity check (MIC) to be used to produce the signature. The currently defined values are "md5" for the MD5 checksum, and "sha1" for the SHA.1 algorithm. If this parameter is not present, it is assumed to be "sha1".
- **pgp-pubalgorithm:** The value of this parameter indicates the PGP public-key algorithm to be used for signing and encrypting messages. The currently defined values are "rsa" for the RSA algorithm and "dsa" for the DSA algorithm. If this parameter is not present, it is assumed to be "dsa".
- **pgp-version:** The version of PGP that the client MUST use. Common values are "2.6.2" and "5.0". The default is 5.0.
- **nonce:** A server-specified data string which should be uniquely generated each time a 401 response is returned. It is RECOMMENDED that this string be base64 [43] or hexadecimal data. Specifically, since the string is passed in the header lines as a quoted string, the double-quote character is not allowed. The contents of the nonce are implementation dependent. The quality of the implementation depends on a good choice. Since the nonce is used only to prevent replay attacks and is signed, a time stamp in units convenient to the server is sufficient.

Replay attacks within the duration of the call setup are of limited interest, so that timestamps with a resolution of a few seconds are often sufficient. In that case, the server does not have to keep a record of the nonces.

Example:

ietf-sip-rfc2543bis-02.ps

```
WWW-Authenticate: pgp version="5.0"
  realm="Your Startrek identity, please", algorithm=md5,
  nonce="913082051"
```

15.1.2 The Authorization Request Header

The client is expected to retry the request, passing an Authorization header line, which is defined as follows.

Authorization	=	"Authorization" ":" "pgp" # pgp-response
pgp-response	=	realm pgp-version pgp-signature
		signed-by nonce
pgp-signature	=	"signature" "=" quoted-string
signed-by	=	"signed-by" "=" <"> URI <">

The client MUST increment the CSeq header before resubmitting the request. The signature MUST correspond to the From header of the request unless the signed-by parameter is provided.

pgp-signature: The PGP ASCII-armored signature [39] and [42], as it appears between the "BEGIN PGP MESSAGE" and "END PGP MESSAGE" delimiters, without the version indication. The signature is included without any linebreaks.

The signature is computed, in order, across the nonce (if present), realm, request method, request version and header fields following the Authorization header and the message body, in the same order as they appear in the message. The nonce, realm, request method and version are prepended to the header fields without any white space. The signature is computed across the headers as sent, and the terminating CRLF. The CRLF following the Authorization header is NOT included in the signature.

UACs MAY attempt to authenticate themselves without a nonce on the first INVITE request rather than waiting for a 401 response if the UAC knows, e.g., from past requests or local configuration, that the UAS supports PGP authentication. A server MAY be configured not to generate nonces only if replay attacks are not a concern.

Not generating nonces avoids the additional set of request, 401 response and ACK messages and reduces delay by one round-trip time.

Using the ASCII-armored version is about 25% less space-efficient than including the binary signature, but it is significantly easier for the receiver to piece together. Versions of the PGP program always include the full (compressed) signed text in their output unless ASCII-armored mode (-sta) is specified. Typical signatures are about 200 bytes long. – The PGP signature mechanism allows the client to simply pass the request to an external PGP program. This relies on the requirement that proxy servers are not allowed to reorder or change header fields.

realm: The realm is copied from the corresponding WWW-Authenticate header field parameter.

signed-by: If and only if the request was not signed by the entity listed in the From header, the signed-by header indicates the name of the signing entity, expressed as a URI.

ietf-sip-rfc2543bis-02.ps

Receivers of signed SIP messages SHOULD discard any end-to-end header fields above the Authorization header, as they may have been maliciously added en route by a proxy.

Example:

```
Authorization: pgp version="5.0",
 realm="Your Startrek identity, please",
 nonce="913082051",
 signature="iQB1AwUBNNJiUaYBnHmiiQh1AQFYsgL/Wt3dk6TWK81/b0gcNDf
 VAUGU4rhEBW972IPxFS0Z94L1qhCLInTPaqhHFw1cb31B01rA0RhpV4t5yCdUt
 SRYBSkOK2905e1K1FeW23EzYPVUm2T1DAhbcjbMdfC+KLFX
 =aIrx"
```

15.2 PGP Encryption Scheme

The PGP encryption scheme uses the following syntax:

Encryption	=	"Encryption" ":" "pgp" pgp-eparams
pgp-eparams	=	1#(pgp-version pgp-encoding)
pgp-encoding	=	"encoding" "=" "ascii" token

encoding: Describes the encoding or "armor" used by PGP. The value "ascii" refers to the standard PGP ASCII armor, without the lines containing "BEGIN PGP MESSAGE" and "END PGP MESSAGE" and without the version identifier. By default, the encrypted part is included as binary.

Example:

Encryption: pgp version="2.6.2", encoding="ascii"

15.3 Response-Key Header Field for PGP

Response-Key	=	"Response-Key" ":" "pgp" pgp-rparams
pgp-rparams	=	1# (pgp-version pgp-encoding pgp-key)
pgp-key	=	"key" "=" quoted-string

If ASCII encoding has been requested via the encoding parameter, the key parameter contains the user's public key as extracted from the pgp key ring with the "pgp -kxa *user*".

Example:

```
Response-Key: pgp version="2.6.2", encoding="ascii",
key="mQBtAzNWHNYAAAEDAL7QvAdK2utY05wuUG+ItYK5tCF8HNJM60sU4rLaV+eUnkMk
mOmJWtc2wXcZx1XaXb2lkydTQOesrUR75IwNXBuZXPEIMThEa5WLsT7VLme7njnx
sE86SgWmAZx5ookIdQAFEbQxSGVubmluZyBTY2h1bHpyaW5uZSA8c2NodWx6cmlu
bmVAY3MuY29sdW1iaWEuZWR1Pg==
=+y19"
```

ietf-sip-rfc2543bis-02.ps

16 Examples

In the following examples, we often omit the message body and the corresponding Content-Length and Content-Type headers for brevity.

16.1 Registration

A user at host saturn.bell-tel.com registers on start-up, via multicast, with the local SIP server named bell-tel.com. In the example, the user agent on saturn expects to receive SIP requests on UDP port 3890.

```
C->S: REGISTER sip:bell-tel.com SIP/2.0
Via: SIP/2.0/UDP saturn.bell-tel.com
From: <sip:watson@bell-tel.com>;tag=19
To: sip:watson@bell-tel.com
Call-ID: 70710@saturn.bell-tel.com
CSeq: 1 REGISTER
Contact: <sip:watson@saturn.bell-tel.com:3890;transport=udp>
Expires: 7200
```

The registration expires after two hours. Any future invitations for watson@bell-tel.com arriving at sip.bell-tel.com will now be redirected to watson@saturn.bell-tel.com, UDP port 3890.

If Watson wants to be reached elsewhere, say, an on-line service he uses while traveling, he updates his reservation after first cancelling any existing locations:

```
C->S: REGISTER sip:bell-tel.com SIP/2.0
Via: SIP/2.0/UDP saturn.bell-tel.com
From: <sip:watson@bell-tel.com>;tag=19
To: sip:watson@bell-tel.com
Call-ID: 70710@saturn.bell-tel.com
CSeq: 2 REGISTER
Contact: *
Expires: 0
C->S: REGISTER sip:bell-tel.com SIP/2.0
Via: SIP/2.0/UDP saturn.bell-tel.com
From: <sip:watson@bell-tel.com>;tag=19
To: sip:watson@bell-tel.com
Call-ID: 70710@saturn.bell-tel.com
CSeq: 3 REGISTER
```

Contact: sip:tawatson@example.com

Now, the server will forward any request for Watson to the server at example.com, using the Request-URI tawatson@example.com. For the server at example.com to reach Watson, he will need to send

a REGISTER there, or inform the server of his current location through some other means.

It is possible to use third-party registration. Here, the secretary jon.diligent registers his boss, T. Watson:

```
C->S: REGISTER sip:bell-tel.com SIP/2.0
Via: SIP/2.0/UDP pluto.bell-tel.com
From: <sip:jon.diligent@bell-tel.com>;tag=7
To: sip:watson@bell-tel.com
Call-ID: 17320@pluto.bell-tel.com
CSeq: 1 REGISTER
Contact: sip:tawatson@example.com
```

The request could be sent to either the registrar at bell-tel.com or the server at example.com. In the latter case, the server at example.com would proxy the request to the address indicated in the Request-URI. Then, Max-Forwards header could be used to restrict the registration to that server.

16.2 Invitation to a Multicast Conference

The first example invites bob@example.com to a multicast session. All examples use the Session Description Protocol (SDP) (RFC 2327 [6]) as the session description format.

16.2.1 Request

```
C->S: INVITE sip:bob@one.example.com SIP/2.0
      Via: SIP/2.0/UDP sip.example.com;branch=7c337f30d7ce.1
        ;maddr=239.128.16.254;ttl=16
      Via: SIP/2.0/UDP mouse.wonderland.com
      From: Alice <sip:alice@wonderland.com>;tag=1
      To: Bob <sip:bob@example.com>
      Call-ID: 602214199@mouse.wonderland.com
      CSeq: 1 INVITE
      Contact: Alice <sip:alice@mouse.wonderland.com>
      Subject: SIP will be discussed, too
      Content-Type: application/sdp
      Content-Length: 187
      v=0
      o=user1 53655765 2353687637 IN IP4 128.3.4.5
      s=Mbone Audio
      t=3149328700 0
      i=Discussion of Mbone Engineering Issues
      e=mbone@somewhere.com
      c=IN IP4 224.2.0.1/127
      t=0 0
      m=audio 3456 RTP/AVP 0
      a=rtpmap:0 PCMU/8000
```

The From request header above states that the request was initiated by alice@wonderland.com and addressed to bob@example.com (From header fields). The Via fields list the hosts along the path from invitation initiator (the last element of the list) towards the callee. In the example above, the message was last multicast to the administratively scoped group 239.128.16.254 with a ttl of 16 from the host sip.example.com. The second Via header field indicates that it was originally sent from the outbound proxy mouse.wonderland.com. The Request-URI indicates that the request is currently being being addressed to bob@one.example.com, the local address that the SIP server for the example.com domain looked up for the callee.

In this case, the session description is using the Session Description Protocol (SDP), as stated in the Content-Type header.

The header is terminated by an empty line and is followed by a message body containing the session description.

16.2.2 Response

The called user agent, directly or indirectly through proxy servers, indicates that it is alerting ("ringing") the called party:

```
S->C: SIP/2.0 180 Ringing
Via: SIP/2.0/UDP csvax.cs.caltech.edu;branch=7c337f30d7ce.1
;maddr=239.128.16.254;tt1=16
Via: SIP/2.0/UDP north.east.isi.edu
From: Alice <sip:alice@wonderland.com>;tag=1
To: Bob <sip:bob@example.com> ;tag=3141593
Call-ID: 602214199@mouse.wonderland.com
CSeq: 1 INVITE
```

A sample response to the invitation is given below. The first line of the response states the SIP version number, that it is a 200 (OK) response, which means the request was successful. The Via headers are taken from the request, and entries are removed hop by hop as the response retraces the path of the request. A new authentication field MAY be added by the invited user's agent if required. The Call-ID is taken directly from the original request, along with the remaining fields of the request message. The original sense of From field is preserved (i.e., it is the session initiator).

In addition, the **Contact** header gives details of the host where the user was located, or alternatively the relevant proxy contact point which should be reachable from the caller's host.

```
S->C: SIP/2.0 200 OK
Via: SIP/2.0/UDP csvax.cs.caltech.edu;branch=7c337f30d7ce.1
;maddr=239.128.16.254;tt1=16
Via: SIP/2.0/UDP north.east.isi.edu
From: Alice <sip:alice@wonderland.com>;tag=1
To: Bob <sip:bob@example.com> ;tag=3141593
Call-ID: 602214199@mouse.wonderland.com
CSeq: 1 INVITE
Contact: <sip:bob@one.example.com>
```

The caller confirms the invitation by sending an ACK request to the location named in the Contact header:

```
C->S: ACK sip:bob@one.example.com SIP/2.0
Via: SIP/2.0/UDP north.east.isi.edu
From: Alice <sip:alice@wonderland.com>;tag=1
To: Bob <sip:bob@example.com> ;tag=3141593
Call-ID: 602214199@mouse.wonderland.com
CSeq: 1 ACK
```

16.3 Two-party Call

For two-party Internet phone calls, the response must contain a description of where to send the data. In the example below, Bell calls Watson. Bell indicates that he can receive RTP audio codings 0 (PCMU), 3 (GSM), 4 (G.723) and 5 (DVI4).

```
C->S: INVITE sip:watson@boston.bell-tel.com SIP/2.0
      Via: SIP/2.0/UDP kton.bell-tel.com
      From: A. Bell <sip:a.g.bell@bell-tel.com>;tag=3
      To: T. Watson <sip:watson@bell-tel.com>
      Call-ID: 662606876@kton.bell-tel.com
      CSeq: 1 INVITE
      Contact: <sip:a.g.bell@kton.bell-tel.com>
      Subject: Mr. Watson, come here.
      Content-Type: application/sdp
      Content-Length: ...
      v=0
      o=bell 53655765 2353687637 IN IP4 128.3.4.5
      s=Mr. Watson, come here.
      t=3149328600 0
      c=IN IP4 kton.bell-tel.com
      m=audio 3456 RTP/AVP 0 3 4 5
      a=rtpmap:0 PCMU/8000
      a=rtpmap:3 GSM/8000
      a=rtpmap:4 G723/8000
      a=rtpmap:5 DVI4/8000
S->C: SIP/2.0 100 Trying
      Via: SIP/2.0/UDP kton.bell-tel.com
      From: A. Bell <sip:a.g.bell@bell-tel.com>;tag=3
      To: T. Watson <sip:watson@bell-tel.com> ;tag=37462311
      Call-ID: 662606876@kton.bell-tel.com
      CSeq: 1 INVITE
      Content-Length: 0
```

S->C: SIP/2.0 180 Ringing Via: SIP/2.0/UDP kton.bell-tel.com From: A. Bell <sip:a.g.bell@bell-tel.com>;tag=3 To: T. Watson <sip:watson@bell-tel.com>;tag=37462311 Call-ID: 662606876@kton.bell-tel.com CSeq: 1 INVITE Content-Length: 0

- S->C: SIP/2.0 182 Queued, 2 callers ahead Via: SIP/2.0/UDP kton.bell-tel.com From: A. Bell <sip:a.g.bell@bell-tel.com>;tag=3 To: T. Watson <sip:watson@bell-tel.com> ;tag=37462311 Call-ID: 662606876@kton.bell-tel.com CSeq: 1 INVITE Content-Length: 0
- S->C: SIP/2.0 182 Queued, 1 caller ahead Via: SIP/2.0/UDP kton.bell-tel.com From: A. Bell <sip:a.g.bell@bell-tel.com>;tag=3 To: T. Watson <sip:watson@bell-tel.com> ;tag=37462311 Call-ID: 662606876@kton.bell-tel.com CSeq: 1 INVITE Content-Length: 0

```
S->C: SIP/2.0 200 OK
```

```
Via: SIP/2.0/UDP kton.bell-tel.com
From: A. Bell <sip:a.g.bell@bell-tel.com>;tag=3
To: <sip:watson@bell-tel.com> ;tag=37462311
Call-ID: 662606876@kton.bell-tel.com
CSeq: 1 INVITE
Contact: sip:watson@boston.bell-tel.com
Content-Type: application/sdp
Content-Length: ...
```

```
v=0
o=watson 4858949 4858949 IN IP4 192.1.2.3
s=I'm on my way
t=3149329600 0
c=IN IP4 boston.bell-tel.com
m=audio 5004 RTP/AVP 0 3
a=rtpmap:0 PCMU/8000
a=rtpmap:3 GSM/8000
```

The example illustrates the use of informational status responses. Here, the reception of the call is confirmed immediately (100), then, possibly after some database mapping delay, the call rings (180) and is then queued, with periodic status updates.

Watson can only receive PCMU and GSM. Note that Watson's list of codecs may or may not be a subset of the one offered by Bell, as each party indicates the data types it is willing to receive. Watson will send audio data to port 3456 at c.bell-tel.com, Bell will send to port 5004 at boston.bell-tel.com.

By default, the media session is one RTP session. Watson will receive RTCP packets on port 5005, while Bell will receive them on port 3457.

Since the two sides have agreed on the set of media, Bell confirms the call without enclosing another session description:

```
C->S: ACK sip:watson@boston.bell-tel.com SIP/2.0
Via: SIP/2.0/UDP kton.bell-tel.com
From: A. Bell <sip:a.g.bell@bell-tel.com>;tag=3
To: T. Watson <sip:watson@bell-tel.com> ;tag=37462311
Call-ID: 3298420296@kton.bell-tel.com
CSeq: 1 ACK
```

16.4 Terminating a Call

To terminate a call, caller or callee can send a BYE request:

```
C->S: BYE sip:watson@boston.bell-tel.com SIP/2.0
Via: SIP/2.0/UDP kton.bell-tel.com
From: A. Bell <sip:a.g.bell@bell-tel.com>;tag=3
To: T. A. Watson <sip:watson@bell-tel.com> ;tag=37462311
Call-ID: 3298420296@kton.bell-tel.com
CSeq: 2 BYE
```

If the callee wants to abort the call, it simply reverses the To and From fields. Note that it is unlikely that a BYE from the callee will traverse the same proxies as the original INVITE.

16.5 Forking Proxy

In this example, Bell (a.g.bell@bell-tel.com) (C), currently seated at host c.bell-tel.com wants to call Watson (t.watson@ieee.org). At the time of the call, Watson is logged in at two work-stations, t.watson@x.bell-tel.com (X) and watson@y.bell-tel.com (Y), and has registered with the IEEE proxy server (P) called sip.ieee.org. The IEEE server also has a registration for the home machine of Watson, at watson@h.bell-tel.com (H), as well as a permanent registration at watson@acm.org (A). For brevity, the examples omit the message bodies containing the session descriptions.

Bell's user agent sends the invitation to the SIP server for the ieee.org domain:

C->P: INVITE sip:t.watson@ieee.org SIP/2.0 Via: SIP/2.0/UDP c.bell-tel.com

```
From: A. Bell <sip:a.g.bell@bell-tel.com>;tag=3
To: T. Watson <sip:t.watson@ieee.org>
Call-ID: 31415@c.bell-tel.com
CSeq: 1 INVITE
Contact: a.g.bell@c.bell-tel.com
```

The SIP server at ieee.org tries the four addresses in parallel. It sends the following message to the home machine:

```
P->H: INVITE sip:watson@h.bell-tel.com SIP/2.0
Via: SIP/2.0/UDP sip.ieee.org ;branch=3d8a50dbf5a28d.1
Via: SIP/2.0/UDP c.bell-tel.com
From: A. Bell <sip:a.g.bell@bell-tel.com>;tag=3
To: T. Watson <sip:t.watson@ieee.org>
Call-ID: 31415@c.bell-tel.com
CSeq: 1 INVITE
Contact: a.g.bell@c.bell-tel.com
```

This request immediately yields a 404 (Not Found) response, since Watson is not currently logged in at home:

```
H->P: SIP/2.0 404 Not Found
Via: SIP/2.0/UDP sip.ieee.org ;branch=3d8a50dbf5a28d.1
Via: SIP/2.0/UDP c.bell-tel.com
From: A. Bell <sip:a.g.bell@bell-tel.com>;tag=3
To: T. Watson <sip:t.watson@ieee.org>;tag=87454273
Call-ID: 31415@c.bell-tel.com
CSeq: 1 INVITE
```

The proxy ACKs the response so that host H can stop retransmitting it:

```
P->H: ACK sip:watson@h.bell-tel.com SIP/2.0
Via: SIP/2.0/UDP sip.ieee.org ;branch=3d8a50dbf5a28d.1
From: A. Bell <sip:a.g.bell@bell-tel.com>;tag=3
To: T. Watson <sip:t.watson@ieee.org>;tag=87454273
Call-ID: 31415@c.bell-tel.com
CSeq: 1 ACK
```

Also, P attempts to reach Watson through the ACM server:

```
P->A: INVITE sip:watson@acm.org SIP/2.0
Via: SIP/2.0/UDP sip.ieee.org ;branch=3d8a50dbf5a28d.2
Via: SIP/2.0/UDP c.bell-tel.com
From: A. Bell <sip:a.g.bell@bell-tel.com>;tag=3
To: T. Watson <sip:t.watson@ieee.org>
```

Call-ID: 31415@c.bell-tel.com CSeq: 1 INVITE Contact: a.g.bell@c.bell-tel.com

In parallel, the next attempt proceeds, with an INVITE to X and Y:

```
P->X: INVITE sip:t.watson@x.bell-tel.com SIP/2.0
              SIP/2.0/UDP sip.ieee.org ;branch=3d8a50dbf5a28d.3
     Via:
     Via:
              SIP/2.0/UDP c.bell-tel.com
            A. Bell <sip:a.g.bell@bell-tel.com>;tag=3
     From:
     то:
             T. Watson <sip:t.watson@ieee.org>
     Call-ID: 31415@c.bell-tel.com
     CSeq: 1 INVITE
     Contact: a.g.bell@c.bell-tel.com
P->Y: INVITE sip:watson@y.bell-tel.com SIP/2.0
          SIP/2.0/UDP sip.ieee.org ;branch=3d8a50dbf5a28d.4
     Via:
     Via:
            SIP/2.0/UDP c.bell-tel.com
     From:
            A. Bell <sip:a.q.bell@bell-tel.com>;taq=3
     To: T. Watson <sip:t.watson@ieee.org>
     Call-ID: 31415@c.bell-tel.com
     CSeq:
              1 INVITE
     Contact: a.g.bell@c.bell-tel.com
```

As it happens, both Watson at X and a colleague in the other lab at host Y hear the phones ringing and pick up. Both X and Y return 200s via the proxy to Bell.

```
X->P: SIP/2.0 200 OK
     Via: SIP/2.0/UDP sip.ieee.org ;branch=3d8a50dbf5a28d.3
     Via:
             SIP/2.0/UDP c.bell-tel.com
             A. Bell <sip:a.g.bell@bell-tel.com>;tag=3
     From:
              T. Watson <sip:t.watson@ieee.org> ;tag=192137601
     то:
     Call-ID: 31415@c.bell-tel.com
     CSeq: 1 INVITE
     Contact: sip:t.watson@x.bell-tel.com
Y->P: SIP/2.0 200 OK
     Via: SIP/2.0/UDP sip.ieee.org ;branch=3d8a50dbf5a28d.4
     Via:
             SIP/2.0/UDP c.bell-tel.com
     Contact: sip:t.watson@y.bell-tel.com
            A. Bell <sip:a.g.bell@bell-tel.com>;tag=3
     From:
     То:
             T. Watson <sip:t.watson@ieee.org> ;tag=35253448
     Call-ID: 31415@c.bell-tel.com
     CSeq: 1 INVITE
```

ietf-sip-rfc2543bis-02.ps

Both responses are forwarded to Bell, using the Via information. At this point, the ACM server is still searching its database. P can now cancel this attempt:

```
P->A: CANCEL sip:watson@acm.org SIP/2.0
Via: SIP/2.0/UDP sip.ieee.org ;branch=3d8a50dbf5a28d.2
From: A. Bell <sip:a.g.bell@bell-tel.com>;tag=3
To: T. Watson <sip:t.watson@ieee.org>
Call-ID: 31415@c.bell-tel.com
CSeq: 1 CANCEL
```

The ACM server gladly stops its neural-network database search and responds with a 200. The 200 will not travel any further, since P is the last Via stop.

```
A->P: SIP/2.0 200 OK
```

Via:	<pre>SIP/2.0/UDP sip.ieee.org ;branch=3d8a50dbf5a28d.2</pre>
From:	A. Bell <sip:a.g.bell@bell-tel.com>;tag=3</sip:a.g.bell@bell-tel.com>
To:	T. Watson <sip:t.watson@ieee.org></sip:t.watson@ieee.org>
Call-ID:	31415@c.bell-tel.com
CSeq:	1 CANCEL

In addition, P responds to the original INVITE request with a 487 (Request Terminated):

A->P:	SIP/2.0	487 Request Terminated
	Via:	SIP/2.0/UDP sip.ieee.org ;branch=3d8a50dbf5a28d.2
	Via:	SIP/2.0/UDP c.bell-tel.com
	From:	A. Bell <sip:a.g.bell@bell-tel.com>;tag=3</sip:a.g.bell@bell-tel.com>
	То:	T. Watson <sip:t.watson@ieee.org></sip:t.watson@ieee.org>
	Call-ID:	31415@c.bell-tel.com
	CSeq:	1 INVITE

This response terminates at P.

Bell gets the two 200 responses from X and Y in short order and sends and ACK to both directly. Bell can now keep both call legs or terminate one with a BYE request. Here, he temporarily keeps both to determine where the real Watson is located.

```
C->X: ACK sip:t.watson@x.bell-tel.com SIP/2.0
                SIP/2.0/UDP c.bell-tel.com
      Via:
                A. Bell <sip:a.g.bell@bell-tel.com>;tag=3
      From:
                T. Watson <sip:t.watson@ieee.org>;tag=192137601
      то:
      Call-ID:
                31415@c.bell-tel.com
      CSeq:
                1 ACK
C->Y: ACK sip:watson@y.bell-tel.com SIP/2.0
      Via:
                SIP/2.0/UDP c.bell-tel.com
      From:
                A. Bell <sip:a.g.bell@bell-tel.com>;tag=3
```

Expires April 2001

```
To: T. Watson <sip:t.watson@ieee.org>;tag=35253448
Call-ID: 31415@c.bell-tel.com
CSeq: 1 ACK
```

After a brief discussion between Bell with X and Y, it becomes clear that Watson is at X. (Note that this is not a three-way call; only Bell can talk to X and Y, but X and Y cannot talk to each other.) Thus, Bell sends a BYE to Y, which is replied to:

```
C->Y: BYE sip:watson@y.bell-tel.com SIP/2.0
     Via:
              SIP/2.0/UDP c.bell-tel.com
     From:
               A. Bell <sip:a.q.bell@bell-tel.com>;tag=3
     То:
               T. Watson <sip:t.watson@ieee.org>;tag=35253448
     Call-ID: 31415@c.bell-tel.com
     CSeq:
               2 BYE
Y->C: SIP/2.0 200 OK
              SIP/2.0/UDP c.bell-tel.com
     Via:
               A. Bell <sip:a.q.bell@bell-tel.com>;tag=3
     From:
     То:
               T. Watson <sip:t.watson@ieee.org>;tag=35253448
     Call-ID: 31415@c.bell-tel.com
               2 BYE
     CSeq:
```

16.6 Redirects

Replies with status codes 301 (Moved Permanently) or 302 (Moved Temporarily) specify another location using the Contact field. Continuing our earlier example, the server P at ieee.org decides to redirect rather than proxy the request:

```
P->C: SIP/2.0 302 Moved temporarily
Via: SIP/2.0/UDP c.bell-tel.com
From: A. Bell <sip:a.g.bell@bell-tel.com>;tag=3
To: T. Watson <sip:t.watson@ieee.org>;tag=72538263
Call-ID: 31415@c.bell-tel.com
CSeq: 1 INVITE
Contact: sip:watson@h.bell-tel.com,
sip:watson@acm.org, sip:t.watson@x.bell-tel.com,
sip:watson@y.bell-tel.com
```

As another example, assume Alice (A) wants to delegate her calls to Bob (B) while she is on vacation until July 29th, 1998. Any calls meant for her will reach Bob with Alice's **To** field, indicating to him what role he is to play. Charlie (C) calls Alice (A), whose server returns:

A->C: SIP/2.0 302 Moved temporarily
 From: Charlie <sip:charlie@caller.com>;tag=5
 To: Alice <sip:alice@wonderland.com> ;tag=2332462

Call-ID: 27182@caller.com Contact: sip:bob@example.com Expires: Wed, 29 Jul 1998 9:00:00 GMT CSeq: 1 INVITE

Charlie then sends the following request to the SIP server of the example.com domain. Note that the server at example.com forwards the request to Bob based on the Request-URI.

```
C->B: INVITE sip:bob@example.com SIP/2.0
Via: SIP/2.0/UDP h.caller.com
From: <sip:charlie@caller.com>;tag=5
To: sip:alice@wonderland.com
Call-ID: 27182@caller.com
CSeq: 2 INVITE
Contact: sip:charlie@h.caller.com
```

In the third redirection example, we assume that all outgoing requests are directed through a local firewall F ("outbound proxy") at caller.com, with Charlie again inviting Alice:

```
C->F: INVITE sip:alice@wonderland.com SIP/2.0
Via: SIP/2.0/UDP h.caller.com
From: <sip:charlie@caller.com>;tag=5
To: Alice <sip:alice@wonderland.com>
Call-ID: 27182@caller.com
CSeq: 1 INVITE
Contact: sip:charlie@h.caller.com
```

The local firewall at caller.com happens to be overloaded and thus redirects the call from Charlie to a secondary server S:

```
F->C: SIP/2.0 302 Moved temporarily
Via: SIP/2.0/UDP h.caller.com
From: <sip:charlie@caller.com>;tag=5
To: Alice <sip:alice@wonderland.com>
Call-ID: 27182@caller.com
CSeq: 1 INVITE
Contact: <sip:alice@wonderland.com:5080;maddr=spare.caller.com>
```

Based on this response, Charlie directs the same invitation to the secondary server spare.caller.com at port 5080, but maintains the same Request-URI as before:

```
C->S: INVITE sip:alice@wonderland.com SIP/2.0
Via: SIP/2.0/UDP h.caller.com
From: <sip:charlie@caller.com>;tag=5
To: Alice <sip:alice@wonderland.com>
```

Call-ID: 27182@caller.com CSeq: 2 INVITE Contact: sip:charlie@h.caller.com

16.7 Negotiation

An example of a 606 (Not Acceptable) response is:

```
S->C: SIP/2.0 606 Not Acceptable
      Via: SIP/2.0/UDP c.bell-tel.com
      From: A. Bell <sip:a.g.bell@bell-tel.com>;tag=3
      To: T. Watson <sip:t.watson@ieee.org> ;tag=7434264
      Call-ID: 14142@c.bell-tel.com
      CSeq: 1 INVITE
      Warning: 370 "Insufficient bandwidth (only have ISDN)",
        305 "Incompatible media format",
        330 "Multicast not available"
      Content-Type: application/sdp
      Content-Length: ...
      v=0
      o=c 3149329138 3149329165 IN IP4 38.245.76.2
      s=Let's talk
      t=3149328630 0
      b=CT:128
      c=IN IP4 x.bell-tel.com
      m=audio 3456 RTP/AVP 5 0 7
      a=rtpmap:5 DVI4/8000
      a=rtpmap:0 PCMU/8000
      a=rtpmap:7 LPC/8000
      m=video 2232 RTP/AVP 31
      a=rtpmap:31 H261/90000
```

In this example, the original request specified a bandwidth that was higher than the access link could support, requested multicast, and requested a set of media encodings. The response states that only 128 kb/s is available and that (only) DVI, PCM or LPC audio could be supported in order of preference.

The response also states that multicast is not available. In such a case, it might be appropriate to set up a transcoding gateway and re-invite the user.

16.8 OPTIONS Request

A caller Alice can use an OPTIONS request to find out the capabilities of a potential callee Bob, without "ringing" the designated address. Bob returns a description indicating that he is capable of receiving audio encodings PCM mu-law (RTP payload type 0), 1016 (payload type 1), GSM (payload type 3), and SX7300/8000 (dynamic payload type 99), and video encodings H.261 (payload type 31) and H.263 (payload

```
type 34).
```

```
C->S: OPTIONS sip:bob@example.com SIP/2.0
Via: SIP/2.0/UDP cat.wonderland.com
From: Alice <sip:alice@wonderland.com>;tag=1
To: Bob <sip:bob@example.com>
Call-ID: 6378@cat.wonderland.com
CSeq: 1 OPTIONS
Accept: application/sdp
```

```
S->C: SIP/2.0 200 OK
```

```
From: Alice <sip:alice@wonderland.com>;tag=1
To: Bob <sip:bob@example.com> ;tag=376364382
Call-ID: 6378@cat.wonderland.com
Content-Length: 81
Content-Type: application/sdp
```

```
v=0
o=alice 3149329138 3149329165 IN IP4 24.124.37.3
s=Security problems
t=3149328650 0
c=IN IP4 24.124.37.3
m=audio 0 RTP/AVP 0 1 3 99
a=rtpmap:0 PCMU/8000
a=rtpmap:1 1016/8000
a=rtpmap:3 GSM/8000
a=rtpmap:99 SX7300/8000
m=video 0 RTP/AVP 31 34
a=rtpmap:31 H261/90000
a=rtpmap:34 H263/90000
```

A Minimal Implementation

A.1 Transport Protocol Support

User agents and stateless proxies MUST support UDP and MAY support TCP or other transport protocols, stateful proxies MUST support both UDP and TCP.

A.2 Client

All clients MUST be able to generate the INVITE and ACK requests. Clients MUST generate and parse the Call-ID, Content-Length, Content-Type, CSeq, From and To headers. Clients MUST also parse the Require header. A minimal implementation MUST understand SDP (RFC 2327, [6]). It MUST be able to recognize the status code classes 1 through 6 and act accordingly.

The following capability sets build on top of the minimal implementation described in the previous

paragraph. In general, each capability listed below builds on the ones above it:

- **Basic:** A basic implementation adds support for the BYE method to allow the interruption of a pending call attempt. It includes a User-Agent header in its requests and indicates its preferred language in the Accept-Language header.
- **Redirection:** To support call forwarding, a client needs to be able to understand the **Contact** header, but only the SIP-URL part, not the parameters.
- **Firewall-friendly:** A firewall-friendly client understands the Route and Record-Route header fields and can be configured to use a local proxy for all outgoing requests.
- **Negotiation:** A client MUST be able to request the OPTIONS method and understand the 380 (Alternative Service) status and the Contact parameters to participate in terminal and media negotiation. It SHOULD be able to parse the Warning response header to provide useful feedback to the caller.
- Authentication: If a client wishes to invite callees that require caller authentication, it MUST be able to recognize the 401 (Unauthorized) status code, MUST be able to generate the Authorization request header and MUST understand the WWW-Authenticate response header.

If a client wishes to use proxies that require caller authentication, it MUST be able to recognize the 407 (Proxy Authentication Required) status code, MUST be able to generate the Proxy-Authorization request header and understand the Proxy-Authenticate response header.

A.3 Server

A minimally compliant server implementation MUST understand the INVITE, ACK, OPTIONS and BYE requests. A proxy server MUST also understand CANCEL. It MUST parse and generate, as appropriate, the Call-ID, Content-Length, Content-Type, CSeq, Expires, From, Max-Forwards, Require, To and Via headers. It MUST echo the CSeq and Timestamp headers in the response. It SHOULD include the Server header in its responses.

A.4 Header Processing

Table 6 lists the headers that different implementations support. UAC refers to a user-agent client (calling user agent), UAS to a user-agent server (called user-agent).

The fields in the table have the following meaning. Type is as in Table 4 and 5. "-" indicates the field is not meaningful to this system (although it might be generated by it). "m" indicates the field MUST be understood. "b" indicates the field SHOULD be understood by a basic implementation. "r" indicates the field SHOULD be understood if the system claims to understand redirection. "a" indicates the field SHOULD be understood if the system claims to support authentication. "e" indicates the field SHOULD be understood if the system claims to support authentication. "e" indicates the field SHOULD be understood if the system claims to support authentication. "e" indicates the field SHOULD be understood if the system claims to support authentication. "e" indicates the field SHOULD be understood if the system claims to support authentication. "e" indicates the field SHOULD be understood if the system claims to support authentication. "e" indicates the field SHOULD be understood if the system claims to support authentication. "e" indicates the field SHOULD be understood if the system claims to support authentication. "e" indicates the field SHOULD be understood if the system claims to support encryption. "o" indicates support of the field is purely optional. Headers whose support is optional for all implementations are not shown.

B Usage of the Session Description Protocol (SDP)

This section describes the use of the Session Description Protocol (SDP) (RFC 2327 [6]). SDP is identified as Content-Type "application/sdp". Each SIP message body may only contain one SDP message unless the

INTERNET-DRAFT

	type	UAC	proxy	UAS	registrar
Accept	R	-	0	m	m
Accept-Encoding	R	-	-	m	m
Accept-Language	R	-	b	b	b
Allow	405	0	-	-	-
Authorization	R	а	0	а	а
Call-ID	g	m	m	m	m
Contact	R	-	-	m	m
Contact	r	m	r	-	-
Content-Encoding	g	m	-	m	m
Content-Length	g	m	m	m	m
Content-Type	g	m	-	m	m
CSeq	g	m	m	m	m
Encryption	g	e	-	e	e
Expires	g	-	0	0	m
From	g	m	0	m	m
Max-Forwards	R	-	b	-	-
Proxy-Authenticate	407	а	-	-	-
Proxy-Authorization	R	-	а	-	-
Proxy-Require	R	-	m	-	-
Require	R	m	-	m	m
Response-Key	R	-	-	e	e
Route	R	-	m	-	-
Timestamp	g	0	0	m	m
То	g	m	m	m	m
Unsupported	r	b	b	-	-
User-Agent	g	b	-	b	-
Via	g	m	m	m	m
WWW-Authenticate	401	а	-	-	-

Table 6: Header Field Processing Requirements

SIP message body is of type "multipart". SDP messages in later SIP request supersede earlier ones for the same call leg.

B.1 Configuring Media Streams

The caller and callee align their media descriptions so that the nth media stream ("m=" line) in the caller's session description corresponds to the nth media stream in the callee's description.

All media descriptions SHOULD contain "a=rtpmap" mappings from RTP payload types to encodings.

This allows easier migration away from static payload types.

User agents MUST NOT reuse dynamic payload types for different encodings when issuing a re-INVITE.

If the callee wants to neither send nor receive a stream offered by the caller, the callee sets the port

number of that stream to zero in its media description.

There currently is no other way than port zero for the callee to refuse a bidirectional stream offered by the caller. Both caller and callee need to be aware what media tools are to be started.

For example, assume that the caller Alice has included the following description in her INVITE request. It includes a bidirectional audio stream and two bidirectional video streams, using H.261 (payload type 31) and MPEG (payload type 32).

```
v=0
o=alice 2890844526 2890844526 IN IP4 host.anywhere.com
s=New board design
t=0 0
c=IN IP4 host.anywhere.com
m=audio 49170 RTP/AVP 0
a=rtpmap:0 PCMU/8000
m=video 51372 RTP/AVP 31
a=rtpmap:31 H261/90000
m=video 53000 RTP/AVP 32
a=rtpmap:32 MPV/90000
```

The callee, Bob, does not want to receive or send the first video stream, so it returns the media description below:

```
v=0
o=bob 2890844730 2890844730 IN IP4 host.example.com
s=New board design
t=0 0
c=IN IP4 host.example.com
m=audio 47920 RTP/AVP 0 1
a=rtpmap:0 PCMU/8000
m=video 0 RTP/AVP 31
m=video 53000 RTP/AVP 32
a=rtpmap:32 MPV/90000
```

B.2 Setting SDP Values for Unicast

If a session description from a caller contains a media stream which is listed as send (receive) only, it means that the caller is only willing to send (receive) this stream, not receive (send). The same is true for the callee. Media streams are marked as send-only or receive-only media streams using the SDP "a=sendonly" and "a=recvonly" attributes, respectively.

For receive-only and send-or-receive streams, the port number and address in the session description indicate where the media stream should be sent to by the recipient of the session description, either caller or callee. For send-only RTP streams, the address and port number indicate where RTCP reports are to be sent. (RTCP reports are sent to the port number one higher than the number indicated.)

The list of payload types for each media stream conveys two pieces of information, namely the set of codecs that the caller or callee is capable of sending or receiving, and the RTP payload type numbers used

to identify those codecs. For receive-only or send-and-receive media streams, a caller SHOULD list all of the codecs it is capable of supporting in the session description in an INVITE or ACK. For send-only streams, the caller SHOULD indicate only those it wishes to send for this session. For receive-only streams, the payload type numbers indicate the value of the payload type field in RTP packets the caller is expecting to receive for that codec type. For send-only streams, the payload type field in RTP packets the caller is planning to send for that codec type. For send-and-receive streams, the payload type numbers indicate the value of the payload type field in RTP packets to both send and receive.

If a media stream is listed as receive-only by the caller, the callee lists, in the response, those codecs it intends to use from among the ones listed in the request. If a media stream is listed as send-only by the caller, the callee lists, in the response, those codecs it is willing to receive among the ones listed in the the request. If the media stream is listed as both send and receive, the callee lists those codecs it is capable of sending or receiving among the ones listed by the caller in the INVITE. The actual payload type numbers in the callee's session description corresponding to a particular codec MUST be the same as the caller's session description.

If caller and callee have no media formats in common for a particular stream, the callee MUST return a session description containing the particular "m=" line, but with the port number set to zero. Any media formats listed are ignored. (SDP requires at least one "fmt" entry.)

If there are no media formats in common for all streams, the callee SHOULD return a 488 or 606 response, with a 304 Warning header field.

B.3 Multicast Operation

The interpretation of send-only and receive-only for multicast media sessions differs from that for unicast sessions. For multicast, send-only means that the *recipient* of the session description (caller or callee) SHOULD only send media streams to the address and port indicated. Receive-only means that the recipient of the session description SHOULD only receive media on the address and port indicated.

For multicast, receive and send multicast addresses are the same and all parties use the same port numbers to receive media data. If the session description provided by the caller is acceptable to the callee, the callee can choose not to include a session description or MAY echo the description in the response.

A callee MAY, in the response, return a session description with some of the payload types removed, or port numbers set to zero (but no other value). This indicates to the caller that the callee does not support the given stream or media types which were removed. A callee MUST NOT change whether a given stream is send-only, receive-only, or send-and-receive.

If a callee does not support multicast at all, it SHOULD return a 400 status response and include a 330 Warning.

B.4 Delayed Media Streams

In some cases, a caller may not know the set of media formats which it can support at the time it would like to issue an invitation. This is the case when the caller is actually a gateway to another protocol which performs media format negotiation after call setup. When this occurs, a caller MAY issue an INVITE with a session description that contains no media lines. The callee SHOULD interpret this to mean that the caller wishes to participate in a multimedia session described by the session description, but that the media streams are not yet known. The callee SHOULD return a session description indicating the streams and media formats

it is willing to support, however. The caller MAY update the session description either in the ACK request or in a re-INVITE at a later time, once the streams are known.

B.5 Adding and Deleting Media Streams

To add a stream to an existing call leg, either party appends an additional "m" line to the previous session description when sending a re-INVITE.

To remove a stream from a call leg, either party sets its port to zero in the session description when sending a re-INVITE.

UAs receiving SDP SHOULD accept descriptions that are not aligned, in terms of "m=" lines, with earlier descriptions. If a UA receives such a description, it SHOULD line up "m=" lines by media type ("audio", "video", ...). If it receives a new description in an INVITE request, it MAY line up the "m=" lines by media type, address and port and position in the description and start or delete media streams accordingly.

Receiving a new description in an INVITE request that omits media with zero ports or is otherwise different may occur if the UA crashed and restarted.

B.6 Putting Media Streams on Hold

If a party in a call wants to put the other party "on hold", i.e., request that it temporarily stops sending one or more media streams, a party re-invites the other by sending an INVITE request with a modified session description. The session description is the same as in the original invitation (or response), but the "c" destination addresses for the media streams to be put on hold are set to zero (0.0.0.0).

B.7 Subject and SDP "s=" Line

The SDP "s=" line and the SIP Subject header field have different meanings when inviting to a multicast session. The session description line describes the subject of the multicast session, while the SIP Subject header field describes the reason for the invitation. The example in Section 16.2 illustrates this point. For invitations to two-party sessions, the SDP "s=" line MAY consist of a single space character (0x20).

```
Unfortunately, SDP does not allow to leave the "s=" line empty.
```

B.8 The SDP "o=" Line

The "o=" line MUST be present for all sessions, including two-party sessions, to allow re-use of SDP-based tools.

C Summary of Augmented BNF

All of the mechanisms specified in this document are described in both prose and an augmented Backus-Naur Form (BNF) similar to that used by RFC 822 [26] and RFC 2234 [44]. Implementors will need to be familiar with the notation in order to understand this specification. The augmented BNF includes the following constructs:

name = definition

ietf-sip-rfc2543bis-02.ps

The name of a rule is simply the name itself (without any enclosing "<" and ">") and is separated from its definition by the equal "=" character. White space is only significant in that indentation of continuation lines is used to indicate a rule definition that spans more than one line. Certain basic rules are in uppercase, such as SP, LWS, HT, CRLF, DIGIT, ALPHA, etc. Angle brackets are used within definitions whenever their presence will facilitate discerning the use of rule names.

"literal"

Quotation marks surround literal text. Unless stated otherwise, the text is case-insensitive.

rule1 | rule2

Elements separated by a bar ("|") are alternatives, e.g., "yes | no" will accept yes or no.

(rule1 rule2)

Elements enclosed in parentheses are treated as a single element. Thus, "(elem (foo | bar) elem)" allows the token sequences "elem foo elem" and "elem bar elem".

*rule

The character "*" preceding an element indicates repetition. The full form is "< n >*< m >element" indicating at least < n > and at most < m > occurrences of element. Default values are 0 and infinity so that "*(element)" allows any number, including zero; "1*element" requires at least one; and "1*2element" allows one or two.

[rule]

Square brackets enclose optional elements; "[foo bar]" is equivalent to "*1(foo bar)".

N rule

Specific repetition: "<n>(element)" is equivalent to "<n>*<n>(element)"; that is, exactly <n> occurrences of (element). Thus 2DIGIT is a 2-digit number, and 3ALPHA is a string of three alphabetic characters.

#rule

A construct "#" is defined, similar to "*", for defining lists of elements. The full form is "< n > # < m > element" indicating at least < n > and at most < m > elements, each separated by one or more commas (",") and OPTIONAL linear white space (LWS). This makes the usual form of lists very easy; a rule such as

(*LWS element *(*LWS "," *LWS element))

can be shown as 1# element. Wherever this construct is used, null elements are allowed, but do not contribute to the count of elements present. That is, "(element), , (element)" is permitted, but counts as only two elements. Therefore, where at least one element is required, at least one non-null element MUST be present. Default values are 0 and infinity so that "#element" allows any number, including zero; "1#element" requires at least one; and "1#2element" allows one or two.

; comment

A semi-colon, set off some distance to the right of rule text, starts a comment that continues to the end of line. This is a simple way of including useful notes in parallel with the specifications.

implied *LWS

The grammar described by this specification is word-based. Except where noted otherwise, linear white space (LWS) can be included between any two adjacent words (token or quoted-string), and between adjacent tokens and separators, without changing the interpretation of a field. At least one delimiter (LWS and/or separators) MUST exist between any two tokens (for the definition of "token" below), since they would otherwise be interpreted as a single token. Note that URLs do **NOT** contain LWS.

C.1 Basic Rules

The following rules are used throughout this specification to describe basic parsing constructs. The US-ASCII coded character set is defined by ANSI X3.4-1986.

OCTET	=	%x00-ff ; any 8-bit sequence of data
CHAR	=	%x00-7f; any US-ASCII character (octets 0 - 127)
upalpha	=	"A" "B" "C" "D" "E" "F" "G" "H" "I"
		"J" "K" "L" "M" "N" "O" "P" "Q" "R"
		"S" "T" "U" "V" "W" "X" "Y" "Z"
lowalpha	=	"a" "b" "c" "d" "e" "f" "g" "h" "i"
		"j" "k" "l" "m" "n" "o" "p" "q" "r"
		"s" "t" "u" "v" "w" "x" "y" "z"
alpha	=	lowalpha upalpha
DIGIT	=	"0" "1" "2" "3" "4" "5" "6" "7"
		"8" "9"
alphanum	=	alpha DIGIT
CTL	=	$x00-1f \mid x7f$; (octets 0 – 31) and DEL (127)
CR	=	%d13 ; US-ASCII CR, carriage return character
LF	=	%d10 ; US-ASCII LF, line feed character
SP	=	%d32 ; US-ASCII SP, space character
HT	=	%d09 ; US-ASCII HT, horizontal tab character
CRLF	=	CR LF ; typically the end of a line

The following are defined in RFC 2396 [9] for the SIP URI:

unreserved = alphanum | mark mark = "-" | "_" | "." | "!" | """ | "*" | """ | "(" | ")" escaped = "%" hex hex

SIP header field values can be folded onto multiple lines if the continuation line begins with a space or horizontal tab. All linear white space, including folding, has the same semantics as SP. A recipient MAY replace any linear white space with a single SP before interpreting the field value or forwarding the message downstream.

LWS = *(SP | HT) [CRLF] 1*(SP | HT); linear whitespace

The TEXT-UTF8 rule is only used for descriptive field contents and values that are not intended to be interpreted by the message parser. Words of *TEXT-UTF8 contain characters from the UTF-8 character set (RFC 2279 [23]). The TEXT-UTF8-TRIM rule is used for descriptive field contents that are *not* quoted strings, where leading and trailing LWS is not meaningful. In this regard, SIP differs from HTTP, which uses the ISO 8859-1 character set.

TEXT-UTF8	=	*(TEXT-UTF8char LWS)
TEXT-UTF8-TRIM	=	*TEXT-UTF8char *(*LWS TEXT-UTF8char)
TEXT-UTF8char	=	%x21-7e
		UTF8-NONASCII
UTF8-NONASCII	=	%xc0-df 1UTF8-CONT
		%xe0-ef 2UTF8-CONT
		%xf0-f7 3UTF8-CONT
	Ì	%xf8-fb 4UTF8-CONT
	Ì	%xfc-fd 5UTF8-CONT
UTF8-CONT	=	%x80-bf

A CRLF is allowed in the definition of TEXT-UTF8 only as part of a header field continuation. It is expected that the folding LWS will be replaced with a single SP before interpretation of the TEXT-UTF8 value.

Hexadecimal numeric characters are used in several protocol elements.

HEX = "A" | "B" | "C" | "D" | "E" | "F" | "a" | "b" | "c" | "d" | "e" | "f" | DIGIT

Many SIP header field values consist of words separated by LWS or special characters. Unless otherwise stated, tokens are case-insensitive. These special characters MUST be in a quoted string to be used within a parameter value.

INTERNET-DRAFT

Comments can be included in some SIP header fields by surrounding the comment text with parentheses. Comments are only allowed in fields containing "comment" as part of their field value definition. In all other fields, parentheses are considered part of the field value.

comment = "(" *(ctext | quoted-pair | comment) ")"
ctext = <any TEXT-UTF8 excluding "(" and ")">

A string of text is parsed as a single word if it is quoted using double-quote marks. In quoted strings, quotation marks (") and backslashes (

) need to be escaped.

quoted-string = (<"> *(qdtext | quoted-pair) <">) qdtext = LWS | %x21 | %x23-5b | %x5d-7e | UTF8-NONASCII

The backslash character ("\") MAY be used as a single-character quoting mechanism only within quotedstring and comment constructs. Unlike HTTP/1.1, the characters CR and LF cannot be escaped by this mechanism to avoid conflict with line folding and header separation.

quoted-pair = "\" (%x00 - %x09 | %x0b | %x0c | %x0e - %x7f)

D IANA Considerations

Section 4.4 describes a name space and mechanism for registering SIP options. Section 6.48 describes the name space for registering SIP warn-codes.

SIP Header field names are registered with IANA. They do not require working group or working group chair review, but SHOULD be documented in an RFC or Internet draft. For Internet drafts, IANA is requested to make the draft available as part of the registration database.

By the time an RFC is published, colliding names may have already been implemented.

Headers SHOULD NOT use the X- prefix notation and MUST NOT duplicate the names of headers used by SMTP or HTTP unless the syntax is a compatible superset and the semantics are similar. Some common and widely used header fields MAY be assigned one-letter compact forms (Section 9). Compact forms can only be assigned after SIP working group review. In the absence of this working group, a designated expert reviews the request.

E Changes from RFC 2543

In addition to editorial clarifications, this document changes or adds the following features to SIP as specified in RFC 2543:

- Extensions developed by the IETF no longer use the org.ietf prefix.
- Tag syntax was generalized.
- Via header branch parameters were extended to allow "spirals", where two requests that differ only in the request URI are not treated as copies.
- New optional header fields, Alert-Info, Call-Info, In-Reply-To.

F Changes Made in Version 00

- In Sec. 10.3.1, indicated that UAC should send both CANCEL and BYE after a retransmission fails.
- Added semicolon and question mark to the list of unreserved characters for the user part of SIP URLs to handle tel: URLs properly.
- Uniform handling of if hop count Max-Forwards: return 483. Note that this differs from HTTP/1.1 behavior, where only OPTIONS and TRACE allow this header, but respond as the final recipient when the value reaches zero.
- Clarified that a forking proxy sends ACKs only for INVITE requests.
- Clarified wording of DNS caching. Added paragraph on "negative caching", i.e., what to do if one of the hosts failed. It is probably not a good idea to simply drop this host from the list if the DNS ttl value is more than a few minutes, since that would mean that load balancing may not work for quite a while after a server is brought back on line. This will be true in particular if a server group receives a large number of requests from a small number of upstream servers, as is likely to be the case for calls between major consumer ISPs. However, without getting into arbitrary and complicated retry rules, it seems hard to specify any general algorithm. Might it be worthwhile to simply limit the "black list" interval to a few minutes?
- Added optional Call-Info and Alert-Info header fields that describe the caller and information to be used in alerting. (Currently, avoided use of "purpose" qualification since it is not yet clear whether rendering content without understanding its meaning is always appropriate. For example, if a UAS does not understand that this header is to replace ringing, it would mix both local ring tone and the indicated sound URL.) TBD!
- SDP "s=" lines can't be empty, unfortunately. (Section B.7)
- Noted that maddr could also contain a unicast address, but SHOULD contain the multicast address if the request is sent via multicast (Section 6.47, 10.0.1).
- Clarified that responses are sent to port in Via sent-by value.
- Added "other-*" to the user URL parameter and the Hide and Content-Disposition headers.
- Clarified generation of timeout (408) responses in forking proxies and mention the Expires header. (Section 12.4)
- Clarified that CANCEL and INVITE are separate transactions (Fig. 12). Thus, the INVITE request generates a 487 (Transaction Terminated) if a CANCEL or BYE arrives.
- Clarified that **Record-Route** SHOULD be inserted in every request, but that the route, once established, persists. This provides robustness if the called UAS crashes.
- Emphasized that proxy, redirect, registrar and location servers are logical, not physical entities and that UAC and UAS roles are defined on a request-by-request basis. (Section 1.4)
- In Section 6.47, noted that the maddr and received parameters also need to be encrypted when doing Via hiding.

INTERNET-DRAFT

- Simplified Fig. 12 to only show INVITE transaction.
- Added definition of the use of Contact (Section 6.15) for OPTIONS.
- Added HTTP/RFC822 headers Content-Language and MIME-Version.
- Added note in Section A indicating that UAs need to support UDP.
- Added explanation in Section 11.5 explaining what a UA should do when receiving an initial INVITE with a tag.
- Clarified UA and proxy behavior for 302 responses (Section 7.3.3).
- Added details on what a UAS should do when receiving a tagged INVITE request for an unknown call leg. This could occur if the UAS had crashed and the UAC sends a re-INVITE or if the BYE got lost and the UAC still believes to be in the call.
- Added definition of Contact in 4xx, 5xx and 6xx to "redirect" to more error details.
- Added note to forking proxy description in Section 12.4 to gather *-Authenticate from responses. This allows several branches to be authenticated simultaneously.
- Changed URI syntax to use URL escaping instead of quotation marks.
- Changed SIP URL definition to reference RFC 2806 for telephone-subscriber part.
- Clarified that the To URI should basically be ignored by the receiving UAS except for matching requests to call legs. In particular, To headers with a scheme or name unknown to the callee should be accepted.
- Clarified in Section 6.47.1 that maddr is to be added by any client, either proxy or UAC.
- Added response code 488 to indicate that there was no common media at the particular destination. (606 indicates such failure globally.)
- In Section 6.25, noted that registration updates can shorten the validity period.
- Added note to Section 14.3 to enclose the URI in quotation marks. The BNF in RFC 2617 is in error.
- Clarified that registrars use Authorization and WWW-Authenticate, not proxy authentication.
- Added note in Section 6.15 that "headers" are copied from Contact into the new request.
- Changed URL syntax so that port specifications have to have at least one digit, in line with other URL formats such as "http". Previously, an empty port number was permissible.
- In Section B, added a section on how to add and delete streams in re-INVITEs.
- IETF-blessed extensions now have short names, without org.ietf. prefix.
- Cseq is unique within a call leg, not just within a call (Section 6.21).

- Added IPv6 literal addresses to the SIP URL definition in Section 2, according to RFC 2732 [45]. Modified the IPv4 address to limit segments to at most three digits.
- In Section 4.2.6, modify registration procedure so that it explicitly references the URL comparison. Updates with shorter expiration time are now allowed.
- For send-only media, SDP still must indicate the address and port, since these are needed as destinations for RTCP messages. (Section B)
- Changed references regarding DNS SRV records from RFC 2052 to RFC 2782, which is now a Proposed Standard. Integrated SRV into the search procedure in Section 1 and removed the SRV appendix. The only visible change is that protocol and service names are now prefixed by an underscore. Added wording that incorporates the precedence of maddr.
- Allow parameters in Record-Route and Route headers.
- In Table 2, list udp as the default value for the transport parameter in SIP URI.
- Removed sentence that From can be encrypted. It cannot, since the header is needed for call-leg identification.
- Added note that a UAC only copies a To tag into subsequent transactions if it arrives in a 200 OK to an INVITE in Section 11. This avoids the problem that occurs when requests get resubmitted after receiving, say, a 407 (or possibly 500, 503, 504, 305, 400, 411, 413, maybe even 408). Under the old rules, these requests would have a tag, which would force the called UAS to reject the request, since it doesn't have an entry for this tag.
- Loop detection has been modified to take the request-URI into account (Section 12.3 and 6.47.6). This allows the same request to visit the server twice, but with different request URIs ("spiral").
- Elaborated on URL comparison and comparison of From/To fields.
- Added np-queried user parameter.
- Changed tag syntax from UUID to token, since there's no reason to restrict it to hex.
- Added Content-Disposition header based on earlier discussions about labeling what to do with a message body (part).
- Clarification: proxies must insert **To** tags for locally generated responses.
- Clarification: multicast may be used for subsequent registrations.
- Feature: Added Supported header. Needed if client wants to indicate things the server can usefully return in the response.
- Bug: The From, To, and Via headers were missing extension parameters. The Encryption and Response-Key header fields now "officially" allow parameters consisting only of a token, rather than just "token = value".
- Bug: Allow was listed as optional in 405 responses in Table 4. It is mandatory.

- Added in Section 4.2.4: "A BYE request from either called or calling party terminates any pending INVITE, but the INVITE request transaction MUST be completed with a final response."
- Clarified in Section 4.2.1: "If an INVITE request for an existing session fails, the session description agreed upon in the last successful INVITE transaction remains in force."
- Clarified in Section 4.2.1 what happens if two INVITE requests meet each other on the wire, either traveling the same or in opposite directions:

A UAC MUST NOT issue another INVITE request for the same call leg before the previous transaction has completed. A UAS that receives an INVITE before it sent the final response to an INVITE with a lower CSeq number MUST return a 400 (Bad Request) response and MUST include a Retry-After header field with a randomly chosen value of between 0 and 10 seconds. A UA that receives an INVITE while it has an INVITE transaction pending, returns a 500 (Internal Server Error) and also includes a Retry-After header field.

- Expires header clarified: limits only duration of INVITE transaction, not the actual session. SDP does the latter.
- The In-Reply-To header was added (Section 6.27).
- There were two incompatible BNFs for WWW-Authenticate. One defined for PGP, and the other borrowed from HTTP. For basic or digest:

WWW-Authenticate: basic realm="Wallyworld"

and for pgp:

WWW-Authenticate: pgp; realm="Wallyworld"

The latter is incorrect and the semicolon has been removed.

- Added rules for Route construction from called to calling UA.
- We now allow Accept and Accept-Encoding in BYE and CANCEL requests. There is no particular reason not to allow them, as both requests could theoretically return responses, particularly when interworking with other signaling systems.
- PGP "pgp-pubalgorithm" allows server to request the desired public-key algorithm.
- ABNF rules now describe tokens explicitly rather than by subtraction; explicit character enumeration for CTL, etc.
- Registrars should be careful to check the Date header as the expiration time may well be in the past, as seen by the client.
- Content-Length is mandatory; Table 4 erroneously marked it as optional.

INTERNET-DRAFT

- User-Agent was classified in a syntax definition as a request header rather than a general header.
- Clarified ordering of items to be signed and include realm in list.
- Allow Record-Route in 401 and 484 responses.
- Hop-by-hop headers need to precede end-to-end headers only if authentication is used (Section 6).
- 1xx message bodies MAY now contain session descriptions.
- Changed references to HTTP/1.1 and authentication to point to the latest RFCs.
- Added 487 (Request terminated) status response. It is issued if the original request was terminated via CANCEL or BYE.
- The spec was not clear on the identification of a call leg. Section 1.3 says it's the combination of To, From, and Call-ID. However, requests from the callee to the caller have the To and From reversed, so this definition is not quite accurate. Additionally, the "tag" field should be included in the definition of call leg. The spec now says that a call leg is defined as the combination of local-address, remote-address, and call-id, where these addresses include tags.

Text was added to Section 6.21 to emphasize that the From and To headers designate the originator of the request, not that of the call leg.

- All URI parameters, except method, are allowed in a Request-URI. Consequently, also updated the description of which parameters are copied from 3xx responses in Sec. 6.15.
- The use of CRLF, CR,or LF to terminate lines was confusing. Basically, each header line can be terminated by a CR, LF, or CRLF. Furthermore, the end of the headers is signified by a "double return". Simplified in Section 3 to require sending of CRLF, but require senders to receive CR and LF as well and only allow CR CR, LF LF in addition to double CRLF as a header-body separator.
- Round brackets in **Contact** header were part of the HTTP legacy, and very hard to implement. They are also not that useful and were removed.
- The spec said that a proxy is a back-to-back UAS/UAC. This is almost, but not quite, true. For example, a UAS should insert a tag into a provisional response, but a proxy should not. This was clarified.
- Section 6.13 in the RFC begins mid-paragraph after the BNF. The following text was misplaced in the conversion to ASCII:

Even if the "display-name" is empty, the "name-addr" form MUST be used if the "addrspec" contains a comma, semicolon or question mark.

G Changes Made in Version 01

• Uniform syntax specification for semicolon parameters:

ietf-sip-rfc2543bis-02.ps

Foo = "Foo" ":" something *(";" foo-param) foo-param = "bar" "=" token generic-param

- Removed np-queried user parameter since this is now part of a tel URL extension parameter.
- In Section B, noted that if the capabilities intersection is empty, a dummy format list still has to be returned due to SDP syntax constraints. Previously, the text had required that no formats be listed. (Brian Rosen)
- Reorganized tables 4 and 5 to show proxy interaction with headers rather than "end-to-end" or "hop-by-hop".

H Changes Made in Version 02

- Tentatively removed restriction that CANCEL requests cannot have Route headers. (Billy Biggs)
- Tentatively added Also header for BYE requests, as it is widely implemented and a simple means to implement unsupervised call transfer. Subject to removal if there is protest. (Billy Biggs)
- If a proxy sends a request by UDP (TCP), the spec did not disallow placing TCP (UDP) in the transport parameter of the Via field, which it should. Added a note that the transport protocol actually used is included.
- No default value for the q parameter in Contact is defined. This is not strictly needed, but is useful for consistent behaviors at recursive proxies and at UAC's. Now 0.5.
- Clarified that To and From tag values should be different to simplify request matching when calling oneself.
- Removed ability to carry multiple requests in a single UDP packet (Section 6.19).
- Added note that Allow MAY be included in requests, to indicate requestor capabilities for the same call ID.
- Added note to Section 6.22 indicating that registrars MUST include the Date header to accomodate UAs that do not have a notion of absolute time.
- Added note to Section 4.2.6 emphasizing that non-SIP URIs are permissible.
- Rewrote the server lookup section to be more precise and more like pseudo-code, with nesting instead of "gotos".
- Removed note

Note that the two URLs example.com and example.com:5060, while considered equal, may not lead to the same server, as the former causes a DNS SRV lookup, while the latter only uses the A record.

since that is no longer the case.

- Emphasized that proxies have to forward requests with unknown methods.
- Aligned definition of call leg with URI comparison rules.
- Required that second branch parameter be globally unique, so that a proxy can distinguish different branches in spiral scenarios similar to the following, with record-routing in place:

B ---> P1 -----> P2 ----> P1 ----> A BYE B B/1 P1/2,B/1 P2/3,P1/2,B/1 P1/4,P2/3,P1/2,B/1

Here, A/1 denotes the Via entry with host A and branch parameter 1. Also, this requires updating the definition of isomorphic requests, since the Request-URI is the same for all BYE that are record-routed.

- Removed Via hiding from spec, for the following reasons:
 - complexity, particularly hidden "gotchas" that surface at various points (as in this instance);
 - interference with loop detection and debugging;
 - Unlike HTTP, where via-hiding makes sense since all data is contained in the request or response, Via-hiding in SIP by itself does nothing to hide the caller or callee, as address information is revealed in a number of places:
 - * Contact;
 - * Route/Record-Route;
 - * SDP, including the o= and c= lines;
 - * possibly accidental leakage in User-Agent header and Call-ID headers.
 - Unless this is implemented everywhere, the feature is not likely to be very useful, without the sender having any recourse such as "don't route this request unless you can hide". It appears that almost all existing proxies simply ignore the Hide header.
- Added Error-Info header field.

I Changes To Be Made

NOTE: Almost all of these require further discussion or may already have been integrated into the main spec.

- Record-Route needs to be clarified.
- Bug: Consider a proxy that implements an ACD service. It proxies call requests to operators based on some complex logic. After receiving and INVITE, proxying it, and forwarding the response, the proxy eventually times out its state. Later on, an ACK (a late one, or one that has been wandering in the network) arrives. Where should the proxy send this? Ideally, the proxy should know where it sent the INVITE, and send it to the same place. This is not workable for complex forwarding logic. To fix this, the ACKs should go directly to the UAS. This will occur if a UAS inserts a Contact into the 200 OK, and if the UAC honors this in subsequent requests (including ACK). However, insertion of

Contact, and honoring of Contact, are SHOULD, not MUST, so this "lost ACK" case is still possible in conditionally compliant implementations. TO fix this, (1) insertion of a Contact header, and (2) honoring of a Contact header, should be made MUST strength. (Q: is this the only solution???)

- Bug: Section 4.2.6 specifies that, for a REGISTER request, the user name of the Request-URI MUST be empty. While it does not mention anything about the "@" sign, the SIP-URL BNF is defined so that an "@" sign is used only in conjunction with a user ID. The implication that no "@" sign appears in a REGISTER Request-URI is never explicitly stated.
- Issue: Usage of Content-Length. Spec is not that clear under what conditions its needed, particularly with TCP. This should be clarified. Another issue: should Content-Length just be made mandatory? It's not as a carryover from HTTP; do we have the same assumptions they do? Also, the section on Content-Length does not discuss behavior for requests over TCP that do not contain Content-Lengths (Answer: if no Content-Length is present in requests, the request packet must be terminated with a close connection. However, having the client close a connection is the same as sending a CANCEL, so no response is ever received. Now, a client *can* do this, but it makes no sense)
- Issue: In REGISTER requests, should the request URI be a fully qualified hostname, or the domainname:

```
REGISTER sip:machine.company.com SIP/2.0
```

or

```
REGISTER sip:company.com SIP/2.0
```

It matters since registrars check if the domain name is there's before accepting the registration. The comparison might fail if the wrong thing is sent. Answer: probably a proxy/UAC SHOULD send it to company.com (and then use SRV to find the right machine), but a registrar SHOULD accept both fully qualified host names and domain names in comparisons. In fact, the registrar probably should be making this comparison on the To field, not the Request-URI!

- Issue: A sends an INVITE to B, and B returns a 180 with a tag. Then, A sends BYE to B, without a tag in the To field. Should B accept this BYE or not? Answer: not sure; I think actually it says somewhere in the spec you are not supposed to initiate a new transaction until the previous completes.
- Bug: A INVITEs B through a proxy, B responds to A with a tag in the To field. Later, A sends a re-INVITE to B, with a tag in the To field, through the proxy. This request is malformed, so the proxy returns a 400 error. Normally, a proxy will insert a tag into the To field of a 400 response. But here, it cannot, since a tag is already present in the request. Thus, the rule should be that if a request arrives with a tag, the entity sending a response MUST NOT insert an additional tag, even if it a different entity than the one that created the tag in the first place.
- Bug: The spec says that if a server receives a CANCEL for which it has no pending transaction, it returns an error. This, however, is not true for a proxy. A stateless proxy SHOULD forward the CANCEL as it would any non-INVITE request.

• Table 5 lists WWW-Authenticate as a response-header allowed only in 401 responses. However, section 13.2 allows its reuse in requests containing Require: signed-response header. Also examples in section 14.1 have WWW-Authenticate in INVITE requests with no Require: present.

A client MAY require that a server sign its response by including a Require: signed-response request header field. The client indicates the desired authentication method via the WWW- Authenticate header.

This is also an inconsistency. If we do allow this, then WWW-Authenticate must be a request and response header field, and the Authorization header as well, since then it is included in a signed response.

• Text on including Authorization in responses and WWW-Authenticate in requests needs to be added.

J Acknowledgments

We wish to thank the members of the IETF MMUSIC and SIP WGs for their comments and suggestions. Detailed comments were provided by Brian Bidulock, Jim Buller, Neil Deason, Dave Devanathan, Cdric Fluckiger, Yaron Goland, Bernie Hneisen, Phil Hoffer, Christian Huitema, Jean Jervis, Gadi Karmi, Peter Kjellerstedt, Anders Kristensen, Jonathan Lennox, Gethin Liddell, Keith Moore, Vern Paxson, Moshe J. Sambol, Chip Sharp, Igor Slepchin, Robert Sparks, Eric Tremblay., and Rick Workman.

This work is based, inter alia, on [46, 47].

K Authors' Addresses

Mark Handley ACIRI electronic mail: mjh@aciri.org

Henning Schulzrinne Dept. of Computer Science Columbia University 1214 Amsterdam Avenue New York, NY 10027 USA electronic mail: schulzrinne@cs.columbia.edu

Eve Schooler Computer Science Department 256-80 California Institute of Technology Pasadena, CA 91125 USA electronic mail: schooler@cs.caltech.edu

Jonathan Rosenberg dynamicsoft

72 Eagle Rock Ave East Hanover, NJ 07936 USA electronic mail: jdrosen@dynamicsoft.com

References

- [1] R. Pandya, "Emerging mobile and personal communication systems," *IEEE Communications Magazine*, Vol. 33, pp. 44–52, June 1995.
- [2] R. Braden, Ed., L. Zhang, S. Berson, S. Herzog, and S. Jamin, "Resource ReSerVation protocol (RSVP) – version 1 functional specification," Request for Comments 2205, Internet Engineering Task Force, Sept. 1997.
- [3] H. Schulzrinne, S. Casner, R. Frederick, and V. Jacobson, "RTP: a transport protocol for real-time applications," Request for Comments 1889, Internet Engineering Task Force, Jan. 1996.
- [4] H. Schulzrinne, A. Rao, and R. Lanphier, "Real time streaming protocol (RTSP)," Request for Comments 2326, Internet Engineering Task Force, Apr. 1998.
- [5] M. Handley, C. Perkins, and E. Whelan, "Session announcement protocol," Request for Comments 2974, Internet Engineering Task Force, Oct. 2000.
- [6] M. Handley and V. Jacobson, "SDP: session description protocol," Request for Comments 2327, Internet Engineering Task Force, Apr. 1998.
- [7] S. Bradner, "Key words for use in RFCs to indicate requirement levels," Request for Comments 2119, Internet Engineering Task Force, Mar. 1997.
- [8] R. Fielding, J. Gettys, J. Mogul, H. Frystyk, L. Masinter, P. Leach, and T. Berners-Lee, "Hypertext transfer protocol – HTTP/1.1," Request for Comments 2616, Internet Engineering Task Force, June 1999.
- [9] T. Berners-Lee, R. Fielding, and L. Masinter, "Uniform resource identifiers (URI): generic syntax," Request for Comments 2396, Internet Engineering Task Force, Aug. 1998.
- [10] T. Berners-Lee, L. Masinter, and M. McCahill, "Uniform resource locators (URL)," Request for Comments 1738, Internet Engineering Task Force, Dec. 1994.
- [11] G. Nair and H. Schulzrinne, "DHCP option for SIP servers," Internet Draft, Internet Engineering Task Force, Apr. 2000. Work in progress.
- [12] A. Gulbrandsen, P. Vixie, and L. Esibov, "A DNS RR for specifying the location of services (DNS SRV)," Request for Comments 2782, Internet Engineering Task Force, Feb. 2000.
- [13] M. Hamilton and R. Wright, "Use of DNS aliases for network services," Request for Comments 2219, Internet Engineering Task Force, Oct. 1997.
- [14] P. V. Mockapetris, "Domain names implementation and specification," Request for Comments 1035, Internet Engineering Task Force, Nov. 1987.

- [15] D. Zimmerman, "The finger user information protocol," Request for Comments 1288, Internet Engineering Task Force, Dec. 1991.
- [16] S. Williamson, M. Kosters, D. Blacka, J. Singh, and K. Zeilstra, "Referral whois (rwhois) protocol V1.5," Request for Comments 2167, Internet Engineering Task Force, June 1997.
- [17] W. Yeong, T. Howes, and S. Kille, "Lightweight directory access protocol," Request for Comments 1777, Internet Engineering Task Force, Mar. 1995.
- [18] E. M. Schooler, "A multicast user directory service for synchronous rendezvous," Master's Thesis CS-TR-96-18, Department of Computer Science, California Institute of Technology, Pasadena, California, Aug. 1996.
- [19] A. Vaha-Sipila, "URLs for telephone calls," Request for Comments 2806, Internet Engineering Task Force, Apr. 2000.
- [20] J. Postel, "User datagram protocol," Request for Comments 768, Internet Engineering Task Force, Aug. 1980.
- [21] J. Postel, "DoD standard transmission control protocol," Request for Comments 761, Internet Engineering Task Force, Jan. 1980.
- [22] T. Dierks and C. Allen, "The TLS protocol version 1.0," Request for Comments 2246, Internet Engineering Task Force, Jan. 1999.
- [23] F. Yergeau, "UTF-8, a transformation format of ISO 10646," Request for Comments 2279, Internet Engineering Task Force, Jan. 1998.
- [24] W. R. Stevens, *TCP/IP illustrated: the protocols*, Vol. 1. Reading, Massachusetts: Addison-Wesley, 1994.
- [25] J. C. Mogul and S. E. Deering, "Path MTU discovery," Request for Comments 1191, Internet Engineering Task Force, Nov. 1990.
- [26] D. Crocker, "Standard for the format of ARPA internet text messages," Request for Comments 822, Internet Engineering Task Force, Aug. 1982.
- [27] D. Meyer, "Administratively scoped IP multicast," Request for Comments 2365, Internet Engineering Task Force, July 1998.
- [28] H. Schulzrinne, "RTP profile for audio and video conferences with minimal control," Request for Comments 1890, Internet Engineering Task Force, Jan. 1996.
- [29] D. Eastlake, 3rd, S. Crocker, and J. Schiller, "Randomness recommendations for security," Request for Comments 1750, Internet Engineering Task Force, Dec. 1994.
- [30] F. Dawson and T. Howes, "vcard MIME directory profile," Request for Comments 2426, Internet Engineering Task Force, Sept. 1998.
- [31] G. Good, "The LDAP data interchange format (LDIF) technical specification," Request for Comments 2849, Internet Engineering Task Force, June 2000.

- [32] P. Hoffman, L. Masinter, and J. Zawinski, "The mailto URL scheme," Request for Comments 2368, Internet Engineering Task Force, July 1998.
- [33] R. Troost and S. Dorner, "Communicating presentation information in internet messages: The contentdisposition header," Request for Comments 1806, Internet Engineering Task Force, June 1995.
- [34] R. T. Braden, "Requirements for internet hosts application and support," Request for Comments 1123, Internet Engineering Task Force, Oct. 1989.
- [35] J. Palme, "Common internet message headers," Request for Comments 2076, Internet Engineering Task Force, Feb. 1997.
- [36] R. Rivest, "The MD5 message-digest algorithm," Request for Comments 1321, Internet Engineering Task Force, Apr. 1992.
- [37] H. Alvestrand, "IETF policy on character sets and languages," Request for Comments 2277, Internet Engineering Task Force, Jan. 1998.
- [38] N. Freed and N. Borenstein, "Multipurpose internet mail extensions (MIME) part two: Media types," Request for Comments 2046, Internet Engineering Task Force, Nov. 1996.
- [39] D. Atkins, W. Stallings, and P. Zimmermann, "PGP message exchange formats," Request for Comments 1991, Internet Engineering Task Force, Aug. 1996.
- [40] R. Atkinson, "Security architecture for the internet protocol," Request for Comments 1825, Internet Engineering Task Force, Aug. 1995.
- [41] J. Franks, P. Hallam-Baker, J. Hostetler, S. Lawrence, P. Leach, A. Luotonen, and L. Stewart, "HTTP authentication: Basic and digest access authentication," Request for Comments 2617, Internet Engineering Task Force, June 1999.
- [42] J. Callas, L. Donnerhacke, H. Finney, and R. Thayer, "OpenPGP message format," Request for Comments 2440, Internet Engineering Task Force, Nov. 1998.
- [43] N. Freed and N. Borenstein, "Multipurpose internet mail extensions (MIME) part one: Format of internet message bodies," Request for Comments 2045, Internet Engineering Task Force, Nov. 1996.
- [44] D. Crocker, Ed., and P. Overell, "Augmented BNF for syntax specifications: ABNF," Request for Comments 2234, Internet Engineering Task Force, Nov. 1997.
- [45] R. Hinden, B. Carpenter, and L. Masinter, "Format for literal IPv6 addresses in URL's," Request for Comments 2732, Internet Engineering Task Force, Dec. 1999.
- [46] E. M. Schooler, "Case study: multimedia conference control in a packet-switched teleconferencing system," *Journal of Internetworking: Research and Experience*, Vol. 4, pp. 99–120, June 1993. ISI reprint series ISI/RS-93-359.
- [47] H. Schulzrinne, "Personal mobility for multimedia services in the Internet," in *European Workshop on Interactive Distributed Multimedia Systems and Services (IDMS)*, (Berlin, Germany), Mar. 1996.

Full Copyright Statement

Copyright (c) The Internet Society (2000). All Rights Reserved.

This document and translations of it may be copied and furnished to others, and derivative works that comment on or otherwise explain it or assist in its implementation may be prepared, copied, published and distributed, in whole or in part, without restriction of any kind, provided that the above copyright notice and this paragraph are included on all such copies and derivative works. However, this document itself may not be modified in any way, such as by removing the copyright notice or references to the Internet Society or other Internet organizations, except as needed for the purpose of developing Internet standards in which case the procedures for copyrights defined in the Internet Standards process must be followed, or as required to translate it into languages other than English.

The limited permissions granted above are perpetual and will not be revoked by the Internet Society or its successors or assigns.

This document and the information contained herein is provided on an "AS IS" basis and THE IN-TERNET SOCIETY AND THE INTERNET ENGINEERING TASK FORCE DISCLAIMS ALL WAR-RANTIES, EXPRESS OR IMPLIED, INCLUDING BUT NOT LIMITED TO ANY WARRANTY THAT THE USE OF THE INFORMATION HEREIN WILL NOT INFRINGE ANY RIGHTS OR ANY IMPLIED WARRANTIES OF MERCHANTABILITY OR FITNESS FOR A PARTICULAR PURPOSE.