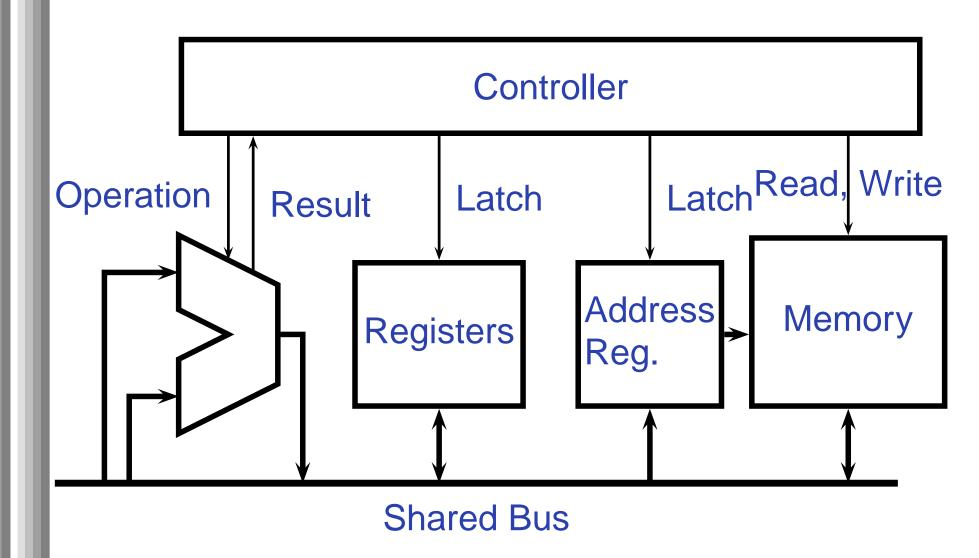
Hardware-Software Interfaces CSEE W4840

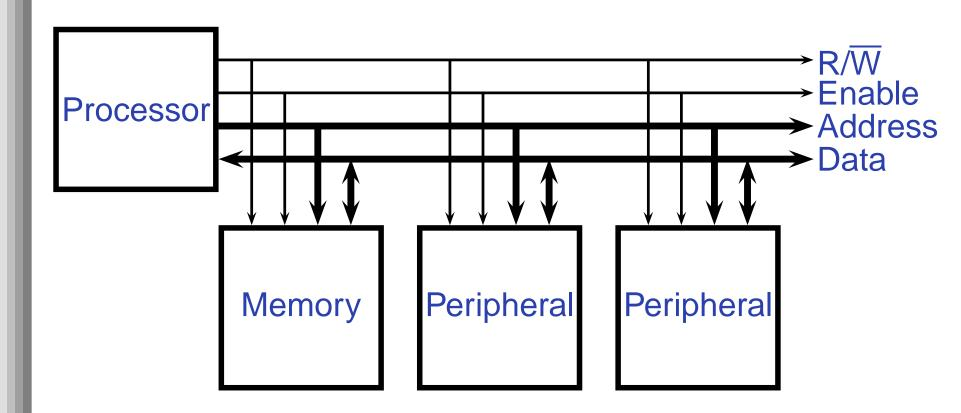
Prof. Stephen A. Edwards

Columbia University
Spring 2007

Basic Processor Architecture



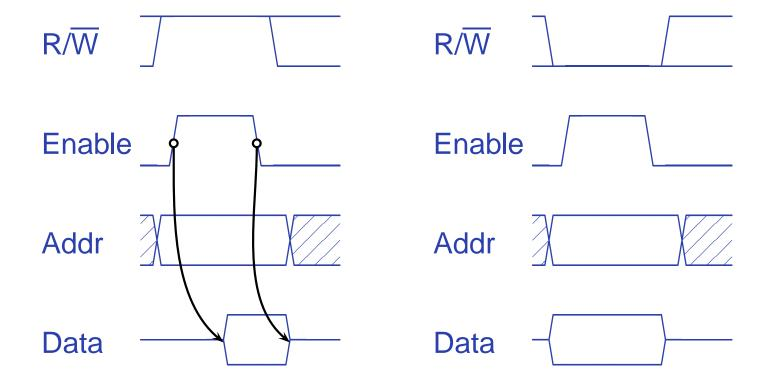
Typical Processor System



Simple Bus Timing

Read Cycle

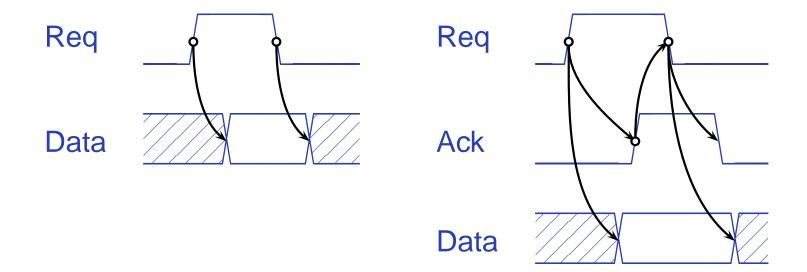
Write Cycle




Strobe vs. Handshake

Strobe

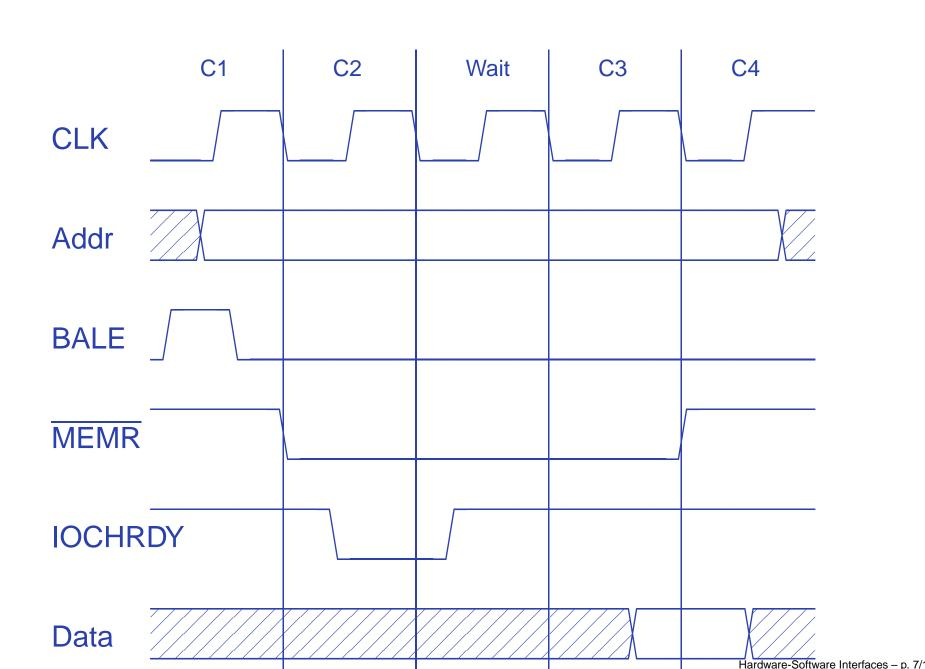
Handshake



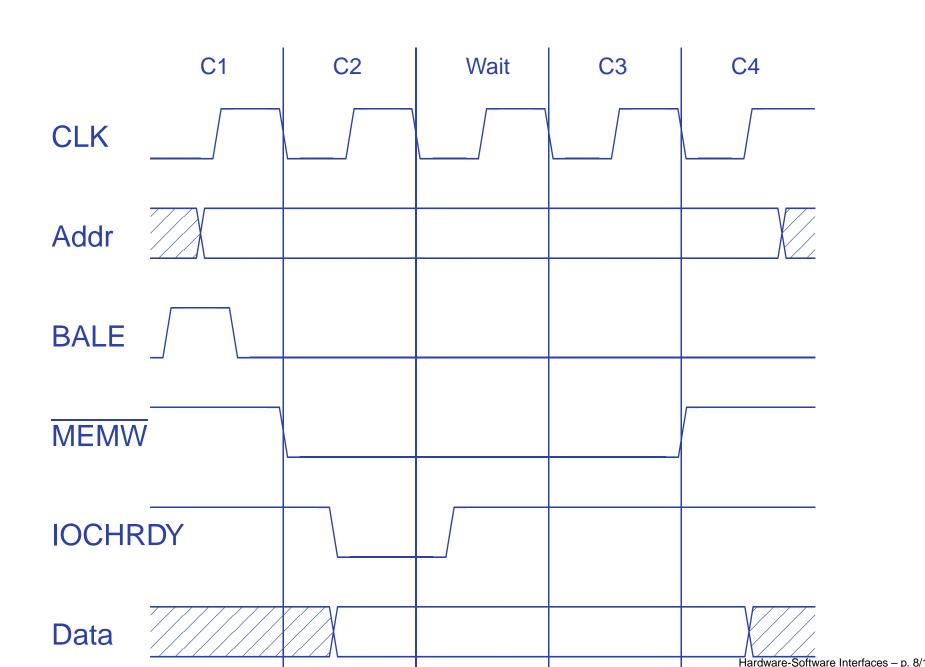
1982: The IBM PC




The ISA Bus: Memory Read



The ISA Bus: Memory Write



The PC/104 Form Factor: ISA Lives




Embedded System Legos. Stack 'em and go.

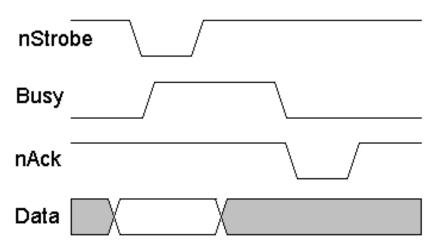
Memory-Mapped I/O

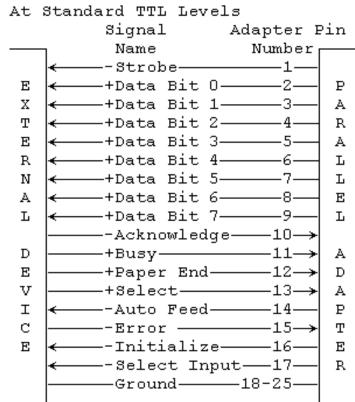
- To a processor, everything is memory.
- Peripherals appear as magical memory locations.
- Status registers: when read, report state of peripheral
- Control registers: when written, change state of peripheral

Typical Peripheral: PC Parallel Port



Centronics Handshake

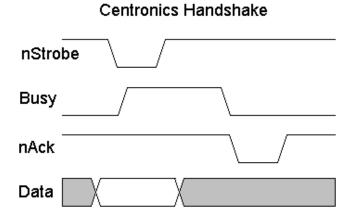




Parallel Port Registers

D7	D6	D5	D4	D3	D2	D1	D0	0x378
Busy	Ack	Paper	Sel	Err				0x379
				Sel	Init	Auto	Strobe	0x37A

- 1. Write Data
- 2. Assert Strobe
- 3. Wait for Busy to clear
- 4. Wait for Acknowledge



A Parallel Port Driver

```
#define DATA 0x378
#define STATUS 0x379
#define CONTROL 0x37A
#define NBSY 0x80
#define NACK 0x40
#define OUT 0x20
#define SEL 0x10
#define NERR 0x08
#define STROBE 0x01
#define INVERT (NBSY | NACK
                               SEL
                                          NERR)
#define MASK
                (NBSY | NACK | OUT | SEL
                                          NERR)
#define NOT READY(x) ((inb(x)^INVERT)&MASK)
void write single character(char c) {
  while (NOT READY(STATUS));
  outb(DATA, c);
  outb(CONTROL, control | STROBE); /* Assert STROBE */
  outb(CONTROL, control ); /* Clear STROBE */
```

Hardware-Software Interfaces – p. 13/

Interrupts and Polling

Two ways to get data from a peripheral:

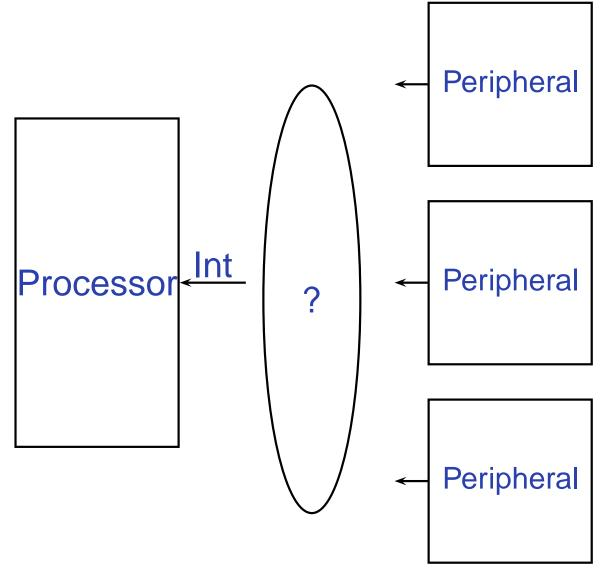
- Polling: "Are we there yet?"
- Interrupts: Ringing Telephone

Interrupts

Basic idea:

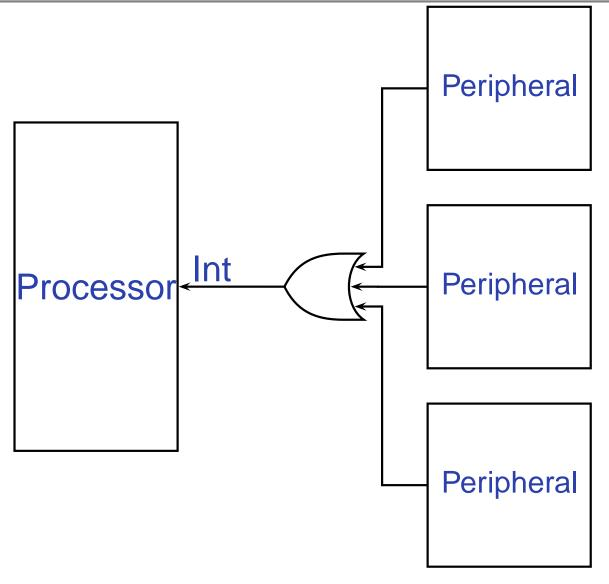
- 1. Peripheral asserts a processor's interrupt input
- 2. Processor temporarily transfers control to interrupt service routine
- 3. ISR gathers data from peripheral and acknowledges interrupt
- 4. ISR returns control to previously-executing program

Many Different Interrupts



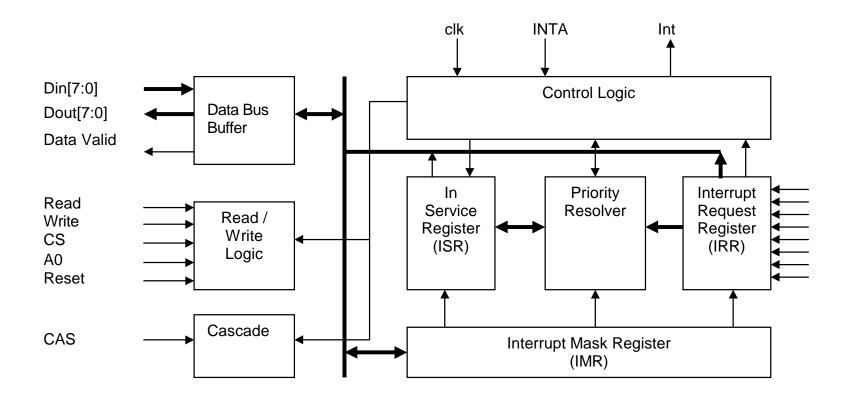
What's a processor to do?

Interrupt Polling



Processor receives interrupt ISR polls all potential interrupt sources

Intel 8259 PIC



Prioritizes incoming requests & notifies processor ISR reads 8-bit interrupt vector number of winner IBM PC/AT: two 8259s; became standard